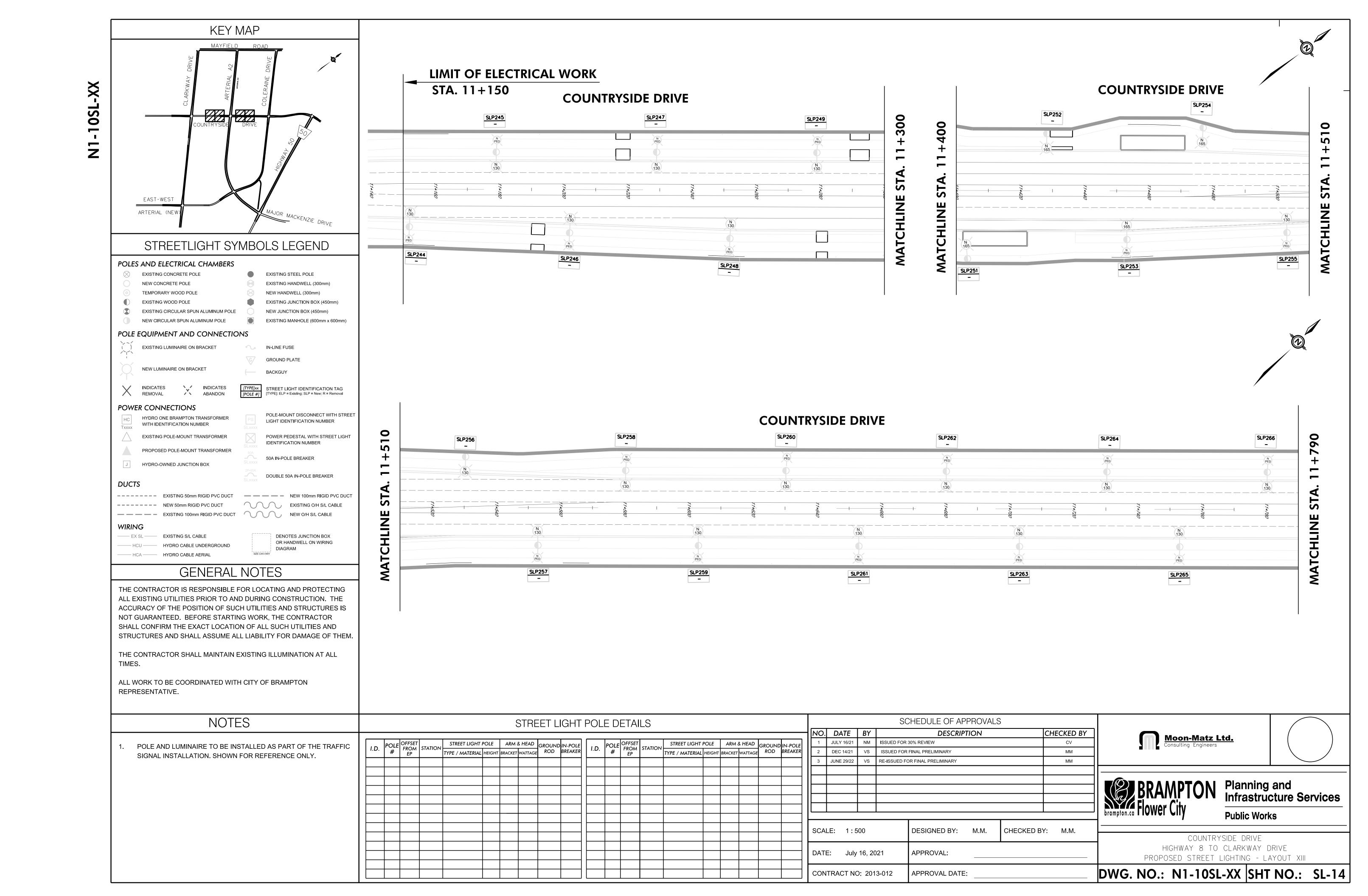
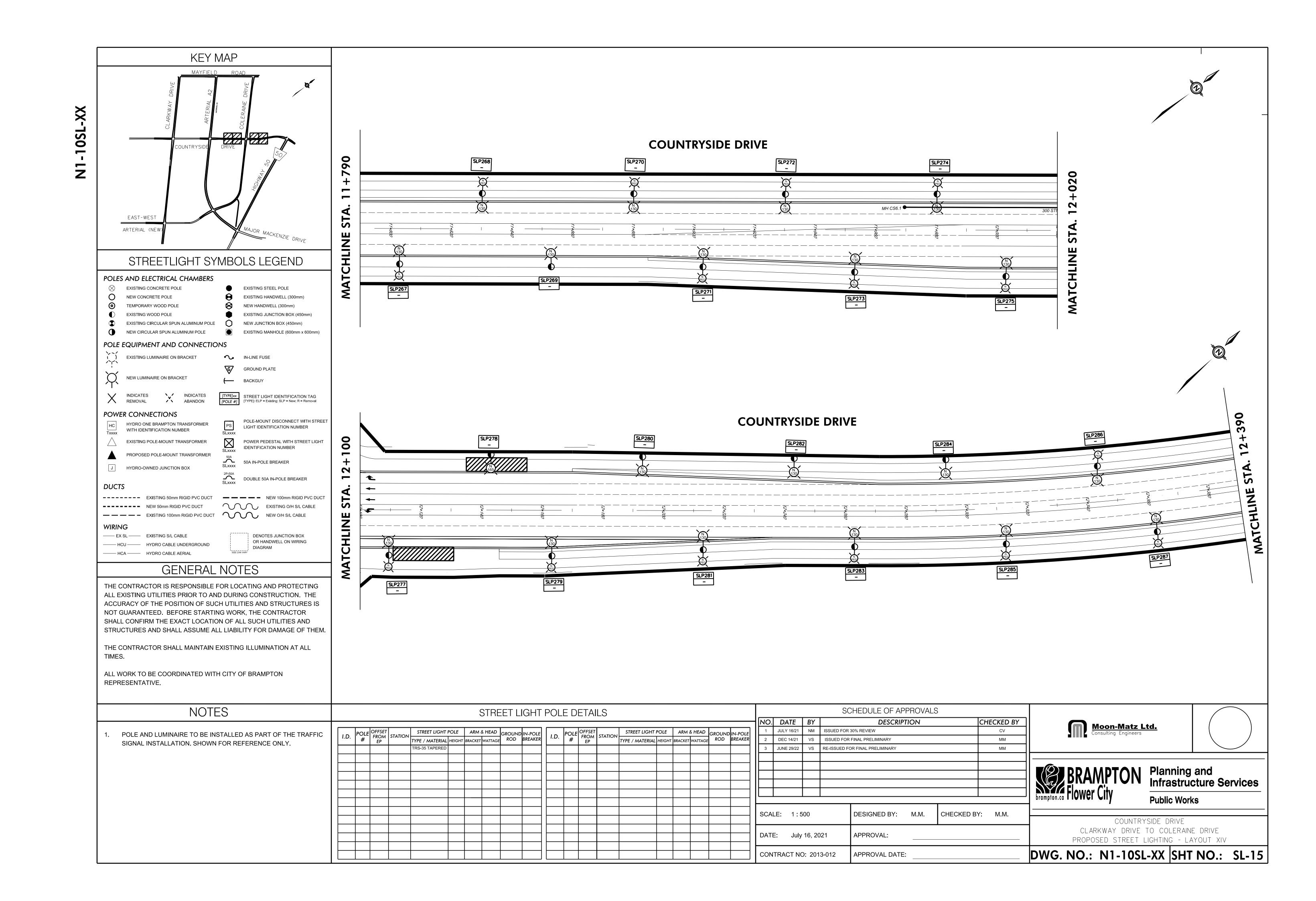
## **APPENDIX**

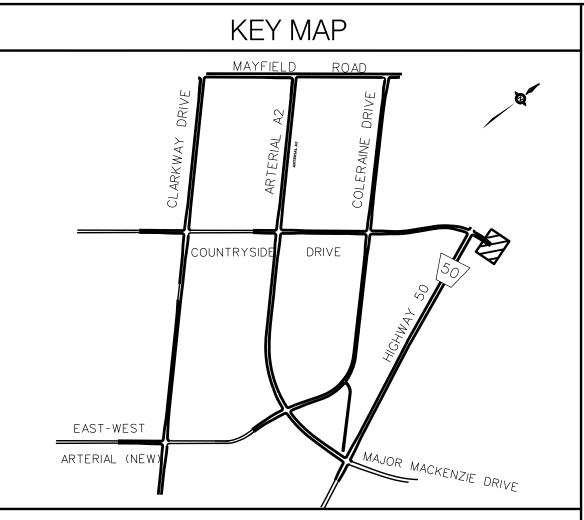
# R STREETLIGHTING DESIGN

### **APPENDIX**

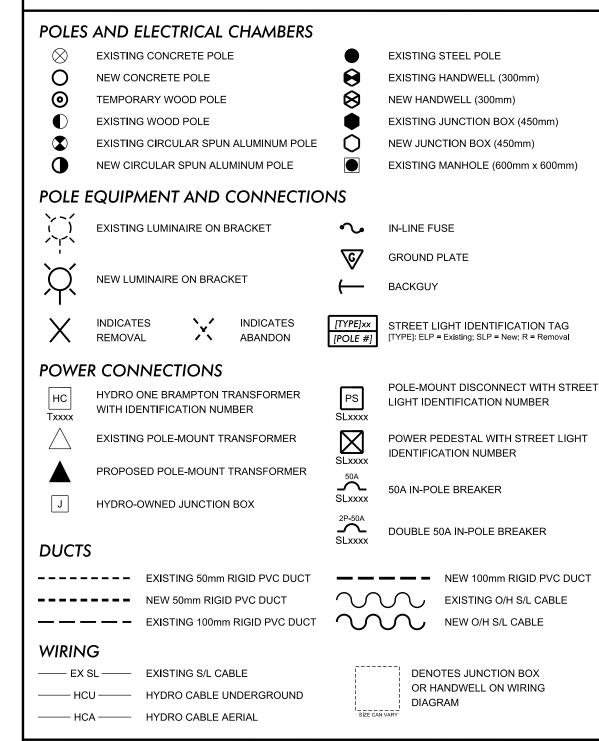
# **R-2**STREETLIGHTING DESIGN







## STREETLIGHT SYMBOLS LEGEND

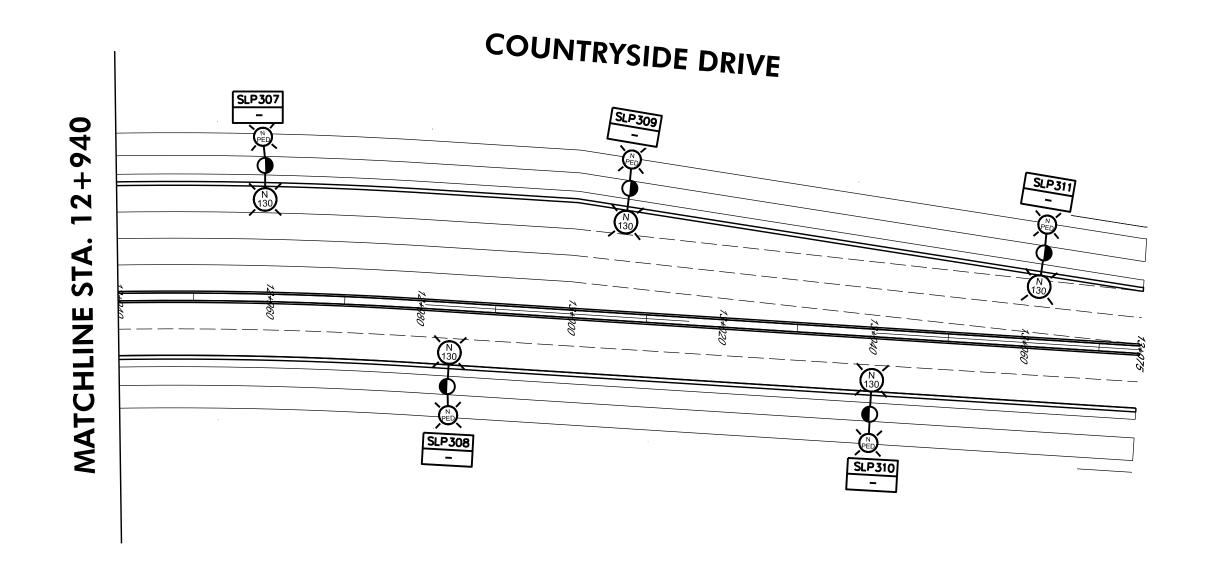


## GENERAL NOTES

THE CONTRACTOR IS RESPONSIBLE FOR LOCATING AND PROTECTING ALL EXISTING UTILITIES PRIOR TO AND DURING CONSTRUCTION. THE ACCURACY OF THE POSITION OF SUCH UTILITIES AND STRUCTURES IS NOT GUARANTEED. BEFORE STARTING WORK, THE CONTRACTOR SHALL CONFIRM THE EXACT LOCATION OF ALL SUCH UTILITIES AND STRUCTURES AND SHALL ASSUME ALL LIABILITY FOR DAMAGE OF THEM.

THE CONTRACTOR SHALL MAINTAIN EXISTING ILLUMINATION AT ALL TIMES.

ALL WORK TO BE COORDINATED WITH CITY OF BRAMPTON REPRESENTATIVE.



NOTES

1. POLE AND LUMINAIRE TO BE INSTALLED AS PART OF THE TRAFFIC SIGNAL INSTALLATION. SHOWN FOR REFERENCE ONLY.

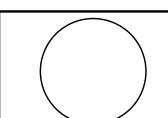
											ᄱ									
I.D.	POLE #	OFFSET FROM EP	STATION	STREET LIGHT	POLE	ARM	& HEAD	GROUND	GROUND IN-POLE ROD BREAKER	E.R. I.D.	POLE (	OFFSET FROM EP	STATION	STREET LIGHT POLE		ARM & HEAD		GROUND	IN-POLE	
1.0.				TYPE / MATERIAL	HEIGHT	BRACKET								TYPE / MATERIAL	HEIGHT	BRACKET	WATTAGE	ROD BREA	BREAKER	
				TRS-35 TAPERED																
																				ΙL
																				IL
																				IL
																				s
																				"
																				D
																				$\vdash$
																				l c
		<u> </u>	I	I.				<u> </u>						<u> </u>	<u> </u>					

STREET LIGHT POLE DETAILS

	SCHEDULE OF APPROVALS										
	NO.	DATE	BY	DESCRIPTION	CHECKED BY						
╗	1	JULY 16/21	NM	ISSUED FOR 30% REVIEW	CV						
R	2	DEC 14/21	VS	ISSUED FOR FINAL PRELIMINARY	ММ						
11	3	JUNE 29/22	VS	RE-ISSUED FOR FINAL PRELIMINARY	ММ						
11											
11											
11											
11											
7 I											

	SCALE:	1:500	DESIGNED BY:	M.M.	CHECKED BY:	M.M.	
	00/1221		526161125 511				
	DATE:	July 16, 2021	APPROVAL:				
CONTRACT NO: 2013-012			APPROVAL DATE:				ח







BRAMPTON Planning and Infrastructure Services **Public Works** 

COUNTRYSIDE DRIVE CLARKWAY DRIVE TO COLERAINE DRIVE PROPOSED STREET LIGHTING - LAYOUT XVI

DWG. NO.: N1-10SL-XX SHT NO.: SL-17

