

8850 McLaughlin Road, Unit 1 Brampton, ON L6Y 5T1

Homebuilder Electronic Submission of Permit Applications

(instructions last revised - June 10, 2024)

Applications may be submitted for the following:

- Certified Models and Townhouse Certified Models
- Repeat Sitings from a Certified Model (single and semi-detached dwellings, townhomes)
- Custom Homes (single and semi-detached dwellings, townhomes)
- Revisions to Certified Models
- · Revisions to Repeat Sitings
- Revisions to Custom Homes Resitings (previously issued permit where the model is being changed)

Please Note: For applications for live/work dwellings, please contact the Building Division at <u>building.inquiries@brampton.ca</u> before applying.

Step One: UNDERSTANDING THE BRAMPTON BUILDING PORTAL

Prior to submitting applications online, please email <u>building.inquiries@brampton.ca</u> if you need assistance to ensure the completeness of the application and to avoid delays in the review once you are ready to make the full submission.

Certified Model applications- On the Brampton Building Portal, the certified model application form is no longer required.

For Repeat Sitings, the Application for a Permit to Construct or Demolish form is no longer required and will now be filled out on the Brampton Building Portal as an online form. You will still need to attach Schedule 1 forms. For Repeat Sitings applications, please still attach the addendum form. Click Here to access to addendum form.

Step Two: HOW TO APPLY

You will need to register user accounts on the Brampton Building Portal if you have not already done so. You need to register at least two user accounts with 2 different emails.

- 1. Home Builder Account Can add Builder Members, pay fees, and book inspections.
- 2. Builder Member Account(s) Can make online submissions, pay fees, and book inspections.

	Applicant Type
1.	Home Builder Only
2.	Others (Homeowner/Contractor/Designer/Builder Member)
Т	* This input field is required.

IMPORTANT NOTE: If you already have permits with the City of Brampton, you can connect to your existing user account and view your existing permits online by clicking Forgot Password on the log in page:

https://bramptonbbp.brampton.ca/citizenportal/app/login For more information about user accounts, click here.





8850 McLaughlin Road, Unit 1 Brampton, ON L6Y 5T1

To apply online:

- 1. Go to https://bramptonbbp.brampton.ca/citizenportal/app/login to login and make applications online.
- 2. Complete the online form. Please see below for additional notes on making applications online.
- 3. Upload application forms and drawings under the appropriate 'Attachment Type' headings.

The table below indicates the attachment types required for each type of application.

				D DOCUMEI IOTES ON PAGE				Ē			
APPLICATION TYPE	BUILDING PERMIT APPLICATION	ARCHITECTURAL DRAWING SET	ROOF TRUSS PACKAGE	FLOOR TRUSS PACKAGE	HVAC CALC PACKAGE	PLUMBING DATA SHEET	SCHEDULE 1	SITE PLAN	ADDENDUM	BLOCK PLANS	PARTY FIREWAL DETAILS
CERTIFIED MODEL	✓	✓	\checkmark	\checkmark	✓	\checkmark			\checkmark		
TOWNHOUSE CERTIFIED MODEL	✓	✓	✓	✓	✓	✓			✓		√
CERTIFIED MODEL REVISION	✓	✓ IF APPLICABLE	✓ IF APPLICABLE	✓ IF APPLICABLE	✓ IF APPLICABLE	✓ IF APPLICABLE			√		
REPEAT SITINGS	✓						✓	✓	✓		
TOWNHOUSE REPEATS	FOR EVERY UNIT		WITH FIRST UNIT ONLY				FOR EVERY UNIT	WITH FIRST UNIT ONLY	WITH FIRST UNIT ONLY	WITH FIRST UNIT ONLY	WITH FIRST UNIT ONLY
REVISIONS TO REPEATS W/ NEW OPTIONS	✓	✓ IF APPLICABLE	✓ IF APPLICABLE	✓ IF APPLICABLE	✓ IF APPLICABLE	✓ IF APPLICABLE	✓	✓ IF APPLICABLE	√		
REVISIONS TO REPEATS W/ EXISTING OPTIONS	✓						✓		√		
LOT SPECIFIC REPEATS	✓	✓ IF APPLICABLE	✓ IF APPLICABLE	✓ IF APPLICABLE	✓ IF APPLICABLE	✓ IF APPLICABLE	✓ IF APPLICABLE	✓ IF APPLICABLE	√		
CUSTOM HOMES	✓	✓	✓	✓	✓	✓	✓	✓	✓		
REVISIONS TO CUSTOM HOMES	✓	✓ IF APPLICABLE	✓ IF APPLICABLE	✓ IF APPLICABLE	✓ IF APPLICABLE	✓ IF APPLICABLE	✓ IF APPLICABLE	✓ IF APPLICABLE	✓		
RESITINGS	✓						./	./	./		

General Submission Requirements:

- Documents are required to be submitted as an unprotected PDFs
- Maximum individual file size for upload is 250 MB
- Special characters in the file name, such as (&,. %*#@!"? /:'), will cause the file upload to fail
- Please upload your required attachments with the following naming convention:

"Attachment Type" _" Plan Lot"

i.e. Permit Application M 2053 Lot 12

For Repeat Siting Submissions use only the MPlan in the title

More Information about the Brampton Building and Business Portal:

Visit the member services page and look for the FAQ links under Related Links for information about user accounts, prereviews, plans review communication and booking inspections.

City of Brampton | Building | City of Brampton Building and Business Portal Member Services



8850 McLaughlin Road, Unit 1 Brampton, ON L6Y 5T1

What happens after I submit my application?

- 1. You will make payment of your permit deposit fee on the Brampton Building Portal.
- 2. Once payment has been received, your application will be reviewed for compliance with the Ontario Building Code and any other applicable laws.
- 3. During the review process you may be contacted by staff to provide further information. Completeness of the review will be communicated through the portal.
- 4. Once the review is completed, you will be contacted with your total of additional fees owing. You can pay the balance owing on the Brampton Building Portal.
- 5. When your permit fees are paid in full your permit(s) will be issued and displayed on the portal.

BUILDING PERMIT APPLICATIONS:

Certified Model Application:

- Please complete the available Certified Model application form on the Brampton Building Portal. Include the fee calculation of the elevation with the largest GFA.

Repeat Residential Homes:

- Please ensure all required fields on the online form on the Brampton Building Portal are completed.
- The description of work shall consist of the model name, elevation, and any options included with the dwelling.
- For revisions, please include the existing permit number and a detailed description of the revision(s) requested in the description field. <u>Builder Custom Homes:</u>
- For custom homes, the description of work should only read "Custom Home"
- For revisions, please include in the description of work the existing permit number and a detailed description of the revision(s) requested.

Note: Please ensure that the entered gross floor areas are accurate to the second decimal place on all applications. The highest GFA is used for the fee calculation.

ARCHITECTURAL DRAWING SET:

- Include all available options/elevations, floor plans and details.
- Ensure Architectural Control stamp is provided on all elevations.
- Identify building height dimension to mid-point between the peak and the eve of the main roof
- Ensure garage door size is labelled.

FLOOR TRUSS PACKAGE:

- Not applicable where conventional framing is used.
- Separate layouts for each elevation, option, and floor level.
- If designer BCIN is on the layouts then include engineered certified component sheets.
- If the floor layouts are sealed by an Engineer, please include the related components sheets the engineer certification on the individual component sheets is optional.
- If designer BCIN is on the layouts, a schedule one will be required when applying for affiliated repeats.

ROOF TRUSS PACKAGE: (CUSTOM HOMES AND CERTIFIED MODELS):

- Not applicable where conventional framing is used
- Separate layouts required for each elevation.
- If designer BCIN is on the layouts then a schedule one will be required when applying for affiliated repeats.
- If layouts are engineered then a schedule one is NOT required.
- If designer BCIN is on the layouts, a schedule one will be required when applying for affiliated repeats.

ROOF TRUSS PACKAGE: (TOWNHOUSE REPEATS):

- For townhouse submissions, roof truss packages are required at time of residential repeat submissions and are uploaded with the first unit of every block along with the block plans, siting and addendum form.

HVAC CALCULATION PACKAGE:

- HVAC Calculation attachments to include all HVAC information and details for each available option, when applicable.

PLUMBING DATA SHEET:

- Provide the 'Custom Home Water Pipe and Plumbing Data Sheet' form for all applicable elevations.





Building Division

8850 McLaughlin Road, Unit 1 Brampton, ON L6Y 5T1

SCHEDULE ONE:

- For each individual repeat application, a Schedule 1 form is required for each BCIN registered designer involved in the permit submission. This includes the designer for the site plan, HVAC calculations, floor truss design, roof truss design, and house design.
- -Please ensure all fields are filled in.
- -The affixed date should not pre-date the current building code amendments.

SITE PLAN:

- A legible site plan must include grading review certification, architectural control review, designer information, split block and plan labeling and boundary (if applicable), all setbacks, elevation datum points, lot numbers, street names, adjacent properties, and a legend for all abbreviations.
- -If the lot/block is subject to required air conditioning and/or window STC upgrades, the location of the A/C unit must be shown on the siting, and the siting must be certified by an acoustical engineer.

ADDENDUM FORM:

- On the Brampton Building Portal, you now have to submit one application at a time. It would help our team to know exactly what you plan to apply for in a short period of time. Fill out the addendum form listing the lot numbers you are applying for with the affiliated model type and options in order from lowest lot number to highest lot number. We realize the same addendum will be attached to each individual submission.

TOWNHOUSE BLOCK PLANS:

- The townhouse block plan, along with the roof truss package, site plan and addendum form, is required at time of residential repeat submissions and must be uploaded with the first unit of every block.

The block plan must include: All floor plans and elevations labelled with the model name, architectural control reviewed elevations, total building area calculation and designated firewall locations, and optional deck, balconies, lookout and walkout conditions, where applicable.

PARTY AND FIREWALL DETAILS:

- All details are required at time of residential repeat submissions and must be uploaded with the first unit of every block and must include:
- Connection details and specifications showing conformance of fire separations and insulation requirements for STC ratings.
- Assembly details for all intersecting wall conditions in plan view, including intersecting condition for back-to-back units.
- All firewall details certified by a professional engineer.
- Where separated by a firewall, clearly illustrate that any combustible projections on the exterior of one building conforms to the separation requirements to combustible projections and openings of the adjacent building, if applicable.

OTHER NOTES:

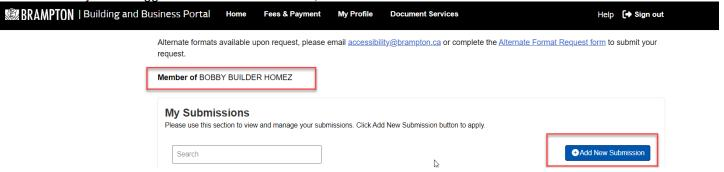
- For site plan projects please provide one full site plan with the necessary Architectural Control review stamp,, the site plan assigned Planners stamp and the Development Engineering stamp. If there is a separate grading sheet, then the Development Engineering stamp will be required on that sheet only.
- For revisions to add rear and/or side, corner upgrades, the elevations must have Architectural Control review.
 - 1. For revisions under "Project Value est. \$" on the application form, please enter 0 unless increased cost of work. For revisions under "Area of Work" on the application form, please enter 0 unless increased GFA.



8850 McLaughlin Road, Unit 1 Brampton, ON L6Y 5T1

Submit a Certified Model on the Brampton Building Portal

When you are logged in as a Builder Member, click the Add New Submission button.



2. Under the Application Type, select Certified Model (Builder Members Only).



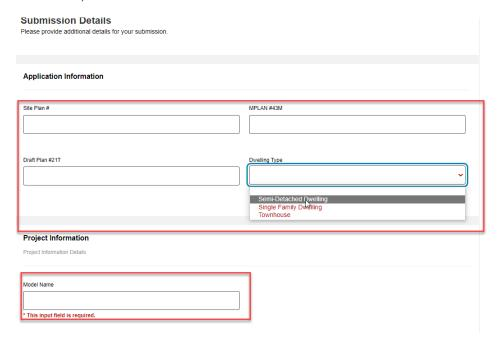
- 3. Enter a description in the Description field. The Description should consist of the model name and mplan elevation.
- 4. Click Continue.



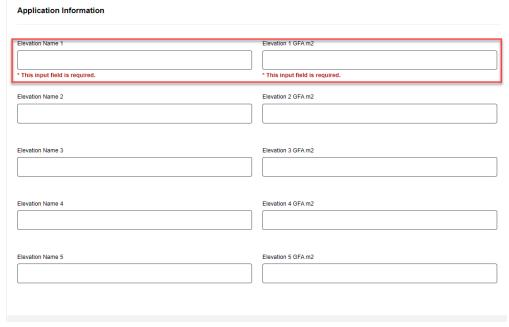


8850 McLaughlin Road, Unit 1 Brampton, ON L6Y 5T1

- Under the Application Information, enter the Site Plan#, MPlan # and or Draft Plan any that are known.
- Under the Dwelling Type select the type of dwelling Semi-Detached, Single or Townhouse.
- 7. Under the Model Name, include the model name.



8. Enter the Elevation Name and GFA in m2 for each of the elevations for this model. You can enter up to 5 elevations.

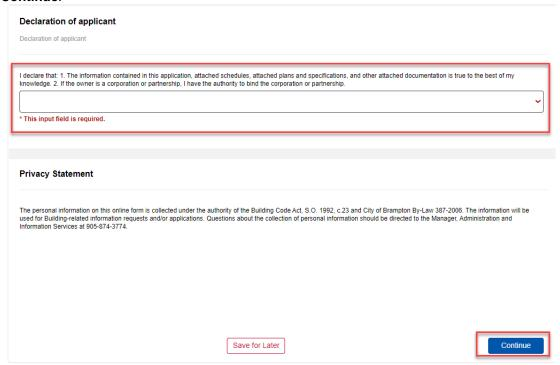




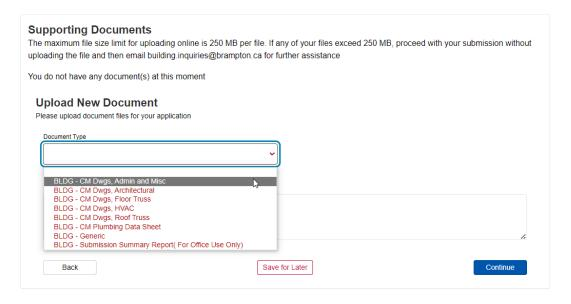
Building Division

8850 McLaughlin Road, Unit 1 Brampton, ON L6Y 5T1

- 9. Select Yes from the drop down menu to declare the accuracy of your submission.
- 10. Click Continue.



11. Select your supporting documentation from the document type drop down menu. For more information on what attachments to include, see the information that follows.





8850 McLaughlin Road, Unit 1 Brampton, ON L6Y 5T1

Certified Model Attachments to Include

Due to the Brampton Portal, you no longer have to submit the Certified Model Application Form. Important notes for Architectural Drawings:

- Include all available options/elevations, floor plans and details.
- Ensure Architectural Control stamp is provided on all elevations.
- Identify building height dimension to mid-point between the peak and the eve of the main roof
- Ensure garage door size is labelled.

Important notes for Floor Truss Drawings:

- Not applicable where conventional framing is used.
- Separate layouts for each elevation, option and floor level.
- If designer BCIN is on the layouts then include engineered certified component sheets.
- If the floor layouts are sealed by an Engineer, please include the related components sheets the engineer certification on the individual component sheets is optional.

Important notes for Roof Truss Drawings:

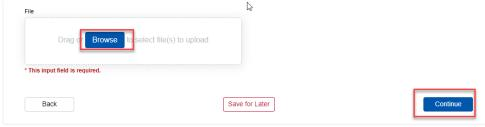
- Not applicable where conventional framing is used
- Separate layouts required for each elevation.
- If designer BCIN is on the layouts then a schedule one will be required when applying for affiliated repeats. If layouts are engineered then a schedule one is NOT required.
- Townhouse applications: the roof plan may be submitted with the repeat application.

Important notes for HVAC Drawings/Calculations:

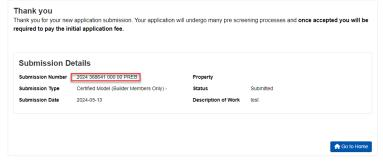
- HVAC Calculation attachments to include all HVAC information and details for each available option, when applicable.

Important notes for Plumbing Drawings:

- Provide the 'Custom Home Water Pipe and Plumbing Data Sheet' form for all applicable elevations.
 - 12. Click **Browse** to browse and attach the file on your computer.
 - 13. Click Continue.



14. You've now created a PRE submission that will be reviewed by the Building Division staff for completeness. The pre-submission number is indicated. You will only make payment once the submission has been approved by Building staff. Building may send you a rework or cancel and have you re-apply if necessary.



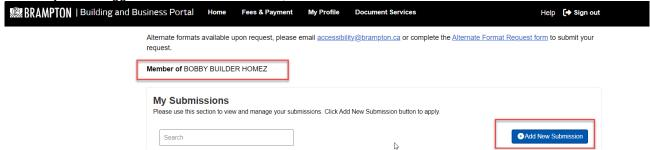
15. You can create additional Certified Model applications by repeating the steps above.



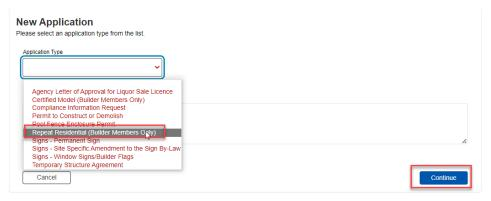
8850 McLaughlin Road, Unit 1 Brampton, ON L6Y 5T1

Submit a Repeat Residential on the Brampton Building Portal

When you are logged in as a Builder Member, click the Add New Submission button.



2. Under the Application Type, select Repeat Residential (Builder Members Only).



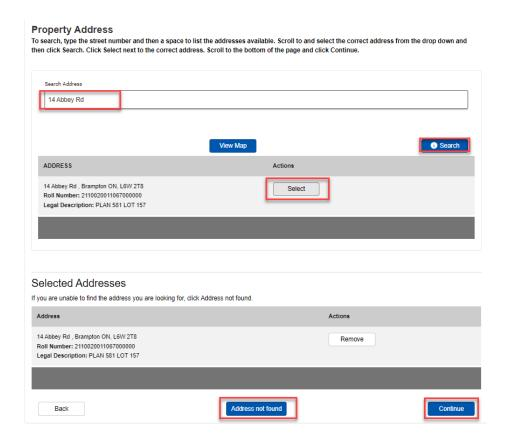
- 3. Enter a description in the Description field. The Description should consist of the model name, elevation, and any options included with the dwelling.
- 4. Click Continue.





8850 McLaughlin Road, Unit 1 Brampton, ON L6Y 5T1

- On the Property Address screen, type the street number and the address to list the addresses available. Scroll to and select the correct address from the drop down and then click Search. Click Select next to the correct address. Scroll to the bottom of the page and click Continue.
 - IMPORTANT NOTE: If you do not find the address, click the **Address not found** button. You will be able to enter the address you believe the property to be on the next screen.





Building Division

8850 McLaughlin Road, Unit 1 Brampton, ON L6Y 5T1

6. Fill in all the fields in the next screen:

Property Address – Will fill in automatically if you selected it on the previous screen. If you selected Address not found, fill in the property address here.

Associated Certified Model – Choose the model name here from your applied or sited Certified Models that you have with Brampton.

Plan Number - Indicate the MPlan #

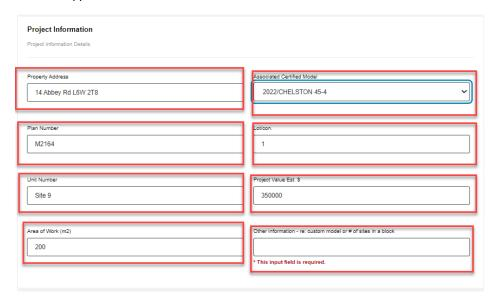
Lot - Indicate the lot #

Unit Number - Include the site # here if it is a townhouse block and write out the word "Site" as in Site # 1

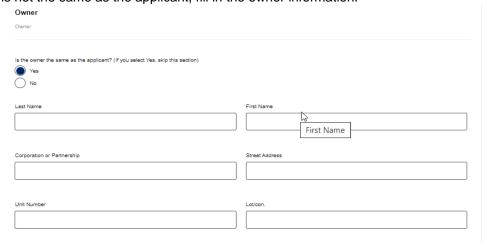
Project Value - Include the total project value

Area of Work - Include the area of work in m2

Other Information – Use this field to indicate information about a custom model or to write the number of sites in a townhouse block if applicable



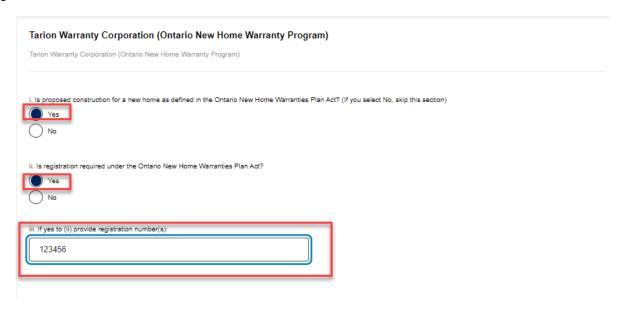
- 7. If the owner is the same as the applicant, select Yes.
- 8. If the owner is not the same as the applicant, fill in the owner information.



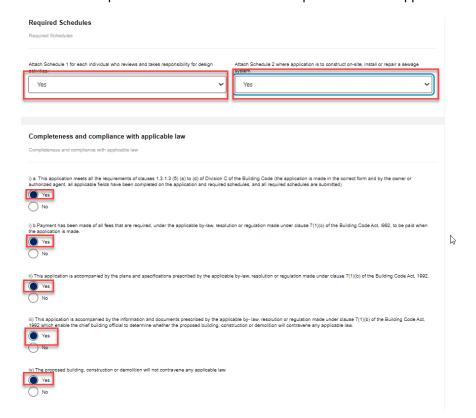


8850 McLaughlin Road, Unit 1 Brampton, ON L6Y 5T1

9. If the home is subject to the New Home Tarion Warranty program, enter yes to the question and provide the registration numbers.



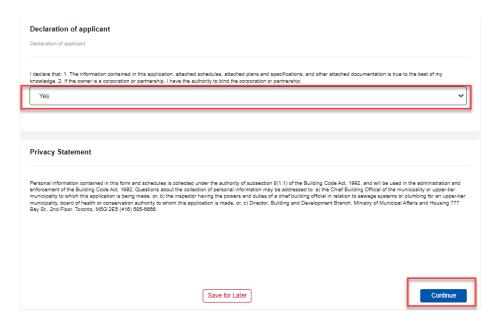
10. Indicate Yes or N/A to the Required Schedules and Yes to completeness to all Applicable law.



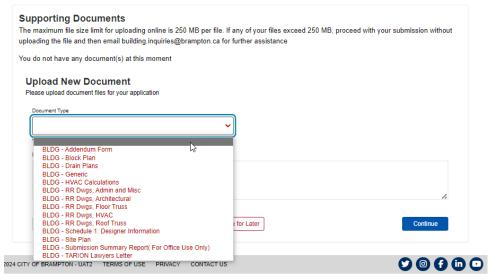


8850 McLaughlin Road, Unit 1 Brampton, ON L6Y 5T1

- 11. Declare that all information is accurate and true by selecting yes.
- 12. Click Continue.



16. Select the document type from the drop down. For more information on what attachments to include, see the information that follows.



Important notes for the Addendum Form:

- On the Brampton Building Portal, you now have to submit one application at a time. It would help our team to know exactly what you plan to apply for in a short period of time. Fill out the addendum form listing the lot numbers you are applying for with the affiliated model type and options in order from lowest lot number to highest lot number. The same addendum will be attached to each individual submission.



Building Division

8850 McLaughlin Road, Unit 1 Brampton, ON L6Y 5T1

Important notes for Solicitor's Confirmation/ Tarion Lawyer's Letter:

- Registered Plan Number(s) must be put on Solicitor's form.
- All lots and blocks applying for are listed.
- Ensure owner's name is on the solicitor's letter and is the same as the owner name on all applications. If an Owner is listed under Beneficial Owner, this is the owner name to be used on all applications.
- Split Block: All blocks and MPlans must be included on a solicitor's form.

Important notes for **Townhouse Roof Trusses**:

- Not applicable where conventional framing is used
- Separate layouts required for each block plan.
- If designer BCIN is on the layouts then a schedule one will be required. If layouts are engineered then a schedule one is NOT required.
- One set of the roof truss package is required to be submitted with the first lot, all other lots on the same block do not require a roof truss package.
- Ensure each lot and the applicable certified model elevation is shown on the roof layout.

Important notes for Townhouse Architectural Block Plan:

- Block plan
- Floor plans with the elevation and model name labelled for each level, architectural control reviewed elevations, total building area calculation, designated firewall locations, optional deck, balconies, lookout and walkout conditions

Important notes for Townhouses, Detached and Semi-detached Dwellings:

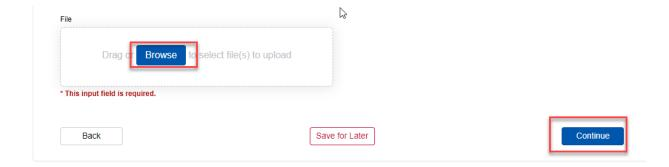
Schedule 1 forms for the HVAC

Architectural Drawings

Sitings

Roof and Floor layout Schedule 1's are required where the Certified Model has a BCIN stamp.

- -Provide the Siting with the Grading Engineer stamp, Architectural Control stamp, BCIN stamp and A/C Engineer stamp (where applicable).
 - 17. Click **Browse** to browse and attach the file on your computer.
 - 18. Click Continue.

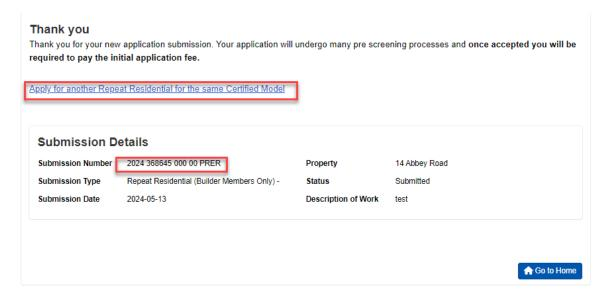




8850 McLaughlin Road, Unit 1 Brampton, ON L6Y 5T1

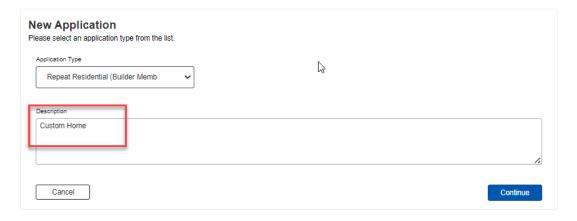
19. You've now created a PRE submission that will be reviewed by the Building Division staff for completeness. The pre-submission number is indicated. You will only make payment once the submission has been approved by Building staff. Building may send you a rework or cancel and have you re-apply if necessary.

You can click the link – Apply for another Repeat Residential for the same Certified Model, to repeat all the steps again and have much of the same information already filled in for the next Repeat Residential submission.



Submit a Builder Custom Home on the Brampton Building Portal

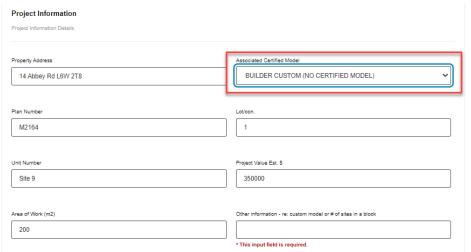
 Repeat the steps to apply for a Repeat Residential, but in the Description of Work, indicate it is a Builder Custom home. And in the Associated Certified Model field, select BUILDER CUSTOM (NO CERTIFIED MODEL).





Building Division 8850 McLaughlin Road, Unit 1

Brampton, ON L6Y 5T1



For information about the attachments for Custom Home, see this list:

Important notes for Architectural Drawings:

- Include all floor plans and details.
- Ensure Architectural Control stamp is provided on all elevations.
- Identify building height dimension to mid-point between the peak and the eve of the main roof
- Ensure garage door size is labelled.

Important notes for the Application Package:

- Schedule 1's (where applicable) and Applicable Law Checklist forms.

Important notes for Floor Truss Drawings:

- Not applicable where conventional framing is used.
- Provide the floor truss layouts for each floor plan.
- If designer BCIN is on the layouts then include engineered certified component sheets.
- If the floor layouts are sealed by an Engineer, please include the related components sheets the engineer certification on the individual component sheets is optional.

Important notes for Roof Truss Drawings:

- Not applicable where conventional framing is used
- Provide the floor truss layouts for each floor plan.
- If designer BCIN is on the layouts then a schedule one will be required when applying for affiliated repeats. If layouts are engineered then a schedule one is NOT required.
- Townhouse applications: the roof plan may be submitted with the repeat application.

Important notes for HVAC Drawings/Calculations:

- HVAC Calculation attachments to include all HVAC information and details for each available option, when applicable.

Important notes for Plumbing Drawings:

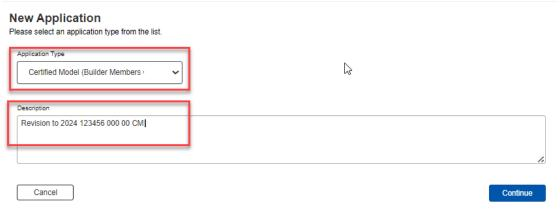
- Provide the 'Custom Home Water Pipe and Plumbing Data Sheet' form for all applicable elevations.



8850 McLaughlin Road, Unit 1 Brampton, ON L6Y 5T1

Submit a Revision to a Certified Model on the Brampton Building Portal

 Repeat the steps to apply for a Certified Model, but in the Description of Work, indicate it is a Revision to a previous application.



Submit a Revision to a Repeat Residential on the Brampton Building Portal

 Repeat the steps to apply for a Repeat Residential, but in the Description of Work, indicate it is a Revision to a previous application.





8850 McLaughlin Road, Unit 1 Brampton, ON L6Y 5T1

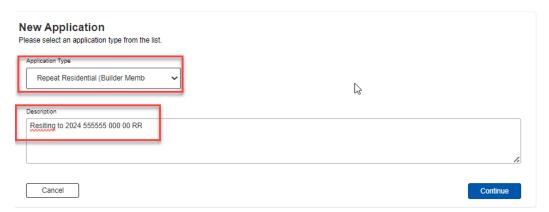
Submit a Revision to a Custom Home on the Brampton Building Portal

1. Repeat the steps to apply for a Repeat Residential, but in the Description of Work, indicate it is a Revision to a previous Custom Home application.



Submit a Resiting to a Repeat Residential on the Brampton Building Portal

1. Repeat the steps to apply for a Repeat Residential, but in the Description of Work, indicate it is a Resiting to a previous Repeat Residential application.



What happens after I submit my application?

- 1. You will make payment of your permit deposit fee on the Brampton Building Portal.
- 2. Once payment has been received, your application will be reviewed for compliance with the Ontario Building Code and any other applicable laws.
- 3. During the review process staff may contact you to provide further information. Completeness of the review will be communicated through the portal.
- 4. Once the review is completed, you will be contacted with your total of additional fees owing. You can pay the balance owing on the Brampton Building Portal.
- 5. When your permit fees are paid in full your permit(s) will be issued and displayed on the portal.

Note: For information regarding the amount of DC fees owning, you can email our Finance Division at admin.development@brampton.ca. The Building Division will take payment of DC fees for Repeat Residential applications in person at our counter at 8850 McLaughlin Road, Unit 1. DCs cannot be paid on the portal.

For assistance, email building.inquiries@brampton.ca