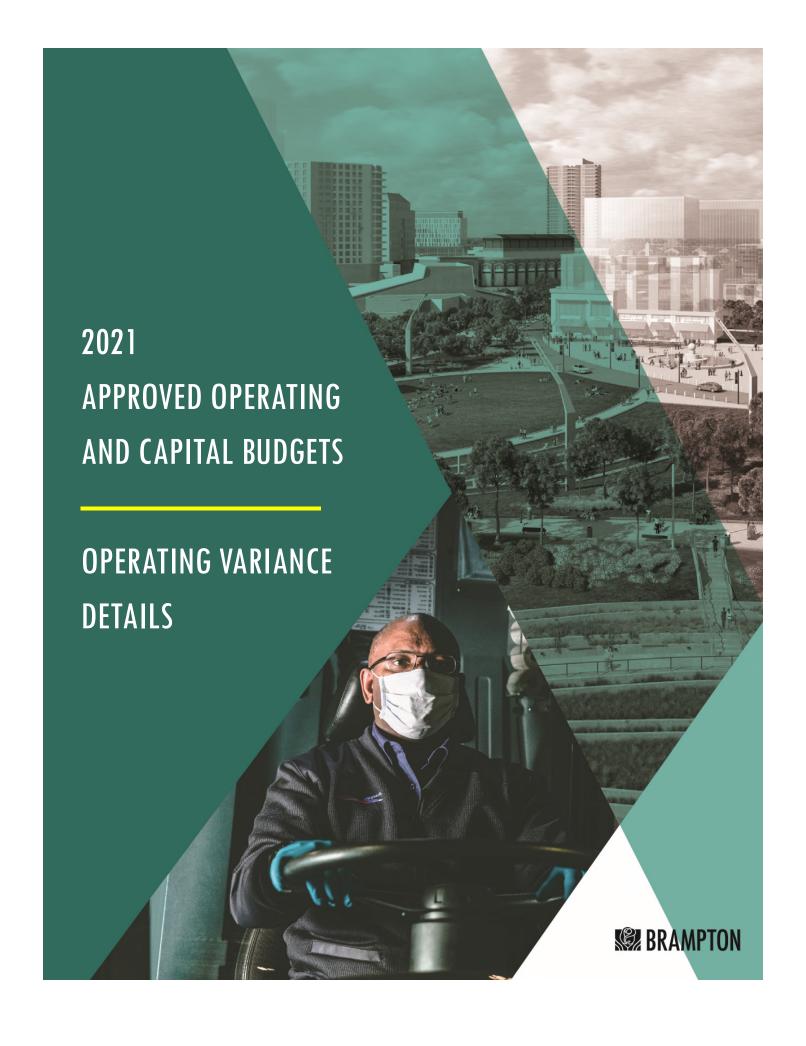


To request information in alternate formats, email accessibility@brampton.ca or fill out the <u>online form</u>.

Illustrations and Renderings are Artist's concept. E.&O.E.

Please note: some photo(s) were taken prior to onset of COVID-19 and introduction of physical distancing and mandatory face covering regulations.





Brampton Library	VARIANCE - 3
Community Services	VARIANCE - 4
Corporate Support Services	VARIANCE - 5
Fire & Emergency Services	VARIANCE - 6
General Government	VARIANCE - 7
Legislative Services	VARIANCE - 9
Mayor & Members of Council	VARIANCE - 10
Office of the Chief Administrative Officer	VARIANCE - 11
Planning, Building & Economic Development	VARIANCE - 12
Public Works & Engineering	VARIANCE - 14
Transit	VARIANCE - 16



Brampton Public Library

2021 Budget Variance (\$000s)

2021 BUDGET BASE OPERATING ADJUSTMENTS & GROWTH > Compensation adjustments to reflect actual costs and forecasted actuals 551 > Operating expenditure adjustments to reflect actuals and forecasted actuals 37 **TOTAL BASE OPERATING ADJUSTMENTS & GROWTH** 588 **NEW OR ENHANCED SERVICES** > Strategic Plan Development Expenditures 50 General Rate Stabilization (GRS) Funding (50)**TOTAL NEW OR ENHANCED SERVICES** TOTAL, NET EXPENDITURE CHANGE 588



Community Services

2021 Budget Variance (\$000s)

2021 BUDGET

BASE OPERATING ADJUSTMENTS & GROWTH > Compensation adjustments to reflect actual costs and forecasted actuals > Operating expenditure adjustments to reflect actuals and forecasted actuals 1,430 > Transfer Preventative Maintenance to Capital Budget (1,167) > Revenue adjustments to reflect actuals and forecasted actuals > Parks Keeper IV - Growth (1 F/T) > Recreation Business Systems Analyst (1 F/T) TOTAL BASE OPERATING ADJUSTMENTS & GROWTH 200

TOTAL, NET EXPENDITURE CHANGE

200



Corporate Support Services

2021 Budget Variance (\$000s)

2021 BUDGET

BASE OPERATING ADJUSTMENTS & GROWTH > Compensation adjustments to reflect actual costs and forecasted actuals 966 > Elimination of 2 Vacant Positions - Efficiencies (329)> Operating expenditure adjustments to reflect actuals and forecasted actuals 968 > Increased Newsletter Frequency 210 > Transfer Preventative Maintenance to Capital Budget (853)> Revenue adjustments to reflect actuals and forecasted actuals > Coordinator, Digital and Print Content (1 F/T) 93 > GIS Analyst (1 F/T) Expenditures 107 Stormwater Levy (107)> Human Rights Specialist (1 F/T) 147 **TOTAL BASE OPERATING ADJUSTMENTS & GROWTH** 1,202 TOTAL, NET EXPENDITURE CHANGE 1,202



Fire & Emergency Services

2021 Budget Variance (\$000s)

2021 BUDGET

BASE OPERATING ADJUSTMENTS & GROWTH > Compensation adjustments to reflect actual costs and forecasted actuals 1,894 123 > Operating expenditure adjustments to reflect actuals and forecasted actuals > Revenue adjustments to reflect actuals and forecasted actuals (15)> User Fee Increase (20)> Deputy Fire Chief (1 F/T) 204 > Manager, Community Safety (1 F/T) 165 **TOTAL BASE OPERATING ADJUSTMENTS & GROWTH** 2,350 2,350



General Government

2021 Budget Variance (\$000s)

2021 BUDGET

BASE OPERATING ADJUSTMENTS & GROWTH	
> Compensation Provisions	2,067
> Operating expenditure adjustments to reflect actuals and forecasted actuals	272
> Decreased Insurance Premiums	(360)
> Downtown Brampton BIA	
Tax Write Off Relief	22
Rent Relief	7
> Forego CIF and GRS Internal Loan Repayments (Net Impact \$2.8 M)	
Interest Income Loss	1,448
Internal Loan Repayment Reduction	(4,292)
> Municipal Elections	
Labour Expenditures	300
Other Expenditures	124
Municipal Elections Reserve Fund Contribution	(424)
> Revenue adjustments to reflect actuals and forecasted actuals	59
> Bank and Investment Income Interest	
Investment Interest	468
Bank Interest	378
Reduction in Legacy Fund Investment Income Interest	36
> Contribution for Non-Operating Liabilities	(1,000)
> Contribution to Development Charge Incentive Program	(1,148)
TOTAL BASE OPERATING ADJUSTMENTS & GROWTH	(2,046)
FINANCING	
> Debt Repayment	
Transit Storage & Maintenance Facility	1,071
Centre for Innovation	(1,852)
TOTAL FINANCING	(781)



SPECIAL PURPOSE LEVIES	
> Infrastructure Levy Contribution (0.7%)	3,232
> Transit Levy Contribution (0.3%)	1,616
TOTAL SPECIAL PURPOSE LEVIES	4,848
REVENUE SOURCES	
> Assessment Growth (1.2%)	(5,709)
> Proposed Infrastructure Levy (0.7%)	(3,232)
> Proposed Transit Levy Increase (0.3%)	(1,616)
> Proposed Tax Levy Decrease - Base Operating Adjustments & Growth (1.1%)	5,280
> Proposed Tax Levy Increase - New or Enhanced Services (0.03%)	(128)
> Proposed Tax Levy Decrease - Financing (0.2%)	781
> Proposed Tax Levy Increase - Provincial Impacts (0.2%)	(1,085)
TOTAL REVENUE SOURCES	(5,709)
TOTAL NET EXPENDITURE CHANGE	(3 688)



(253)

Legislative Services

2021 Budget Variance (\$000s)

TOTAL, NET EXPENDITURE CHANGE

2021 BUDGET

BASE OPERATING ADJUSTMENTS & GROWTH > Compensation adjustments to reflect actual costs and forecasted actuals 807 15 > Operating expenditure adjustments to reflect actuals and forecasted actuals > Automated Speed Enforcement Charge (1,000)> Revenue adjustments to reflect actuals and forecasted actuals (370)> Application Coordinator (1 F/T) 116 > Civil Officiant (1 F/T) 77 Expenditures Revenues (135)> Elections Coordinator (1 F/T) 114 > Enforcement Officers (4 F/T - \$122K Impact) Expenditures 407 Revenue (285)**TOTAL BASE OPERATING ADJUSTMENTS & GROWTH** (253)



Mayor & Members Of Council

2021 Budget Variance (\$000s)

2021 Budget Variance (#0003)	
2021 BUDGET	
BASE OPERATING ADJUSTMENTS & GROWTH	
> Compensation adjustments to reflect actual costs and forecasted actuals	65
> Community Outreach	150
TOTAL BASE OPERATING ADJUSTMENTS & GROWTH	215
TOTAL, NET EXPENDITURE CHANGE	215



Office of the CAO

2021 Budget Variance (\$000s)

2021 BUDGET

BASE OPERATING ADJUSTMENTS & GROWTH	
> Compensation adjustments to reflect actual costs and forecasted actuals	(355)
> Operating expenditure adjustments to reflect actuals and forecasted actuals	(208)
> Revenue adjustments to reflect actuals and forecasted actuals	127
> Advisor, Equity Office (1 F/T)	113
> Coordinator, CECC (2 F/T)	226
> Manager, CECC (1 F/T)	165
> Manager, Equity Office (1 F/T)	165
TOTAL BASE OPERATING ADJUSTMENTS & GROWTH	233
TOTAL NET EVDENDITUDE CHANGE	222



Planning, Building & Economic Development

2021 Budget Variance (\$000s)

2021 BUDGET

BASE OPERATING ADJUSTMENTS & GROWTH	
> Compensation adjustments to reflect actual costs and forecasted actuals	(27)
> Operating expenditure adjustments to reflect actuals and forecasted actuals	34
> Building Division Operating Adjustments	
Building Department Operations	756
Contribution From Reserve 93	(1,250)
> Ryerson Innovation Hub	
Consulting Expenses	475
General Rate Stabilization (GRS) Funding	(475)
> Revenue adjustments to reflect actuals and forecasted actuals	550
> Clerk, Addressing & Records (1 F/T - Net \$21K Reduction)	
Expenditures	83
Contribution from Reserve 93	(104)
> Clerk, Admin & Information Services (1 F/T - Net \$20K Reduction)	
Expenditures	81
Contribution From Reserve 93	(102)
> Coordinator, Investment Attraction (1 F/T)	113
> Inspector, Building (2 F/T - Net \$60K Reduction)	
Expenditures	239
Contribution From Reserve 93	(299)
> Planner I (1 F/T Contract - Net \$0 Impact)	
Expenditures	106
Capital Recoveries	(106)
> Plans Examiner, Building (5 F/T - Net \$144K Reduction)	
Expenditures	573
Contribution From Reserve 93	(717)
> Principal Planner (1 F/T - Net \$0 Impact)	
Expenditures	147



Labour Savings	(147)
 Senior Community Planner, Growth Management (1 F/T Contract - Net \$0 Impact) 	
Expenditures	124
Capital Recoveries	(124)
> Sr Plans Examiner, Building (1 F/T - Net \$32K Reduction)	
Expenditures	129
Contribution to Reserve 93	(161)
> Sr Plans Examiner, Mechanical (2 F/T - Net \$65K Reduction)	
Expenditures	258
Contribution from Reserve 93	(323)
> Transportation Planner (1 F/T Contract - Net \$0 Impact)	
Expenditures	102
Capital Recoveries	(102)
> Urban Designer (1 F/T Contract - Net \$0 Impact)	
Expenditures	126
Capital Recoveries	(126)
TOTAL BASE OPERATING ADJUSTMENTS & GROWTH	(166)
TOTAL, NET EXPENDITURE CHANGE	(166)



Public Works & Engineering

2021 Budget Variance (\$000s)

2021 BUDGET

BASE OPERATING ADJUSTMENTS & GROWTH	
> Compensation adjustments to reflect actual costs and forecasted actuals	427
> Operating expenditure adjustments to reflect actuals and forecasted actuals	544
> Elimination of 1 Vacant Position - Efficiencies	(165)
> Security Guards (5 F/T - Net \$159K Impact)	
Expenditures	477
Security Contract Savings	(318)
> Stormwater	
Expenditures	1,053
Storm Water Levy	(1,053)
> Traffic Signal Maintenance	
Contract Increase	781
Region of Peel Recovery	(479)
> Transfer Preventative Maintenance to Capital Budget	(6,010)
> Revenue adjustments to reflect actuals and forecasted actuals	329
> Permit Processing Fee	(72)
> Road Occupancy and Access Permit Fee Revenue	(246)
> Subdivision Admin Fee	300
> Legislative Changes	100
> Assistant, Facilities AMCP Project (1 F/T - Conversion Net \$10K Impact)	
Expenditures	68
Savings (Contract)	(58)
> Streetlight Hydro - LED Conversion Savings	(402)
> Automated Speed Enforcement	1,010
> Crossing Guards (5 P/T)	53
> Security System Upgrade	113
> Sr Operations Technician (1 F/T - Net \$0 Impact)	
Expenditures	128



Capital Recoveries > Supervisor, State of Good Repair Contracts (1 F/T - Net \$0 Impact)	(128)
Expenditures	127
Capital Recoveries	(127)
> Traffic Operations Coordinator (1 F/T)	114
> Winter Control	960
TOTAL BASE OPERATING ADJUSTMENTS & GROWTH	(2,473)

TOTAL, NET EXPENDITURE CHANGE

(2,473)



Transit

2021 Budget Variance (\$000s)

2021 BUDGET	
BASE OPERATING ADJUSTMENTS & GROWTH	
> Compensation adjustments to reflect actual costs and forecasted actuals	3,145
> Operating expenditure adjustments to reflect actuals and forecasted actuals	(1,214)
> Electric Bus Training Program	260
> Transfer Preventative Maintenance to Capital Budget	(763)
> Transit Operators (15 F/T) - Service Review Recommendation	(195)
> Revenue adjustments to reflect actuals and forecasted actuals	(653)
TOTAL BASE OPERATING ADJUSTMENTS & GROWTH	579
NEW OR ENHANCED SERVICES	
> Electronic Technician (E-bus) (1 F/T)	128
TOTAL NEW OR ENHANCED SERVICES	128
PROVINCIAL IMPACTS	
> Provincial Gas Tax	
> Presto Agreement	1,085
TOTAL PROVINCIAL IMPACTS	1,085
TOTAL, NET EXPENDITURE CHANGE	1,792



2021 Staff Requests



Service Area	Position Title	Number of Positions
Animal Services	Application Coordinator	1
		1
Building	Clerk, Addressing & Records	1
	Clerk, Admin & Information Services	1
	Inspector, Building	2
	Plans Examiner	5
	Sr Plans Examiner, Building	1
	Sr Plans Examiner, Mechanical	2
		12
Capital Works	Sr Operations Technician	1
	Supervisor, State of Good Repair Contracts	1
		2
City Clerk	Civil Officiant	1
	Elections Coordinator	1
		2
Corporate Projects, Policy & Liaison	Advisor, Equity Office	1
	Manager, Equity Office	1
		2
Economic Development	Coordinator, Investment Attraction	1
		1
Enforcement & By-law Services	Enforcement Officer	4
		4
Facilities Operations & Maintenance	Assistant, Facilities AMCP Projects	1
	Security Guard	5
		6

Includes F/T and Conversions to F/T only

Includes changes from the proposed budget related to budget approvals and realignments

Additional staffing required to maintain existing service levels and manage growth unless otherwise indicated. See Operating Variance Details for additional information.

2021 Staff Requests



Service Area	Position Title	Number of Positions
Fire & Emergency Services	Deputy Fire Chief	1
	Manager, Community Safety	1
		2
Human Resources	Human Rights Specialist	1
		1
Organizational Performance & Strategy	Coordinator, CECC	2
	Manager, CECC	1
		3
Information Technology	GIS Analyst	1
		1
Parks	Parks Keeper IV - Growth	1
		1
Policy Planning	Principal Planner	1
		1
Recreation	Business Systems Analyst	1
		1
Roads Maintenance, Operations & Fleet	Traffic Operations Coordinator	1
		1
Strategic Communications, Culture & Events	Coordinator, Digital and Print Content	1
		1
Transit	Electronic Technician	1
	Operators	15
		16
TOTAL		58

Includes F/T and Conversions to F/T only

Includes changes from the proposed budget related to budget approvals and realignments

Additional staffing required to maintain existing service levels and manage growth unless otherwise indicated. See Operating Variance Details for additional information.



Capital Forecast & Funding Summary



3 Year Capital Forecast	CAP SUMM - 3
2021 Funding Source Summary	CAP SUMM - 10
2022 Funding Source Summary	CAP SUMM - 17
2023 Funding Source Summary	CAP SUMM - 23



	2021	2022	2023	Total
Brampton Public Library		-		
Library				
Automation Software & Hardware Upgrades	100	100	100	\$300
Book Lockers Pilot	100			\$100
Collection Development	700	1,518	4,548	\$6,766
Furniture Refresh	100	100	100	\$300
Gore Meadows Makerspace & Space Optimization	573			\$573
Library - Total	\$1,573	\$1,718	\$4,748	\$8,039
Brampton Public Library - Total	\$1,573	\$1,718	\$4,748	\$8,039
Community Services				
CAA Centre				
CAA Centre	2,115	1,980	510	\$4,605
CAA Centre - Total	\$2,115	\$1,980	\$510	\$4,605
Parks Maintenance & Forestry				
Parks-New Development				
Community Living – Ward 01	1,000			\$1,000
Community Living – Ward 02	1,000			\$1,000
Community Living – Ward 03	1,000			\$1,000
Community Living – Ward 04	1,000			\$1,000
Community Living – Ward 05	1,000			\$1,000
Community Living – Ward 06	1,000			\$1,000
Community Living – Ward 07	1,000			\$1,000
Community Living – Ward 08	1,000			\$1,000
Community Living – Ward 09	1,000			\$1,000
Community Living – Ward 10	1,000			\$1,000
Gore Meadows Fieldhouse & Ancillary Buildings	5,950			\$5,950
Parks-New Development - Total	\$15,950			\$15,950
Parks-Outdoor Assets				
Emerald Ash Borer	1,703	3,703	3,703	\$9,109
Engineering and Parkland Studies	350	350	350	\$1,050
Minor Capital	50	50	75	\$175
Neighbourhood Parks	75	75	75	\$225
New Capital Development	19,479	16,295	13,700	\$49,474
Parkland Over-Dedication	2,500			\$2,500
Parks - Preventative Maintenance	1,167	1,167	1,187	\$3,521
Planning & Infrastructure – Outdoor Asset Replacement		825	745	\$1,570
Playground Repair & Replacement	1,840	1,780	1,780	\$5,400
Recreation Trail Repair & Replacement	1,300	1,250	750	\$3,300
Sportsfield Repair & Replacement	850	850	850	\$2,550



	2021	2022	2023	Total
Valleyland Development	775	775	775	\$2,325
Wayfinding & Signage Program (Outdoors)	100		100	\$200
Parks-Outdoor Assets - Total	\$30,189	\$27,120	\$24,090	\$81,399
Parks Maintenance & Forestry - Total	\$46,139	\$27,120	\$24,090	\$97,349
Performing Arts				
Performing Arts Initiatives	350	300	300	\$950
Performing Arts - Total	\$350	\$300	\$300	\$950
Realty Services				
Land Acquisition & Preliminary Due Diligence	4,280			\$4,280
Realty Services - Total	\$4,280			\$4,280
Recreation				
Accessible Baseball Diamond	75			\$75
Recreation - Miscellaneous Initiatives	1,495	950	1,520	\$3,965
Recreation - Total	\$1,570	\$950	\$1,520	\$4,040
Community Services - Total	\$54,454	\$30,350	\$26,420	\$111,224
Corporate Support Services				
Corporate Support Services				
Corporate Support Services - Preventative Maintenance	853	853	853	\$2,559
Corporate Support Services - Total	\$853	\$853	\$853	\$2,559
Digital Innovation & IT				
Business Systems & Corporate Technology Program				
Corporate Technology Program	7,248	3,006	1,386	\$11,640
Business Systems & Corporate Technology Program - Total	\$7,248	\$3,006	\$1,386	\$11,640
Core Infrastructure Program				
Core Technologies Program	4,469	5,400	5,650	\$15,519
Core Infrastructure Program - Total	\$4,469	\$5,400	\$5,650	\$15,519
Digital Innovation & IT - Total	\$11,717	\$8,406	\$7,036	\$27,159
Finance				
Corporate Asset Management	500	500	500	\$1,500
Minor Capital - Corporate Wide	219	219	219	\$657
Finance - Total	\$719	\$719	\$719	\$2,157
Strategic Communications, Culture & Events				
Events, Tourism & Culture				
Nurturing Neighbourhoods Program	120			\$120
Events, Tourism & Culture - Total	\$120			\$120
Strategic Communications, Culture & Events - Total	\$120			\$120
Corporate Support Services - Total	\$13,409	\$9,978	\$8,608	\$31,995
	φ13, 4 09	Ψ9,910	\$0,000	φ51,995

Fire & Emergency Services

Fire & Emergency Services



	2021	2022	2023	Total
Community Safety Program Enhancement	100			\$100
Dispatch Upgrade & Equipment		200	200	\$400
Emergency Measures Initiatives		100		\$100
Fire Fighting Equipment	400	280	390	\$1,070
Fire Miscellaneous Initiatives	395	300	300	\$995
Growth Vehicles	50			\$50
Vehicle Replacement	1,490	2,950	2,585	\$7,025
Fire & Emergency Services - Total	\$2,435	\$3,830	\$3,475	\$9,740
Fire & Emergency Services - Total	\$2,435	\$3,830	\$3,475	\$9,740
Legislative Services				
Animal Services				
Animal Services - Miscellaneous Initiatives	35			\$35
Animal Services - Total	\$35			\$35
Enforcement & By-law Services				
Minor Capital – Enforcement	40	40	40	\$120
Enforcement & By-law Services - Total	\$40	\$40	\$40	\$120
Legislative Services - Total	\$75	\$40	\$40	\$155
Mayor & Members Of Council				
Members of Council				
Technology Acquisition / Refresh		55		\$55
Members of Council - Total		\$55		\$55
Mayor & Members Of Council - Total		\$55		\$55
Planning, Building & Economic Development				
Development Services				
Community Improvement Plan Program		300		\$300
Development Services - Total		\$300		\$300
Economic Development				
Algoma University Expansion	2,400	2,400		\$4,800
B-Hive	2,100	1,000	300	\$3,400
Cybersecure Catalyst	1,300	1,400		\$2,700
Economic Development - Total	\$5,800	\$4,800	\$300	\$10,900
Planning, Building & Economic Development				
Planning & Development Services				
Planning Vision Implementation		250	250	\$500
Planning & Development Services - Total		\$250	\$250	\$500
Planning, Building & Economic Development - Total		\$250	\$250	\$500
Policy Planning				
Bram West North Area Study	150	250		\$400
Departmental Renewal	250			\$250



	2021	2022	2023	Total
Downtown Plan	200	200		\$400
Heritage Heights Studies	960		100	\$1,060
Official Plan Review	350	250	200	\$800
Policy Planning Studies	600	500	500	\$1,600
Public Realm Implementation Plan	200	200	200	\$600
Queen Street Development Permit Implementation	100			\$100
Policy Planning - Total	\$2,810	\$1,400	\$1,000	\$5,210
Transportation Planning				
Transportation Master Plan (TMP)		50	50	\$100
Transportation Modelling & Data Analytics	25	25	25	\$75
Transportation Planning - Total	\$25	\$75	\$75	\$175
Planning, Building & Economic Development - Total	\$8,635	\$6,825	\$1,625	\$17,085
Public Works & Engineering				
Building Design & Construction				
Facilities Repair & Replacement				
Facilities Repair & Replacement	13,528	9,611	21,409	\$44,548
185 Clark Blvd - Clark Facility	2,384	60	199	\$2,643
Century Gardens Recreation Centre	2,103			\$2,103
Chinguacousy Wellness Centre	2,730			\$2,730
City Hall	2,175	1,500		\$3,675
City Hall Parking	3,605			\$3,605
Civic Centre		1,076	964	\$2,040
Earnscliffe Recreation Centre	1,279			\$1,279
Gage Park - Recreation Programming	1,246			\$1,246
Market Square Parking Garage	1,771			\$1,771
South Fletcher's Sportsplex		4,245		\$4,245
Facilities Repair & Replacement - Total	\$30,821	\$16,492	\$22,572	\$69,885
Interior Design Services				
Interior Design Services		1,085	1,085	\$2,170
Interior Design Services - Total		\$1,085	\$1,085	\$2,170
New Construction				
Animal Shelter	3,000		20,000	\$23,000
Balmoral Recreation Centre	10,700			\$10,700
Caledon Barn Restoration		1,000		\$1,000
Centennial Community Centre Addition and Renovation		1,800		\$1,800
Central Storage Facility		2,000	13,000	\$15,000
Century Gardens - Youth Centre		9,540		\$9,540
Chinguacousy Park - Bramalea Tennis Club Expansion	1,360			\$1,360
Chris Gibson Recreation Centre	9,000			\$9,000



	2021	2022	2023	Total
FCCC 1 & 2 Court Yard Infill	"	3,500		\$3,500
Fire Station 215		800	5,500	\$6,300
Fire Station 216		800	5,500	\$6,300
Greenbriar Recreation Centre		1,000	6,000	\$7,000
Howden Recreation Centre	1,000	21,000		\$22,000
Memorial Arena - Junior A/B Expansion		1,020		\$1,020
Mississauga / Embleton Community Centre		8,000	62,000	\$70,000
New Facilities Development	1,040	1,040	1,040	\$3,120
Redevelopment of Fire Station 201	7,200			\$7,200
South Fletchers - Youth Centre	250			\$250
Sports Hall of Fame		2,380		\$2,380
Transit Maintenance and Storage Facility	174,780			\$174,780
Victoria Park Arena Redevelopment	5,950			\$5,950
New Construction - Total	\$214,280	\$53,880	\$113,040	\$381,200
Building Design & Construction - Total	\$245,101	\$71,457	\$136,697	\$453,255
Capital Works				
Bramalea Transit Terminal Repairs		5,000		\$5,000
Bridge Repairs	6,365	8,920	5,000	\$20,285
Concrete Road Construction		1,300		\$1,300
Environmental Assessments	750	1,550	1,500	\$3,800
Goreway Drive Widening		36,000		\$36,000
Horizontal & Vertical Control Network		200		\$200
Humberwest Parkway Widening (Airport Road / Williams Pkwy / Castlemore Road)	400			\$400
Intermodal Drive Widening			15,000	\$15,000
Land Acquisitions		6,000	7,000	\$13,000
Minor Capital - Engineering	120	120	120	\$360
Pre-Engineering	750	750	750	\$2,250
Project Design	2,800	4,500	4,750	\$12,050
Road Infrastructure Miscellaneous	450	450	450	\$1,350
Road Network Survey		1,000		\$1,000
Road Reconstruction	100			\$100
Road Resurfacing Program	18,300	20,000	20,000	\$58,300
Sidewalks	1,000	600	600	\$2,200
Torbram Road Widening			40,000	\$40,000
Utility Relocation	350	4,500	5,500	\$10,350
Williams Parkway		59,600		\$59,600
Capital Works - Total	\$31,385	\$150,490	\$100,670	\$282,545

Environment & Development Engineering



	2021	2022	2023	Total
Clean Water & Wastewater Fund	350			\$350
Countryside Village Collector Road	1,300			\$1,300
Environmental Master Plan Implementation	500	500	500	\$1,500
Inspire Boulevard			6,380	\$6,380
Rivermont Road	250	3,000	500	\$3,750
Riverwalk	4,880	9,250	16,000	\$30,130
Site Servicing Delivery	11,400			\$11,400
Storm Water Management - Restoration	1,400	3,400	4,400	\$9,200
Storm Water Management Study	100	400	400	\$900
Storm Water Pond Retrofits	1,700	1,500	1,700	\$4,900
Stormwater and Environmental Monitoring	525	650	650	\$1,825
Stormwater Asset Management	750	1,500	1,500	\$3,750
Environment & Development Engineering - Total	\$23,155	\$20,200	\$32,030	\$75,385
Facilities Operations & Maintenance				
Asset Management & Capital Planning				
Energy Programs	560	500	500	\$1,560
Facility Inspections & Audits	1,680	1,980	1,980	\$5,640
Asset Management & Capital Planning - Total	\$2,240	\$2,480	\$2,480	\$7,200
Security Services				
Corporate Security Systems	300	100	100	\$500
Minor Capital – Corporate Security	375	388	401	\$1,164
Security Services - Total	\$675	\$488	\$501	\$1,664
Facilities Operations & Maintenance - Total	\$2,915	\$2,968	\$2,981	\$8,864
Road Maintenance, Operations & Fleet				
Fleet Services				
New Equipment/Vehicles	600	500	500	\$1,600
Replacement Equipment/Vehicles	3,900	4,200	4,000	\$12,100
Special Tools	45	45	45	\$135
Fleet Services - Total	\$4,545	\$4,745	\$4,545	\$13,835
Road Operations				
Active Transportation	1,000	1,000	1,000	\$3,000
AVL/GPS Solution		50	100	\$150
Minor Capital – Operations	10	10	10	\$30
Parking Lots	560	1,100	325	\$1,985
Railway Crossing Reconstruction	100	100		\$200
Road Operation - Preventative Maintenance	6,010	6,311	6,519	\$18,840
Road Operations - Total	\$7,680	\$8,571	\$7,954	\$24,205
Traffic Services				
Controlled Pedestrian Crosswalks	100	100	100	\$300



	2021	2022	2023	Total
Minor Capital - Traffic	40	10	10	\$60
Parking Garage System	1,000	450		\$1,450
Streetlighting	1,980	1,870	1,930	\$5,780
Streetlighting LED Retrofit	3,500	3,500	3,500	\$10,500
Streetlighting Monitoring System			200	\$200
Traffic Calming Measures	100	300		\$400
Traffic Management Centre Enhancements		150		\$150
Traffic Signal LED Replacement Program			500	\$500
Traffic Signal Modernization Program	1,000	750	750	\$2,500
Traffic Signalization	1,000	750	750	\$2,500
Traffic System Detectors	100	100	100	\$300
Traffic Services - Total	\$8,820	\$7,980	\$7,840	\$24,640
Road Maintenance, Operations & Fleet - Total	\$21,045	\$21,296	\$20,339	\$62,680
Public Works & Engineering - Total	\$323,601	\$266,411	\$292,717	\$882,729
Transit				
Transit Operations				
Bus Purchases	44,520	39,274	88,281	\$172,075
Bus Refurbishments	13,076	13,889	15,863	\$42,828
Bus Shelters/Pads/Stops	420	420	420	\$1,260
Business Plan Review	290			\$290
Fare Collection Equipment			5,000	\$5,000
Fleet support vehicles	770	557		\$1,327
Hurontario Light Rail Transit	1,300	1,350	1,400	\$4,050
Minor Capital – Transit	250	300	350	\$900
Smart Bus	10,000			\$10,000
Transit - Preventative Maintenance	763	763	763	\$2,289
Zum Service Expansion - Chinguacousy Rd. Corridor		17,000		\$17,000
Zum Shelter Refurbishments		112	112	\$224
Transit Operations - Total	\$71,389	\$73,665	\$112,189	\$257,243
Transit - Total	\$71,389	\$73,665	\$112,189	\$257,243
Grand Total	\$475,571	\$392,872	\$449,822	\$1,318,265



	DC Reserve	Tax Based	Debt Based	Subsidies And Grants	Other	Total
Brampton Public Library						
Library						
Automation Software & Hardware Upgrades		\$100				\$100
Book Lockers Pilot		\$100				\$100
Collection Development		\$700				\$700
Furniture Refresh		\$100				\$100
Gore Meadows Makerspace & Space Optimization		\$573				\$573
Library - Total		\$1,573				\$1,573
Brampton Public Library - Total		\$1,573				\$1,573
Community Services						
CAA Centre						
CAA Centre		\$2,115				\$2,115
CAA Centre - Total		\$2,115				\$2,115
Parks Maintenance & Forestry						
Parks-New Development						
Community Living – Ward 01					\$1,000	\$1,000
Community Living – Ward 02					\$1,000	\$1,000
Community Living – Ward 03					\$1,000	\$1,000
Community Living – Ward 04					\$1,000	\$1,000
Community Living – Ward 05					\$1,000	\$1,000
Community Living – Ward 06					\$1,000	\$1,000
Community Living – Ward 07					\$1,000	\$1,000
Community Living – Ward 08					\$1,000	\$1,000
Community Living – Ward 09					\$1,000	\$1,000
Community Living – Ward 10					\$1,000	\$1,000
Gore Meadows Fieldhouse & Ancillary Buildings	\$5,950					\$5,950
Parks-New Development - Total	\$5,950				\$10,000	\$15,950
Parks-Outdoor Assets						
Emerald Ash Borer		\$1,703				\$1,703
Engineering and Parkland Studies	\$350					\$350
Minor Capital		\$50				\$50
Neighbourhood Parks	\$75					\$75
New Capital Development	\$17,950	\$1,529				\$19,479
Parkland Over-Dedication					\$2,500	\$2,500
Parks - Preventative Maintenance		\$1,167				\$1,167
Playground Repair & Replacement		\$1,840				\$1,840



	DC Reserve	Tax Based	Debt Based	Subsidies And Grants	Other	Total
Recreation Trail Repair & Replacement		\$1,300				\$1,300
Sportsfield Repair & Replacement		\$850				\$850
Valleyland Development	\$775					\$775
Wayfinding & Signage Program (Outdoors)	\$100					\$100
Parks-Outdoor Assets - Total	\$19,250	\$8,439			\$2,500	\$30,189
Parks Maintenance & Forestry - Total	\$25,200	\$8,439			\$12,500	\$46,139
Performing Arts						
Performing Arts Initiatives		\$350				\$350
Performing Arts - Total		\$350				\$350
Realty Services						
Land Acquisition & Preliminary Due Diligence		\$4,280				\$4,280
Realty Services - Total		\$4,280				\$4,280
Recreation						
Accessible Baseball Diamond		\$75				\$75
Recreation - Miscellaneous Initiatives	\$260	\$1,235				\$1,495
Recreation - Total	\$260	\$1,310				\$1,570
Community Services - Total	\$25,460	\$16,494			\$12,500	\$54,454
Corporate Support Services						
Corporate Support Services						
Corporate Support Services - Preventative Maintenance		\$853				\$853
Corporate Support Services - Total		\$853				\$853
Digital Innovation & IT						
Business Systems & Corporate Technology Program						
Corporate Technology Program		\$6,734			\$514	\$7,248
Business Systems & Corporate Technology Program - Total		\$6,734			\$514	\$7,248
Core Infrastructure Program						
Core Technologies Program		\$4,469				\$4,469
Core Infrastructure Program - Total		\$4,469				\$4,469
Digital Innovation & IT - Total		\$11,203			\$514	\$11,717
Finance						
Corporate Asset Management		\$500				\$500
Minor Capital - Corporate Wide		\$204			\$15	\$219
Finance - Total		\$704			\$15	\$719
Strategic Communications, Culture &						

Events



	DC Reserve	Tax Based	Debt Based	Subsidies And Grants	Other	Total
Events, Tourism & Culture						
Nurturing Neighbourhoods Program		\$120				\$120
Events, Tourism & Culture - Total		\$120				\$120
Strategic Communications, Culture & Events - Total		\$120				\$120
Corporate Support Services - Total		\$12,880			\$529	\$13,409
Fire & Emergency Services						
Fire & Emergency Services						
Community Safety Program Enhancement		\$100				\$100
Fire Fighting Equipment		\$400				\$400
Fire Miscellaneous Initiatives		\$395				\$395
Growth Vehicles		\$50				\$50
Vehicle Replacement		\$1,490				\$1,490
Fire & Emergency Services - Total		\$2,435				\$2,435
Fire & Emergency Services - Total		\$2,435				\$2,435
Legislative Services						
Animal Services						
Animal Services - Miscellaneous Initiatives		\$35				\$35
Animal Services - Total		\$35				\$35
Enforcement & By-law Services						
Minor Capital – Enforcement		\$40				\$40
Enforcement & By-law Services - Total		\$40				\$40
Legislative Services - Total		\$75				\$75
Planning, Building & Economic Development						
Economic Development						
Algoma University Expansion					\$2,400	\$2,400
B-Hive		\$2,100				\$2,100
Cybersecure Catalyst					\$1,300	\$1,300
Economic Development - Total		\$2,100			\$3,700	\$5,800
Policy Planning						
Bram West North Area Study	\$75	\$75				\$150
Departmental Renewal		\$250				\$250
Downtown Plan	\$100	\$100				\$200
Heritage Heights Studies		\$960				\$960
Official Plan Review	\$158	\$192				\$350
Policy Planning Studies	\$175	\$425				\$600
Public Realm Implementation Plan	\$100	\$100				\$200



	DC Reserve	Tax Based	Debt Based	Subsidies And Grants	Other	Total
Queen Street Development Permit Implementation	\$50	\$50				\$100
Policy Planning - Total	\$658	\$2,152				\$2,810
Transportation Planning						
Transportation Modelling & Data Analytics	\$12	\$13				\$25
Transportation Planning - Total	\$12	\$13				\$25
Planning, Building & Economic Development - Total	\$670	\$4,265			\$3,700	\$8,635
Public Works & Engineering						
Building Design & Construction						
Facilities Repair & Replacement						
Facilities Repair & Replacement		\$12,816		\$712		\$13,528
185 Clark Blvd - Clark Facility		\$750		\$1,634		\$2,384
Century Gardens Recreation Centre		\$1,288		\$815		\$2,103
Chinguacousy Wellness Centre		\$432		\$2,298		\$2,730
City Hall		\$2,175				\$2,175
City Hall Parking		\$3,605				\$3,605
Earnscliffe Recreation Centre		\$248		\$1,031		\$1,279
Gage Park - Recreation Programming		\$549		\$697		\$1,246
Market Square Parking Garage		\$1,771				\$1,771
Facilities Repair & Replacement - Total		\$23,634		\$7,187		\$30,821
New Construction						
Animal Shelter		\$3,000				\$3,000
Balmoral Recreation Centre	\$4,637			\$6,063		\$10,700
Chinguacousy Park - Bramalea Tennis Club Expansion	\$952	\$408				\$1,360
Chris Gibson Recreation Centre	\$9,000					\$9,000
Howden Recreation Centre	\$495			\$505		\$1,000
New Facilities Development		\$1,040				\$1,040
Redevelopment of Fire Station 201		\$7,200				\$7,200
South Fletchers - Youth Centre					\$250	\$250
Transit Maintenance and Storage Facility			\$46,608	\$128,172		\$174,780
Victoria Park Arena Redevelopment	\$5,950					\$5,950
New Construction - Total	\$21,034	\$11,648	\$46,608	\$134,740	\$250	\$214,280
Building Design & Construction - Total	\$21,034	\$35,282	\$46,608	\$141,927	\$250	\$245,101
Capital Works						
Bridge Repairs		\$715		\$5,650		\$6,365



	DC Reserve	Tax Based	Debt Based	Subsidies And Grants	Other	Total
Environmental Assessments	\$675	\$75				\$750
Humberwest Parkway Widening (Airport Road / Williams Pkwy / Castlemore Road)					\$400	\$400
Minor Capital - Engineering		\$55			\$65	\$120
Pre-Engineering	\$713	\$37				\$750
Project Design	\$2,621	\$179				\$2,800
Road Infrastructure Miscellaneous	\$431	\$19				\$450
Road Reconstruction		\$100				\$100
Road Resurfacing Program		\$800		\$17,500		\$18,300
Sidewalks	\$1,000					\$1,000
Utility Relocation	\$332	\$18				\$350
Capital Works - Total	\$5,772	\$1,998		\$23,150	\$465	\$31,385
Environment & Development Engineering						
Clean Water & Wastewater Fund		\$350				\$350
Countryside Village Collector Road	\$1,300					\$1,300
Environmental Master Plan Implementation		\$500				\$500
Rivermont Road	\$250					\$250
Riverwalk					\$4,880	\$4,880
Site Servicing Delivery					\$11,400	\$11,400
Storm Water Management - Restoration					\$1,400	\$1,400
Storm Water Management Study					\$100	\$100
Storm Water Pond Retrofits	\$190	\$10			\$1,500	\$1,700
Stormwater and Environmental Monitoring	\$125				\$400	\$525
Stormwater Asset Management					\$750	\$750
Environment & Development Engineering - Total	\$1,865	\$860			\$20,430	\$23,155
Facilities Operations & Maintenance						
Asset Management & Capital Planning						
Energy Programs				\$560		\$560
Facility Inspections & Audits		\$1,680				\$1,680
Asset Management & Capital Planning - Total		\$1,680		\$560		\$2,240
Security Services						
Corporate Security Systems		\$300				\$300
Minor Capital – Corporate Security		\$375				\$375
Security Services - Total		\$675				\$675



	DC Reserve	Tax Based	Debt Based	Subsidies And Grants	Other	Total
Facilities Operations & Maintenance - Total		\$2,355		\$560		\$2,915
Road Maintenance, Operations & Fleet						
Fleet Services						
New Equipment/Vehicles		\$536			\$64	\$600
Replacement Equipment/Vehicles		\$3,900				\$3,900
Special Tools		\$45				\$45
Fleet Services - Total		\$4,481			\$64	\$4,545
Road Operations						
Active Transportation				\$1,000		\$1,000
Minor Capital - Operations		\$10				\$10
Parking Lots		\$560				\$560
Railway Crossing Reconstruction		\$100				\$100
Road Operation - Preventative Maintenance		\$6,010				\$6,010
Road Operations - Total		\$6,680		\$1,000		\$7,680
Traffic Services						
Controlled Pedestrian Crosswalks		\$100				\$100
Minor Capital - Traffic		\$40				\$40
Parking Garage System		\$1,000				\$1,000
Streetlighting		\$1,980				\$1,980
Streetlighting LED Retrofit				\$3,500		\$3,500
Traffic Calming Measures		\$100				\$100
Traffic Signal Modernization Program		\$800			\$200	\$1,000
Traffic Signalization	\$840				\$160	\$1,000
Traffic System Detectors		\$100				\$100
Traffic Services - Total	\$840	\$4,120		\$3,500	\$360	\$8,820
Road Maintenance, Operations & Fleet - Total	\$840	\$15,281		\$4,500	\$424	\$21,045
Public Works & Engineering - Total	\$29,511	\$55,776	\$46,608	\$170,137	\$21,569	\$323,601
Transit						
Transit Operations						
Bus Purchases	\$7,253	\$4,622		\$32,645		\$44,520
Bus Refurbishments		\$3,488		\$9,588		\$13,076
Bus Shelters/Pads/Stops		\$420				\$420
Business Plan Review		\$290				\$290
Fare Collection Equipment		(\$2,667)		\$2,667		\$-
Fleet support vehicles		\$770				\$770
Hurontario Light Rail Transit		\$170			\$1,130	\$1,300



	DC Reserve	Tax Based	Debt Based	Subsidies And Grants	Other	Total
Minor Capital – Transit		\$250				\$250
Smart Bus		\$2,667		\$7,333		\$10,000
Transit - Preventative Maintenance		\$763				\$763
Transit Operations - Total	\$7,253	\$10,773		\$52,233	\$1,130	\$71,389
Transit - Total	\$7,253	\$10,773		\$52,233	\$1,130	\$71,389
Grand Total	\$62,894	\$104,271	\$46,608	\$222,370	\$39,428	\$475,571



	DC Reserve	Tax Based	Debt Based	Subsidies And Grants	Other	Total
Brampton Public Library						
Library						
Automation Software & Hardware Upgrades		\$100				\$100
Collection Development		\$1,518				\$1,518
Furniture Refresh		\$100				\$100
Library - Total		\$1,718				\$1,718
Brampton Public Library - Total		\$1,718				\$1,718
Community Services						
CAA Centre						
CAA Centre		\$1,980				\$1,980
CAA Centre - Total		\$1,980				\$1,980
Parks Maintenance & Forestry						
Parks-Outdoor Assets						
Emerald Ash Borer		\$3,703				\$3,703
Engineering and Parkland Studies	\$350					\$350
Minor Capital		\$50				\$50
Neighbourhood Parks	\$75					\$75
New Capital Development	\$14,300	\$1,995				\$16,295
Parks - Preventative Maintenance		\$1,167				\$1,167
Planning & Infrastructure – Outdoor Asset Replacement		\$825				\$825
Playground Repair & Replacement		\$1,780				\$1,780
Recreation Trail Repair & Replacement		\$1,250				\$1,250
Sportsfield Repair & Replacement		\$850				\$850
Valleyland Development	\$775					\$775
Parks-Outdoor Assets - Total	\$15,500	\$11,620				\$27,120
Parks Maintenance & Forestry - Total	\$15,500	\$11,620				\$27,120
Performing Arts						
Performing Arts Initiatives		\$300				\$300
Performing Arts - Total		\$300				\$300
Recreation						
Recreation - Miscellaneous Initiatives	\$150	\$800				\$950
Recreation - Total	\$150	\$800				\$950
Community Services - Total	\$15,650	\$14,700				\$30,350
Corporate Support Services						
Corporate Support Services						
Corporate Support Services - Preventative Maintenance		\$853				\$853



	DC Reserve	Tax Based	Debt Based	Subsidies And Grants	Other	Total
Corporate Support Services - Total		\$853				\$853
Digital Innovation & IT						
Business Systems & Corporate Technology Program						
Corporate Technology Program		\$2,392			\$614	\$3,006
Business Systems & Corporate Technology Program - Total		\$2,392			\$614	\$3,006
Core Infrastructure Program						
Core Technologies Program		\$5,400				\$5,400
Core Infrastructure Program - Total		\$5,400				\$5,400
Digital Innovation & IT - Total		\$7,792			\$614	\$8,406
Finance						
Corporate Asset Management		\$500				\$500
Minor Capital - Corporate Wide		\$204			\$15	\$219
Finance - Total		\$704			\$15	\$719
Corporate Support Services - Total		\$9,349			\$629	\$9,978
Fire & Emergency Services						
Fire & Emergency Services						
Dispatch Upgrade & Equipment		\$200				\$200
Emergency Measures Initiatives		\$100				\$100
Fire Fighting Equipment		\$280				\$280
Fire Miscellaneous Initiatives		\$300				\$300
Vehicle Replacement		\$2,950				\$2,950
Fire & Emergency Services - Total		\$3,830				\$3,830
Fire & Emergency Services - Total		\$3,830				\$3,830
Legislative Services						
Enforcement & By-law Services						
Minor Capital – Enforcement		\$40				\$40
Enforcement & By-law Services - Total		\$40				\$40
Legislative Services - Total		\$40				\$40
Mayor & Members Of Council						
Members of Council						
Technology Acquisition / Refresh		\$55				\$55
Members of Council - Total		\$55				\$55
Mayor & Members Of Council - Total		\$55				\$55
Planning, Building & Economic Development						
Development Services						
Community Improvement Plan Program					\$300	\$300



	DC Reserve	Tax Based	Debt Based	Subsidies And Grants	Other	Total
Development Services - Total					\$300	\$300
Economic Development						
Algoma University Expansion					\$2,400	\$2,400
B-Hive		\$1,000				\$1,000
Cybersecure Catalyst					\$1,400	\$1,400
Economic Development - Total		\$1,000			\$3,800	\$4,800
Planning, Building & Economic Development						
Planning & Development Services						
Planning Vision Implementation	\$113	\$137				\$250
Planning & Development Services - Total	\$113	\$137				\$250
Planning, Building & Economic Development - Total	\$113	\$137				\$250
Policy Planning						
Bram West North Area Study	\$125	\$125				\$250
Downtown Plan	\$100	\$100				\$200
Official Plan Review	\$112	\$138				\$250
Policy Planning Studies	\$175	\$325				\$500
Public Realm Implementation Plan	\$100	\$100				\$200
Policy Planning - Total	\$612	\$788				\$1,400
Transportation Planning						
Transportation Master Plan (TMP)	\$25	\$25				\$50
Transportation Modelling & Data Analytics	\$12	\$13				\$25
Transportation Planning - Total	\$37	\$38				\$75
Planning, Building & Economic Development - Total	\$762	\$1,963			\$4,100	\$6,825
Public Works & Engineering						
Building Design & Construction						
Facilities Repair & Replacement						
Facilities Repair & Replacement		\$9,611				\$9,611
185 Clark Blvd - Clark Facility		\$60				\$60
City Hall		\$1,500				\$1,500
Civic Centre		\$1,076				\$1,076
South Fletcher's Sportsplex		\$2,647		\$1,598		\$4,245
Facilities Repair & Replacement - Total		\$14,894		\$1,598		\$16,492
Interior Design Services						
Interior Design Services		\$1,085				\$1,085



	DC Reserve	Tax Based	Debt Based	Subsidies And Grants	Other	Total
Interior Design Services - Total		\$1,085				\$1,085
New Construction						
Caledon Barn Restoration		\$1,000				\$1,000
Centennial Community Centre Addition and Renovation				\$1,300	\$500	\$1,800
Central Storage Facility		\$2,000				\$2,000
Century Gardens - Youth Centre	\$2,642			\$1,208	\$5,690	\$9,540
FCCC 1 & 2 Court Yard Infill		\$3,500				\$3,500
Fire Station 215		\$800				\$800
Fire Station 216		\$800				\$800
Greenbriar Recreation Centre		\$1,000				\$1,000
Howden Recreation Centre	\$10,468			\$10,532		\$21,000
Memorial Arena - Junior A/B Expansion	\$1,020					\$1,020
Mississauga / Embleton Community Centre	\$8,000					\$8,000
New Facilities Development		\$1,040				\$1,040
Sports Hall of Fame				\$2,380		\$2,380
New Construction - Total	\$22,130	\$10,140		\$15,420	\$6,190	\$53,880
uilding Design & Construction - Total	\$22,130	\$26,119		\$17,018	\$6,190	\$71,457
apital Works						
Bramalea Transit Terminal Repairs		\$5,000				\$5,000
Bridge Repairs		\$170		\$8,750		\$8,920
Concrete Road Construction				\$1,300		\$1,300
Environmental Assessments	\$1,513	\$37				\$1,550
Goreway Drive Widening	\$23,750	\$1,250			\$11,000	\$36,000
Horizontal & Vertical Control Network					\$200	\$200
Land Acquisitions	\$6,000					\$6,000
Minor Capital - Engineering		\$55			\$65	\$120
Pre-Engineering	\$712	\$38				\$750
Project Design	\$3,790	\$710				\$4,500
Road Infrastructure Miscellaneous	\$405	\$45				\$450
Road Network Survey		\$1,000				\$1,000
Road Resurfacing Program				\$20,000		\$20,000
Sidewalks	\$600					\$600
Utility Relocation	\$4,100	\$400				\$4,500
Williams Parkway	\$25,200	-		\$4,400	\$30,000	\$59,600
capital Works - Total	\$66,070	\$8,705		\$34,450	\$41,265	\$150,490

Environment & Development Engineering



	DC Reserve	Tax Based	Debt Based	Subsidies And Grants	Other	Total
Environmental Master Plan Implementation		\$500				\$500
Rivermont Road	\$3,000					\$3,000
Riverwalk					\$9,250	\$9,250
Storm Water Management - Restoration					\$3,400	\$3,400
Storm Water Management Study					\$400	\$400
Storm Water Pond Retrofits					\$1,500	\$1,500
Stormwater and Environmental Monitoring	\$250				\$400	\$650
Stormwater Asset Management					\$1,500	\$1,500
Environment & Development Engineering - Total	\$3,250	\$500			\$16,450	\$20,200
Facilities Operations & Maintenance						
Asset Management & Capital Planning						
Energy Programs		\$500				\$500
Facility Inspections & Audits		\$1,980				\$1,980
Asset Management & Capital Planning - Total		\$2,480				\$2,480
Security Services						
Corporate Security Systems		\$100				\$100
Minor Capital – Corporate Security		\$388				\$388
Security Services - Total		\$488				\$488
Facilities Operations & Maintenance - Total		\$2,968				\$2,968
Road Maintenance, Operations & Fleet						
Fleet Services						
New Equipment/Vehicles		\$500				\$500
Replacement Equipment/Vehicles		\$4,200				\$4,200
Special Tools		\$45				\$45
Fleet Services - Total		\$4,745				\$4,745
Road Operations						
Active Transportation				\$1,000		\$1,000
AVL/GPS Solution		\$50				\$50
Minor Capital – Operations		\$10				\$10
Parking Lots		\$1,100				\$1,100
Railway Crossing Reconstruction		\$100				\$100
Road Operation - Preventative Maintenance		\$6,311				\$6,311
Road Operations - Total		\$7,571		\$1,000		\$8,571
Traffic Services						



Controlled Pedestrian Crosswalks		\$100			\$100
Minor Capital - Traffic		\$10			\$10
Parking Garage System		\$450			\$450
Streetlighting		\$1,870			\$1,870
Streetlighting LED Retrofit		\$3,500			\$3,500
Traffic Calming Measures		\$300			\$300
Traffic Management Centre Enhancements		\$150			\$150
Traffic Signal Modernization Program		\$550		\$200	\$750
Traffic Signalization	\$750				\$750
Traffic System Detectors		\$100			\$100
Traffic Services - Total	\$750	\$7,030		\$200	\$7,980
Road Maintenance, Operations & Fleet - Total	\$750	\$19,346	\$1,000	\$200	\$21,296
Public Works & Engineering - Total	\$92,200	\$57,638	\$52,468	\$64,105	\$266,411
Transit					
Transit Operations					
Transit Operations Bus Purchases	\$10,475		\$28,799		\$39,274
•	\$10,475	\$3,704	\$28,799 \$10,185		\$39,274 \$13,889
Bus Purchases	\$10,475	\$3,704 \$420			. ,
Bus Purchases Bus Refurbishments	\$10,475				\$13,889
Bus Purchases Bus Refurbishments Bus Shelters/Pads/Stops	\$10,475	\$420		\$1,170	\$13,889 \$420
Bus Purchases Bus Refurbishments Bus Shelters/Pads/Stops Fleet support vehicles	\$10,475	\$420 \$557		\$1,170	\$13,889 \$420 \$557
Bus Purchases Bus Refurbishments Bus Shelters/Pads/Stops Fleet support vehicles Hurontario Light Rail Transit	\$10,475	\$420 \$557 \$180		\$1,170	\$13,889 \$420 \$557 \$1,350
Bus Purchases Bus Refurbishments Bus Shelters/Pads/Stops Fleet support vehicles Hurontario Light Rail Transit Minor Capital – Transit	\$10,475	\$420 \$557 \$180 \$300		\$1,170	\$13,889 \$420 \$557 \$1,350 \$300
Bus Purchases Bus Refurbishments Bus Shelters/Pads/Stops Fleet support vehicles Hurontario Light Rail Transit Minor Capital – Transit Transit - Preventative Maintenance Zum Service Expansion -	\$10,475	\$420 \$557 \$180 \$300 \$763		\$1,170	\$13,889 \$420 \$557 \$1,350 \$300 \$763
Bus Purchases Bus Refurbishments Bus Shelters/Pads/Stops Fleet support vehicles Hurontario Light Rail Transit Minor Capital – Transit Transit - Preventative Maintenance Zum Service Expansion - Chinguacousy Rd. Corridor	\$10,475	\$420 \$557 \$180 \$300 \$763 \$17,000		\$1,170 \$1,170	\$13,889 \$420 \$557 \$1,350 \$300 \$763 \$17,000
Bus Purchases Bus Refurbishments Bus Shelters/Pads/Stops Fleet support vehicles Hurontario Light Rail Transit Minor Capital – Transit Transit - Preventative Maintenance Zum Service Expansion - Chinguacousy Rd. Corridor Zum Shelter Refurbishments		\$420 \$557 \$180 \$300 \$763 \$17,000	\$10,185		\$13,889 \$420 \$557 \$1,350 \$300 \$763 \$17,000



	DC Reserve	Tax Based	Debt Based	Subsidies And Grants	Other	Total
Brampton Public Library	1	1				
Library						
Automation Software & Hardware Upgrades		\$100				\$100
Collection Development		\$4,548				\$4,548
Furniture Refresh		\$100				\$100
Library - Total		\$4,748				\$4,748
Brampton Public Library - Total		\$4,748				\$4,748
Community Services						
CAA Centre						
CAA Centre		\$510				\$510
CAA Centre - Total		\$510				\$510
Parks Maintenance & Forestry						
Parks-Outdoor Assets						
Emerald Ash Borer		\$3,703				\$3,703
Engineering and Parkland Studies	\$350					\$350
Minor Capital		\$75				\$75
Neighbourhood Parks	\$75					\$75
New Capital Development	\$11,600	\$2,100				\$13,700
Parks - Preventative Maintenance		\$1,187				\$1,187
Planning & Infrastructure – Outdoor Asset Replacement		\$745				\$745
Playground Repair & Replacement		\$1,780				\$1,780
Recreation Trail Repair & Replacement		\$750				\$750
Sportsfield Repair & Replacement		\$850				\$850
Valleyland Development	\$775					\$775
Wayfinding & Signage Program (Outdoors)	\$100					\$100
Parks-Outdoor Assets - Total	\$12,900	\$11,190				\$24,090
Parks Maintenance & Forestry - Total	\$12,900	\$11,190				\$24,090
Performing Arts						
Performing Arts Initiatives		\$300				\$300
Performing Arts - Total		\$300				\$300
Recreation						
Recreation - Miscellaneous Initiatives	\$720	\$800				\$1,520
Recreation - Total	\$720	\$800				\$1,520
Community Services - Total	\$13,620	\$12,800				\$26,420
Corporate Support Services						

Corporate Support Services

Corporate Support Services



	DC Reserve	Tax Based	Debt Based	Subsidies And Grants	Other	Total
Corporate Support Services - Preventative Maintenance		\$853				\$853
Corporate Support Services - Total		\$853				\$853
Digital Innovation & IT						
Business Systems & Corporate Technology Program						
Corporate Technology Program		\$1,386				\$1,386
Business Systems & Corporate Technology Program - Total		\$1,386				\$1,386
Core Infrastructure Program						
Core Technologies Program		\$5,650				\$5,650
Core Infrastructure Program - Total		\$5,650				\$5,650
Digital Innovation & IT - Total		\$7,036				\$7,036
Finance						
Corporate Asset Management		\$500				\$500
Minor Capital - Corporate Wide		\$204			\$15	\$219
Finance - Total		\$704			\$15	\$719
Corporate Support Services - Total		\$8,593			\$15	\$8,608
Fire & Emergency Services						
Fire & Emergency Services						
Dispatch Upgrade & Equipment		\$200				\$200
Fire Fighting Equipment		\$390				\$390
Fire Miscellaneous Initiatives		\$300				\$300
Vehicle Replacement		\$2,585				\$2,585
Fire & Emergency Services - Total		\$3,475				\$3,475
Fire & Emergency Services - Total		\$3,475				\$3,475
Legislative Services						
Enforcement & By-law Services						
Minor Capital – Enforcement		\$40				\$40
Enforcement & By-law Services - Total		\$40				\$40
Legislative Services - Total		\$40				\$40
Planning, Building & Economic Development						
Economic Development						
B-Hive		\$300				\$300
Economic Development - Total		\$300				\$300
Planning, Building & Economic Development						
Planning & Development Services Planning Vision Implementation	\$125	\$125				\$250



	DC Reserve	Tax Based	Debt Based	Subsidies And Grants	Other	Total
Planning & Development Services - Total	\$125	\$125				\$250
Planning, Building & Economic Development - Total	\$125	\$125				\$250
Policy Planning						
Heritage Heights Studies		\$100				\$100
Official Plan Review	\$90	\$110				\$200
Policy Planning Studies	\$175	\$325				\$500
Public Realm Implementation Plan	\$100	\$100				\$200
Policy Planning - Total	\$365	\$635				\$1,000
Transportation Planning						
Transportation Master Plan (TMP)	\$25	\$25				\$50
Transportation Modelling & Data Analytics	\$12	\$13				\$25
Transportation Planning - Total	\$37	\$38				\$75
Planning, Building & Economic Development - Total	\$527	\$1,098				\$1,625
Public Works & Engineering						
Building Design & Construction						
Facilities Repair & Replacement						
Facilities Repair & Replacement		\$19,962		\$1,447		\$21,409
185 Clark Blvd - Clark Facility		\$199				\$199
Civic Centre		\$964				\$964
Facilities Repair & Replacement - Total		\$21,125		\$1,447		\$22,572
Interior Design Services						
Interior Design Services		\$1,085				\$1,085
Interior Design Services - Total		\$1,085				\$1,085
New Construction						
Animal Shelter		\$20,000				\$20,000
Central Storage Facility		\$13,000				\$13,000
Fire Station 215		\$5,500				\$5,500
Fire Station 216		\$5,500				\$5,500
Greenbriar Recreation Centre				\$6,000		\$6,000
Mississauga / Embleton Community Centre	\$62,000					\$62,000
New Facilities Development		\$1,040				\$1,040
New Construction - Total	\$62,000	\$45,040		\$6,000		\$113,040
Building Design & Construction - Total	\$62,000	\$67,250		\$7,447		\$136,697
Capital Works						



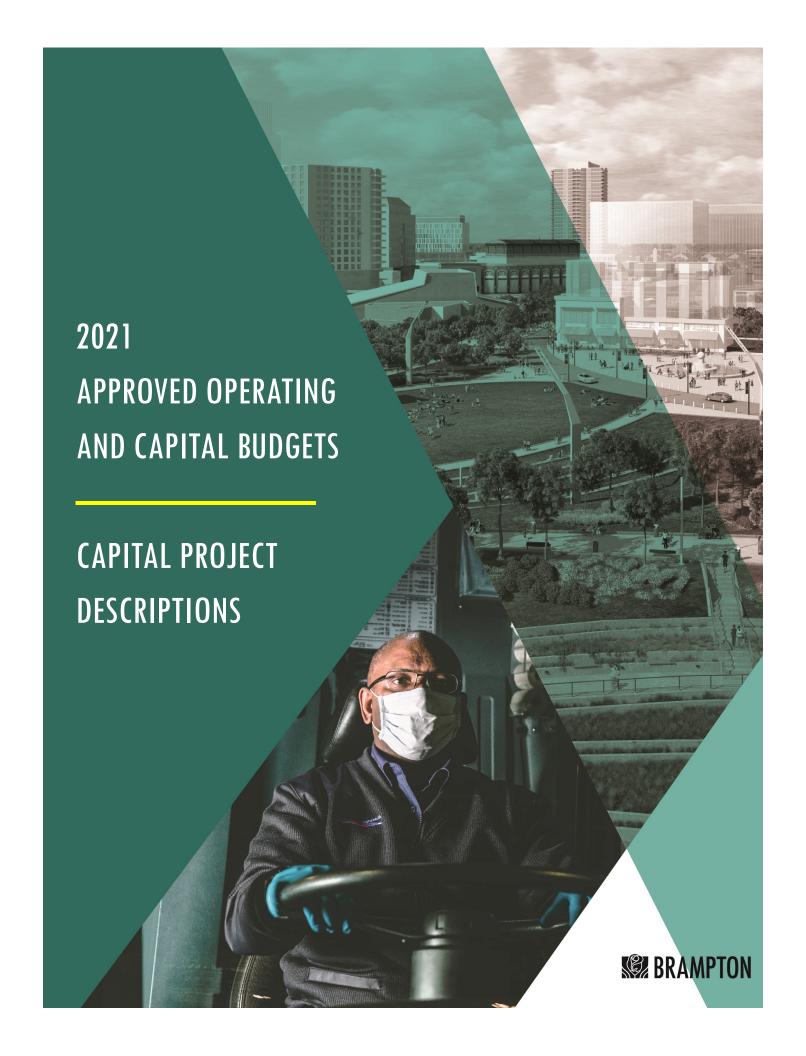
	DC Reserve	Tax Based	Debt Based	Subsidies And Grants	Other	Total
Bridge Repairs		\$5,000				\$5,000
Environmental Assessments	\$1,387	\$113				\$1,500
Intermodal Drive Widening	\$14,250	\$750				\$15,000
Land Acquisitions	\$7,000					\$7,000
Minor Capital - Engineering		\$55			\$65	\$120
Pre-Engineering	\$712	\$38				\$750
Project Design	\$4,750					\$4,750
Road Infrastructure Miscellaneous	\$405	\$45				\$450
Road Resurfacing Program				\$20,000		\$20,000
Sidewalks	\$600					\$600
Torbram Road Widening	\$36,000			\$4,000		\$40,000
Utility Relocation	\$5,225	\$275				\$5,500
Capital Works - Total	\$70,329	\$6,276		\$24,000	\$65	\$100,670
Environment & Development Engineering						
Environmental Master Plan Implementation		\$500				\$500
Inspire Boulevard	\$6,380					\$6,380
Rivermont Road	\$500					\$500
Riverwalk					\$16,000	\$16,000
Storm Water Management - Restoration					\$4,400	\$4,400
Storm Water Management Study					\$400	\$400
Storm Water Pond Retrofits	\$190	\$10			\$1,500	\$1,700
Stormwater and Environmental Monitoring	\$250				\$400	\$650
Stormwater Asset Management					\$1,500	\$1,500
Environment & Development Engineering - Total	\$7,320	\$510			\$24,200	\$32,030
Facilities Operations & Maintenance						
Asset Management & Capital Planning						
Energy Programs		\$500				\$500
Facility Inspections & Audits		\$1,980				\$1,980
Asset Management & Capital Planning - Total		\$2,480				\$2,480
Security Services						
Corporate Security Systems		\$100				\$100
Minor Capital – Corporate Security		\$401				\$401
Security Services - Total		\$501				\$501
Facilities Operations & Maintenance - Total		\$2,981				\$2,981



	DC Reserve	Tax Based	Debt Based	Subsidies And Grants	Other	Total
Road Maintenance, Operations & Fleet						
Fleet Services						
New Equipment/Vehicles		\$500				\$500
Replacement Equipment/Vehicles		\$4,000				\$4,000
Special Tools		\$45				\$45
Fleet Services - Total		\$4,545				\$4,545
Road Operations						
Active Transportation				\$1,000		\$1,000
AVL/GPS Solution		\$100				\$100
Minor Capital – Operations		\$10				\$10
Parking Lots		\$325				\$325
Road Operation - Preventative Maintenance		\$6,519				\$6,519
Road Operations - Total		\$6,954		\$1,000		\$7,954
Traffic Services						
Controlled Pedestrian Crosswalks		\$100				\$100
Minor Capital - Traffic		\$10				\$10
Streetlighting		\$1,930				\$1,930
Streetlighting LED Retrofit				\$3,500		\$3,500
Streetlighting Monitoring System		\$200				\$200
Traffic Signal LED Replacement Program		\$300			\$200	\$500
Traffic Signal Modernization Program		\$750				\$750
Traffic Signalization	\$750					\$750
Traffic System Detectors		\$100				\$100
Traffic Services - Total	\$750	\$3,390		\$3,500	\$200	\$7,840
Road Maintenance, Operations & Fleet - Total	\$750	\$14,889		\$4,500	\$200	\$20,339
Public Works & Engineering - Total	\$140,399	\$91,906		\$35,947	\$24,465	\$292,717
Transit						
Transit Operations						
Bus Purchases	\$11,795	\$33,931		\$42,555		\$88,281
Bus Refurbishments		\$4,231		\$11,632		\$15,863
Bus Shelters/Pads/Stops		\$420				\$420
Fare Collection Equipment		\$5,000				\$5,000
Hurontario Light Rail Transit		\$190			\$1,210	\$1,400
Minor Capital – Transit		\$350				\$350
Transit - Preventative Maintenance		\$763				\$763



	DC Reserve	Tax Based	Debt Based	Subsidies And Grants	Other	Total
Zum Shelter Refurbishments		\$112				\$112
Transit Operations - Total	\$11,795	\$44,997		\$54,187	\$1,210	\$112,189
Transit - Total	\$11,795	\$44,997		\$54,187	\$1,210	\$112,189
Grand Total	\$166,341	\$167.657		\$90,134	\$25,690	\$449,822



Capital Project Descriptions



2021	Brampton Library	CAP PROJ - 3
	Community Services	CAP PROJ - 5
	Corporate Support Services	CAP PROJ - 17
	Fire and Emergency Services	CAP PROJ - 22
	Legislative Services	CAP PROJ - 24
	Planning, Building & Economic Development	CAP PROJ - 25
	Public Works and Engineering	CAP PROJ - 29
	Transit	CAP PROJ - 49
2022	Brampton Library	CAP PROJ - 52
	Community Services	CAP PROJ - 53
	Corporate Support Services	CAP PROJ - 61
	Fire and Emergency Services	CAP PROJ - 64
	Legislative Services	CAP PROJ - 66
	Mayor & Members of Council	CAP PROJ - 67
	Planning, Building & Economic Development	CAP PROJ - 68
	Public Works and Engineering	CAP PROJ - 72
	Transit	CAP PROJ - 95
2023	Brampton Library	CAP PROJ - 98
	Community Services	CAP PROJ - 99
	Corporate Support Services	CAP PROJ - 107
	Fire and Emergency Services	CAP PROJ - 110
	Legislative Services	CAP PROJ - 112
	Planning, Building & Economic Development	CAP PROJ - 113
	Public Works and Engineering	CAP PROJ - 116
	Transit	CAP PROJ - 135

Brampton Public Library

2021 Capital Budget - Project Detail Summaries (\$000s)



Library

Automation Software & Hardware Upgrades - \$100

The Budget supports upgrades to software applications and equipment currently used to support the Library's network system. This includes the Integrated Library Service (ILS) Network & Self-Check-Out Kiosks, and automated material handling equipment to meet a growing public demand.

Proposed	l Funding Sources	
Res#4-Asse	t R&R	\$100
Project	Title / Ward / Location	Amount
216910-001	Software Upgrades / City Wide / All Locations	\$100

Library Book Lockers Pilot - \$100

As the Library looks to expand service, the Library has identified that residents are looking to access materials beyond the hours of automation and could do so with an automated solution. The Book Lockers initiative offers residents extended service hours to pick up materials from the Library during the daily operation of the branch or when the branch has closed its doors for the day. This opportunity builds on Brampton Library's extensive self-service model for lending materials by allowing customers to pick up materials 24/7.

Proposed	Funding Sources	
Res#4-Asset	R&R	\$100
Project	Title / Ward / Location	Amount
216978-001	Book Lockers Pilot	\$100

Library Collection Development - \$700

The funding supports the continued expansion and replacement of the existing collection (books, newspapers, magazines, audiobooks, videos etc) across city-wide branches of the Library to keep the collections current and relevant and to supply newly published materials in various formats to meet the demands of a rapidly growing community. The budget for 2023 includes funds to support collection development for the new City Library.

Proposed	Funding Sources	
Res#4-Asse	t R&R	\$700
Project	Title / Ward / Location	Amount
216900-001	Collection Development / City Wide	\$700

Brampton Public Library

2021 Capital Budget - Project Detail Summaries (\$000s)



Library Furniture Refresh - \$100

Furniture and soft seating across all library branches are well beyond its useful life expectancy for public-use furniture in a busy library environment. The need is to replace the current soft seating with a covered, easily wipeable non-fabric surface, sturdy yet comfortable, easy to get in and out of and able to last 10 years for the enjoyment of our many users. Purchases will be made over a four year period.

Proposed	Funding Sources	
Res#4-Asset	R&R	\$100
Project	Title / Ward / Location	Amount
1 10,000	Title / Ward / Location	Alliount

Library Gore Meadows Makerspace & Space Optimization - \$573

The Brampton Library would like to revise the Library entry space and back office area at Gore Meadows Branch to create a MakerSpace program area and provide additional study space for residents during library hours and for after hours study. The Brampton Library, City of Brampton and Sheridan College created a successful joint initiative called MakerSpace Brampton, that provides residents of all ages the opportunity to explore 3D printing & modeling, robotics and architectural design within the Brampton Library system. MakerSpace provides a hands-on and interactive experience to use tools and materials to develop creative projects. This initiative is very important to the City as it is a leading edge opportunity for residents to receive exposure to new technology and innovation, receiving expert guidance from Library staff and support materials.

Proposed	Funding Sources	
Res#4-Asset	t R&R	\$573
Project	Title / Ward / Location	Amount
216970-001	Gore Meadows Makerspace & Space Optimization	\$573

2021 Capital Budget - Project Detail Summaries (\$000s)



CAA Centre - \$2,115

The City of Brampton funds capital improvements to the CAA Centre based on the criteria of safeguarding the buildings long-term value (preservation of assets), and assisting with operational efficiency (reduction of operating cost).NOTE: Costs for the individual components of this capital project may vary from these estimates and therefore there may be some reallocation of funding between these components.

Proposed	Funding Sources	
Res#4-Asset	R&R	\$2,115
Project	Title / Ward / Location	Amount
205780-003	CAA Centre - Exterior repair and refinishing / Ward 03 / CAA Centre	\$25
215780-001	CAA Centre - Full roof replacement / Ward 03 / CAA Centre	\$1,600
215780-002	CAA Centre - Other 50% of curb and sidewalk replacement / Ward 03 / CAA Centre	\$240
215780-003	CAA Centre - Repair entrance and roof replacement of west side / Ward 03 / CAA Centre	\$250

Parks Maintenance & Forestry Parks-New Development Community Living – Ward 01 - \$1,000

Proposed	Funding Sources	
Res#2-CIL P	arkland	\$1,000
Project	Title / Ward / Location	Amount
216501-001	Community Living - Ward 01	\$1,000

Parks Maintenance & Forestry Parks-New Development Community Living – Ward 02 - \$1,000

Proposed	Funding Sources	
Res#2-CIL P	arkland	\$1,000
Project	Title / Ward / Location	Amount
216502-001	Community Living - Ward 02	\$1,000

Parks Maintenance & Forestry Parks-New Development Community Living – Ward 03 - \$1,000

Proposed	Funding Sources	
Res#2-CIL F	arkland arkland	\$1,000
Project	Title / Ward / Location	Amount
216503-001	Community Living - Ward 03	\$1,000

2021 Capital Budget - Project Detail Summaries (\$000s)



Parks Maintenance & Forestry
Parks-New Development
Community Living – Ward 04 - \$1,000

Proposed	Funding Sources	
Res#2-CIL P	Parkland	\$1,000
Project	Title / Ward / Location	Amount
216504-001	Community Living - Ward 04	\$1,000

Parks Maintenance & Forestry Parks-New Development Community Living – Ward 05 - \$1,000

Proposed Funding Sources			
Res#2-CIL Parkland			
Project	Title / Ward / Location	Amount	
216505-001	Community Living - Ward 05	\$1,000	

Parks Maintenance & Forestry Parks-New Development Community Living – Ward 06 - \$1,000

Proposed	Funding Sources	
Res#2-CIL Parkland		\$1,000
Project	Title / Ward / Location	Amount
216506-001	Community Living - Ward 06	\$1,000

Parks Maintenance & Forestry Parks-New Development Community Living – Ward 07 - \$1,000

Proposed	Funding Sources	
Res#2-CIL Parkland		\$1,000
Project	Title / Ward / Location	Amount
216507-001	Community Living - Ward 07	\$1,000

2021 Capital Budget - Project Detail Summaries (\$000s)



Parks Maintenance & Forestry
Parks-New Development
Community Living – Ward 08 - \$1,000

Proposed Funding Sources		
Res#2-CIL Parkland		\$1,000
Project	Title / Ward / Location	Amount
216508-001	Community Living - Ward 08	\$1,000

Parks Maintenance & Forestry Parks-New Development Community Living – Ward 09 - \$1,000

Proposed	Funding Sources	
Res#2-CIL P	arkland	\$1,000
Project	Title / Ward / Location	Amount
216509-001	Community Living - Ward 09	\$1,000

Parks Maintenance & Forestry Parks-New Development Community Living – Ward 10 - \$1,000

Proposed	Funding Sources	
Res#2-CIL Parkland		\$1,000
Project	Title / Ward / Location	Amount
216510-001	Community Living - Ward 10	\$1,000

Parks Maintenance & Forestry Parks-New Development Gore Meadows Fieldhouse & Ancillary Buildings - \$5,950

This project is to align with the field developments (Soccer, Cricket and Tennis) proposed at Gore Meadows to provide public washrooms, shaded covered structures and concessions.

Funding Sources	
Dev Chg Reserves)	\$5,950
Title / Ward / Location	Amount
Gore Meadows Fieldhouse & Ancillary Buildings - Construction / Ward 10	\$5,950
	Funding Sources Dev Chg Reserves) Title / Ward / Location Gore Meadows Fieldhouse & Ancillary Buildings - Construction / Ward 10

2021 Capital Budget - Project Detail Summaries (\$000s)



Parks Maintenance & Forestry Parks-Outdoor Assets Emerald Ash Borer - \$1,703

Emerald Ash Borer Program - This program was introduced to resolve the conflict regarding dying Ash trees across the city by the Emerald Ash Borer. The Emerald Ash Borer (EAB) is a highly destructive invasive (non-native) insect which feeds exclusively on ash trees. While the EAB poses no risk to human health, this beetle is an invasive alien species and poses a significant threat to our urban forest. The Emerald Ash Borer Program addresses the removal of Ash Tree's/stumping and replacement trees throughout the City.

NOTE: Costs for the individual components of this capital project may vary from these estimates and therefore there may be some reallocation of funding between these components.

Proposed Funding Sources		
Res#4-Asset R&R		\$1,703
Project	Title / Ward / Location	Amount
216600-002	Emerald Ash Borer Program / City Wide / City Wide	\$1,703

Parks Maintenance & Forestry Parks-Outdoor Assets Engineering and Parkland Studies - \$350

These studies will support recommendations in the Parks and Recreation Master Plan and Vision 2040. They will include due diligence investigations to inform parkland, open space and recreational trail development projects. Public engagement, concept development, detailed design and cost estimating are examples of the activities that will be conducted for projects such as the Siemens property, Credit Valley Trail and joint use opportunities with school boards and conservation authorities.

Proposed	Proposed Funding Sources		
Growth Studies & Other (Dev Chg Reserves)			
Project	Title / Ward / Location	Amount	
214150-001	Various Studies / City Wide / Various	\$350	

2021 Capital Budget - Project Detail Summaries (\$000s)



Parks Maintenance & Forestry Parks-Outdoor Assets Minor Capital - \$50

Minor Capital projects are for relatively small expenditures that do not fit into any unique capital project, but do meet the tangible capital asset eligibility criteria and must be capitalized and depreciated. They may be planned or unexpected expenditures and as a result are grouped into one project to provide flexibility in funding each department's unique operational needs.

NOTE: Costs for the individual components of this capital project may vary from these estimates and therefore there may be some reallocation of funding between these components.

Proposed	Funding Sources	
Res#4-Asse	t R&R	\$50
Project	Title / Ward / Location	Amount
215499-001	Equipment / City Wide / Various locations	\$50

Parks Maintenance & Forestry Parks-Outdoor Assets Neighbourhood Parks - \$75

The construction of new Development Charges-funded neighbourhood parks up to 5 acres in size typically includes playgrounds, lit walkways, trees, and benches. Additional features such as splash pads, multi-purpose courts, and/or skateboarding facilities will be included where park size permits, and shade structures will be included up to our Development Charges funding limit of one structure for every two parks.

Proposed	Funding Sources	
Recreation (Dev Chg Reserves)	\$75
Project	Title / Ward / Location	Amount
215860-001	Staff Recoveries / City Wide / Various	\$75

2021 Capital Budget - Project Detail Summaries (\$000s)



Parks Maintenance & Forestry Parks-Outdoor Assets New Capital Development - \$19,479

Major capital replacement projects to maintain our assets in good state repair. These park asset replacements are prioritized through condition assessments, service repairs, lifecycle, usage and neighbourhood/community needs.

NOTE: Costs for the individual components of this capital project may vary from these estimates and therefore there may be some reallocation of funding between these components.

Proposed	Funding Sources	
Recreation (I	Dev Chg Reserves)	\$17,950
Res#4-Asset	R&R	\$1,529
Project	Title / Ward / Location	Amount
205865-026	CAA Cricket Improvements / Ward 03 / CAA Centre	\$629
215865-001	Construction - Gore Meadows - Outdoor / Ward 10 / Gore Meadows Community Park	\$5,000
215865-002	Design - 9 fields - PRMP Recommendation #50 / City Wide / Rectangular Fields	\$100
215865-003	Design - Facility Relocation - PRMP Recommendation #54 / City Wide / Various	\$100
215865-004	Safety Bollards and Barricades - City Wides / City Wide / Various locations	\$100
215865-005	Shade Structure Program / City Wide / Various locations	\$250
215865-006	Tennis / Multi Purpose Court / City Wide / Various locations	\$100
215865-007	Lawn Bowling Carpert Replacement - FCCC / Ward 04 / FCCC	\$200
215865-008	Construction - Inderheights / Ward 02 / Inderheights Park	\$1,000
215865-009	Construction - Activity Hub - Sesquicentennial Park / Ward 09 / Sesquicentennial Park	\$2,250
215865-010	Eldorado Park Improvements / Ward 04 / Eldorado Park	\$6,500
215865-011	Field Hockey - Construction / Ward 06 / West End	\$500
215865-012	Construction - Torbram/Sandalwood Park / Ward 10 / Torbram/Sandalwood Park	\$2,500
215865-013	Community Gardens / Ward 07 / Various locations	\$250

Parks Maintenance & Forestry Parks-Outdoor Assets Parkland Over-Dedication - \$2,500

Projected parkland over-dedication that will require compensation when plan registers.

Proposed	Funding Sources	
Res#2-CIL P	arkland	\$2,500
Project	Title / Ward / Location	Amount
216760-001	Park Land Over Dedication & Opportunity Purchases / City Wide / City Wide	\$2,500

2021 Capital Budget - Project Detail Summaries (\$000s)



Parks Maintenance & Forestry Parks-Outdoor Assets Parks - Preventative Maintenance - \$1,167

Contracted services provided by external organizations for the regular maintenance e.g. monthly servicing, regular inspections/servicing and hardware maintenance.

Proposed	Funding Sources	
Res#4-Asset	R&R	\$1,167
Project	Title / Ward / Location	Amount
215998-100	PM - Parks - Capital Design & Construction / City Wide / City-Wide	\$9
215998-110	PM - Parks - Horticulture, Forestry & Cemetery / City Wide / City-Wide	\$5
215998-120	PM - Parks - Parks Maintenance / City Wide / City-Wide	\$35
215998-130	PM - Parks - Parks Director / City Wide / City-Wide	\$1
215998-200	PM - Performing Arts / City Wide / City-Wide	\$138
215998-300	PM - Recreation - Recreation East - Brampton Soccer Centre / Ward 09 / Brampton Soccer Centre Family	\$45
215998-310	PM - Recreation - Recreation East - Chinguacousy Park / Ward 07 / Chinguacousy Park Family	\$83
215998-320	PM - Recreation - Recreation East - Earnscliffe / Ward 07 / Earnscliffe Family	\$86
215998-330	PM - Recreation - Recreation East - Gore Meadows / Ward 10 / Gore Meadows Family	\$134
215998-340	PM - Recreation - Recreation East - Howden / Ward 07 / Howden Family	\$50
215998-350	PM - Recreation - Recreation East - Wellness Centre / Ward 09 / Wellness Centre Family	\$68
215998-400	PM - Recreation - Recreation West - Cassie Campbell / Ward 06 / Cassie Campbell Family	\$100
215998-410	PM - Recreation - Recreation West - Century Gardens / Ward 01 / Century Gardens Family	\$81
215998-420	PM - Recreation - Recreation West - Chris Gibson / Ward 01 / Chris Gibson Family	\$93
215998-430	PM - Recreation - Recreation West - FCCC / Ward 04 / FCCC Family	\$51
215998-440	PM - Recreation - Recreation West - Heart Lake / Ward 02 / Heart Lake Family	\$36
215998-450	PM - Recreation - Recreation West - Memorial Arena / Ward 03 / Memorial Arena Family	\$46
215998-460	PM - Recreation - Recreation West - South Fletchers Sportsplex / Ward 04 / South Fletchers Sportsplex Family	\$106

2021 Capital Budget - Project Detail Summaries (\$000s)



Parks Maintenance & Forestry Parks-Outdoor Assets Playground Repair & Replacement - \$1,840

Annual Repair & Replacement Program of retired Playgrounds

Proposed Funding Sources		
Res#4-Asset	Res#4-Asset R&R	
Project	Title / Ward / Location	Amount
215420-001	Playground Replacement - Lake Louise / Ward 05 / Lake Louise	\$240
215420-002	Playground Replacement - Mosswood / Ward 03 / Mosswood	\$180
215420-003	Playground Replacement - Dafoe Park / Ward 04 / Dafoe Park	\$180
215420-004	Playground Replacement - Snow Cap / Ward 10 / Snow Cap	\$180
215420-005	Playground Surfacing / City Wide / Various locations	\$20
215420-006	Playground Replacement - James William Hewson / Ward 09 / James William Hewson	\$240
215420-007	Playground Replacement - Great Lakes / Ward 09 / Great Lakes	\$240
215420-008	Playground Replacement - Brighton / Ward 02 / Brighton	\$120
215420-009	Playground Replacement - Mckinney / Ward 06 / Mckinney	\$240
215420-012	Playground Replacement - JP Hutton Park / Ward 06 / JP Hutton Park	\$200

2021 Capital Budget - Project Detail Summaries (\$000s)



Parks Maintenance & Forestry Parks-Outdoor Assets Recreation Trail Repair & Replacement - \$1,300

Annual Repair & Replacement Program of Parks Pathways and Walkways

NOTE: Costs for the individual components of this capital project may vary from these estimates and therefore there may be some reallocation of funding between these components.

Proposed	Funding Sources	
Res#4-Asset	R&R	\$1,300
Project	Title / Ward / Location	Amount
215941-001	Pathway/Walkway Replacement - Contingency / City Wide / Various locations	\$50
215941-002	Pathway/Walkway Replacement - Lakelands Park / Ward 01 / Lakelands Park	\$125
215941-003	Pathway/Walkway Replacement - Bloore Pond / Ward 09 / Bloore Pond	\$125
215941-004	Pathway/Walkway Replacement - Ashurst Park / Ward 01 / Ashurst Park	\$125
215941-005	Pathway/Walkway Replacement - Bellini Valley / Ward 10 / Bellini Valley	\$125
215941-006	Pathway/Walkway Replacement - Berkshire Parkette / Ward 02 / Berkshire Parkette	\$125
215941-007	Pathway/Walkway Replacement - Brookbank Parkette / Ward 02 / Brookbank Parkette	\$125
215941-008	Pathway/Walkway Replacement - Centennial Park / Ward 03 / Centennial Park	\$125
215941-009	Pathway/Walkway Replacement - Fanshawe Parkette / Ward 02 / Fanshawe Parkette	\$125
215941-010	Pathway/Walkway Replacement - Glenforest Park North / Ward 08 / Glenforest Park North	\$125
215941-011	Pathway/Walkway Replacement - Glenforest Park South / Ward 08 / Glenforest Park South	\$125

Parks Maintenance & Forestry Parks-Outdoor Assets Sportsfield Repair & Replacement - \$850

Annual Repair & Replacement Program of Sportsfields

Proposed	Proposed Funding Sources		
Res#4-Asset	t R&R	\$850	
Project	Title / Ward / Location	Amount	
215893-001	Sportsfield - Repair and Replacement / City Wide / Various locations	\$500	
215893-002	Sports Field Lighting / City Wide / Various locations	\$100	
215893-003	Soccer Field - Goal Posts and Nets / City Wide / Various locations	\$25	
215893-004	Players Benches and Pads / City Wide / Various locations	\$25	
215893-005	Fencing - Sports Field, Backstops and General barriers / City Wide / Various locations	\$50	
215893-006	Irrigation / City Wide / Various locations	\$80	
215893-007	Cricket Wicket / City Wide / Various locations	\$70	

2021 Capital Budget - Project Detail Summaries (\$000s)



Parks Maintenance & Forestry Parks-Outdoor Assets Valleyland Development - \$775

Valleyland development includes all Development Charge-funded work associated with the design and installation of pathways within valleys, channels, woodlots, and other passive areas, including remedial planting, signage, and furniture. When warranted and permissible, these pathways may also include lighting and pedestrian bridges. The long-term Valleyland Renaturalization Program also appears under this heading.

NOTE: Costs for the individual components of this capital project may vary from these estimates and therefore there may be some reallocation of funding between these components.

Proposed Funding Sources		
Recreation (I	Dev Chg Reserves)	\$775
Project	Title / Ward / Location	Amount
216000-001	Staff Recoveries / City Wide / Various	\$25
216000-002	Valleyland Development - Valleyland Renaturalization Phase 18 / City Wide / Various	\$750

Parks Maintenance & Forestry Parks-Outdoor Assets Wayfinding & Signage Program (Outdoors) - \$100

This program has already seen the development of standards for signage that will aid the citizen in finding outdoor (and indoor) recreational facilities and parks, as well as features in the Downtown. The pilot implementation of the signage program has allowed us to refine our standards, with the result being consistent, meaningful, and easy to read directional signage in parks and along pathways city-wide.

Proposed	d Funding Sources	
Recreation ((Dev Chg Reserves)	\$100
Project	Title / Ward / Location	Amount

2021 Capital Budget - Project Detail Summaries (\$000s)



Performing Arts Performing Arts Initiatives - \$350

Performing Arts Initiatives that include furniture, fixtures, equipment and other minor capital items. NOTE: Costs for the individual components of this capital project may vary from these estimates and therefore there may be some reallocation of funding between these components.

Proposed Res#4-Asset	Funding Sources R&R	\$350
Project	Title / Ward / Location	Amount
216810-001	Technical Equipment & Infrastructure Preservation and Upgrade (Lifecycle Management) / Ward 01 / Rose Theatre	\$250
216810-002	Outdoor FF&E Churn / Ward 01 / Rose Theatre	\$50
216810-003	Performing Arts Strategy / City Wide	\$50

Realty Services Land Acquisition & Preliminary Due Diligence - \$4,280

These funds are for the due diligence relating to property acquisition and disposal opportunities, as well as land acquisitions for capital projects.

NOTE: Costs for the individual components of this capital project may vary from these estimates and therefore there may be some reallocation of funding between these components.

Proposed	d Funding Sources	
Res#4-Asse	et R&R	\$4,280
Project	Title / Ward / Location	Amount
211542-S	Land Acquisitions & Preliminary Due Diligence / City Wide / Various Locations	\$4,280

Recreation Accessible Baseball Diamond - \$75

Funding for the Field of Dreams Accessible Diamond at Williams Parkway Senior Public School in partnership with the Peel District School Board and the Challenger Baseball organizations, to accommodate Challenger athletes for league and tournament play at a truly accessible ball diamond.NOTE: Costs for the individual components of this capital project may vary from these estimates and therefore there may be some reallocation of funding between these components.

Proposed	Funding Sources	
Res#4-Asset	t R&R	\$75
Project	Title / Ward / Location	Amount
205894-001	Williams Parkway Senior Public School / Ward 07 / Williams Parkway Senior Public School, 1285 Williams Pkwy, Brampton, ON L6S 3J8	\$75

2021 Capital Budget - Project Detail Summaries (\$000s)



Recreation

Recreation - Miscellaneous Initiatives - \$1,495

Miscellaneous Initiatives that include furniture, fixtures, equipment and other minor capital items.NOTE: Costs for the individual components of this capital project may vary from these estimates and therefore there may be some reallocation of funding between these components.

Proposed	Funding Sources	
Growth Stud	ies & Other (Dev Chg Reserves)	\$75
Recreation (I	Dev Chg Reserves)	\$185
Res#4-Asset	R&R	\$1,235
Project	Title / Ward / Location	Amount
195560-014	Furniture, Fixtures & Equipment (New) TOP UP / Ward 08 / Riverstone	\$110
215560-001	Fitness Equipment Replacement Program / City Wide / City Wide	\$150
215560-002	Facility Furniture & Fixtures Replacement Program / City Wide / City Wide	\$200
215560-003	Housekeeping Equipment Replacement Program / City Wide / City Wide	\$150
215560-004	Gymnastics Equipment Replacement / Ward 03 / Ken Giles Recreation Centre	\$70
215560-006	Recreation Strategies & Studies / City Wide / City Wide	\$150
215560-008	Concession Equipment Replacement Program / City Wide / City Wide	\$50
215560-011	Sports Equipment Replacement Program / City Wide / City Wide	\$50
215560-012	Aquatic Equipment Replacement Program / City Wide / City Wide	\$50
215560-015	Lacrosse Indoor Turf Replacement / Ward 03 / Memorial Arena	\$220
215560-017	Eyewash/Shower Stations / City Wide / City Wide	\$80
215560-022	Furniture, Fixtures & Equipment (New) / Ward 01 / Central Peel School	\$75
215560-023	Repairs to Eldorado Park's Outdoor Pool / Ward 04 / Eldorado Park	\$30
215560-024	Sports Equipment Replacement Program (Brampton Curling Club) / Ward 03 / Brampton Curling Club	\$60
215560-099	Miscellaneous Initiatives / City Wide / City Wide	\$50

2021 Capital Budget - Project Detail Summaries (\$000s)



Corporate Support Services Corporate Support Services - Preventative Maintenance - \$853

Contracted services provided by external organizations for the regular maintenance e.g. monthly servicing, regular inspections/servicing and hardware maintenance.

Proposed	Funding Sources	
Res#4-Asse	t R&R	\$853
Project	Title / Ward / Location	Amount
211998-001	Preventative Maintenance	\$853

2021 Capital Budget - Project Detail Summaries (\$000s)



Digital Innovation & IT Business Systems & Corporate Technology Program Corporate Technology Program - \$7,248

This Program manages and maintains the corporate business systems and technologies that support internal business units operations, programs and services, including:

- a. ERP (Financials and HR) systems;
- b. Asset Management systems;
- c. Recreation and Point of Sale Systems;
- d. Council administrative and election systems;
- e. Courts, legal and audit systems;
- f. Email and unified messaging and collaboration tools;
- g. Mobile workforce and user productivity tools;
- h. Business Intelligence, Integration, workflow and Reporting systems;
- i. Any other internal facing applications and systems;
- j. Permits in Business Systems

Individual projects are identified as activities under this program. The funding and time estimates may be subject to change as determined by corporate priorities, business drivers and market conditions.

Proposed Funding Sources	
Res#25-Municipal Elections	\$256
Res#4-Asset R&R	\$6,734
Res#93-Building Rate Stabilization	\$258
Project Title / Ward / Location	Amount
211480-011 Enforcement Mobile Technology / Various	\$96
211480-012 Corporate Time, Attendance and Scheduling Project (TAS) / City Wide / Various \$2,513
211480-013 ERP Transformation Planning Project (ETP) / City Wide /	/arious \$1,130
211480-022 mobilNSPECT - Building / Various	\$188
211480-035 Occupational Health & Safety Management Solution / City	Wide / Various \$760
211480-081 mobilNSPECT - Fire / Various	\$112
211480-082 Remote Video Courtroom (X6 Courtroom) / Various	\$38
211480-083 2022 Election - Paper Ballot Tabulation / Various	\$256
211480-085 eScribe Phase 2 / Various	\$96
211480-086 eScribe Hardware for Council/Mayor / Various	\$25
211480-087 City Clerk Front Desk Implementation / Various	\$61
211480-088 Web Chameleon / Various	\$22
211480-089 GIS Route Optimization for Winter Maintenance/Grass Cu	tting/Other Activities / Various \$160
211480-090 Security Guard Equipment / Various	\$135
211480-091 Email Management System - Service Brampton / Various	\$392
211480-092 Remote "At Home" Agent / Various	\$220
211480-093 Workforce Management/Quality Assurance Software / Var	ious \$447
211480-094 Al Chatbot/Online Chat / Various	\$158
211480-095 Animal Services Front Desk / Various	\$59
211480-096 Digital Asset Management Solution / Various	\$93
211480-097 BRIMS Top Up / Various	\$217
211480-098 Business Intelligence - Building	\$70

2021 Capital Budget - Project Detail Summaries (\$000s)



Digital Innovation & IT Core Infrastructure Program Core Technologies Program - \$4,469

This program manages and maintains the core technology infrastructure that support the city-wide operations, programs and services to citizens and staff, including:

- a. Servers, Storage and backup systems;
- b. Data Centre(s) and computing rooms and systems;
- c. Cloud hosting and management resources;
- d. Local and public networks, telecommunication, Wireless, Radio and cable connectivity;
- e. Access management, Information and cyber security systems;
- f. User computing, smartphones, printers, point of sale and related devices and peripherals;
- g. Any other IT Infrastructure systems and tools;
- h. System monitoring and alerting;
- i. AV Services (Council Chambers & Committee Live Streaming, Smart Boardroom Booking System, Digital Displays, Way Finding, etc.).

Individual projects are identified as activities under this program. The funding and time estimates may be subject to change as determined by corporate priorities, business drivers and market conditions.

Proposed Funding Sources		
Res#4-Asset	R&R	\$4,469
Project	Title / Ward / Location	Amount
211427-002	IT Data Centre & Cloud Technology / City Wide / Various	\$1,200
211427-003	IT Core Data and Voice Communications Technology / City Wide / Various	\$519
211427-004	IT Staff Recoveries & Professional Services / City Wide / Various	\$600
211427-005	IT Desktop Technology Refresh / City Wide / Various	\$1,150
211427-006	IT Data Centre Management / City Wide / Various	\$250
211427-009	IT Security / City Wide / Various	\$300
211427-099	Additional Technology Requirements (MC) / City Wide / Various	\$450

Finance

Corporate Asset Management - \$500

Continue to implement the City's Corporate Asset Management Plan roadmap to meet both legislated requirements and to provide information and tools for effective business decision making. Funding is required for consulting services to: (a) Develop procedures/policies on data management, risk management and levels of service; (b) Further refine the annual State of Local Infrastructure Report card to enable decision makers to prioritize investments; (c) Develop asset management plans for services such as roads, bridges, transit, stormwater, facilities to comply with the legislation and to bring accuracy to the infrastructure gaps; (d) Complete additional capital asset inventory and condition analysis

Proposed Funding Sources		
Res#4-Asset	t R&R	\$500
Project	Title / Ward / Location	Amount
211075-001	Corporate Asset Management / City Wide / Various	\$250
211075-002	CAM Consulting / City Wide / Various	\$250



2021 Capital Budget - Project Detail Summaries (\$000s)



Finance Minor Capital - Corporate Wide - \$219

Minor Capital projects are for relatively small expenditures that do not fit into any unique capital project, but do meet the tangible capital asset eligibility criteria and must be capitalized and depreciated. They may be planned or unexpected expenditures and as a result are grouped into one project to provide flexibility in funding each department's unique operational needs.

Proposed Funding Sources			
Res#4-Asset R&R			
Res#93-Building Rate Stabilization			
Project	Title / Ward / Location	Amount	
211098-001	Minor Capital - Finance / City Wide / City Hall	\$5	
211098-002	Minor Capital - Purchasing / City Wide / City Hall	\$5	
211098-003	Minor Capital - Legal / City Wide / City Hall	\$5	
211098-004	Minor Capital - Court Administration / City Wide / City Hall	\$5	
211098-005	Minor Capital - Corporate Services / City Wide / City Hall	\$5	
211098-006	Minor Capital - Enforcement / City Wide / City Hall	\$5	
211098-011	Minor Capital - Animal Services / City Wide / City Hall	\$5	
211098-012	Minor Capital - Building Design & Construction / City Wide / City Hall	\$5	
211098-013	Minor Capital - Community Services / City Wide / City Hall	\$4	
211098-014	Minor Capital - Facilities Operations & Maintenance / City Wide / City Hall	\$5	
211098-015	Minor Capital - Realty Services / City Wide / City Hall	\$3	
211098-016	Minor Capital - Recreation / City Wide / City Hall	\$7	
211098-017	Minor Capital - Service Brampton / City Wide / City Hall	\$3	
211098-018	Minor Capital - Building / City Wide / City Hall	\$15	
211098-019	Minor Capital - Performing Arts / City Wide / City Hall	\$5	
211098-020	Minor Capital - Economic Development / City Wide / City Hall	\$10	
211098-021	Minor Capital - Corporate Projects, Policy & Liaison / City Wide / City Hall	\$2	
211098-022	Minor Capital - Risk & Insurance / City Wide / City Hall	\$10	
211098-030	Minor Capital - CAO / City Wide / City Hall	\$2	
211098-031	Minor Capital - City Clerk / City Wide / City Hall	\$4	
211098-033	Minor Capital - Human Resources / City Wide / City Hall	\$14	
211098-034	Minor Capital - Internal Audit / City Wide / City Hall	\$2	
211098-035	Minor Capital - Organizational Performance & Strategy / City Wide / City Hall	\$2	
211098-037	Minor Capital - Strategic Communications / City Wide / City Hall	\$23	
211098-041	Minor Capital - Planning / City Wide / City Hall	\$30	
211098-042	Minor Capital - Capital Works / City Wide / City Hall	\$10	
211098-043	Minor Capital - Environment and Development Engineering / City Wide / City Hall	\$10	
211098-044	Minor Capital - Parks / City Wide / City Hall	\$8	
211098-045	Minor Capital - Road Maintenance, Operations & Fleet / City Wide / City Hall	\$10	

2021 Capital Budget - Project Detail Summaries (\$000s)



Strategic Communications, Culture & Events Events, Tourism & Culture Nurturing Neighbourhoods Program - \$120

In May 2018, Brampton City Council endorsed the Brampton 2040 Vision: Living the Mosaic. Vision 3: "Neighbourhoods", Action #3-1 recommended a "Complete Neighbourhood Audit" (hereto referred as the "Nurturing Neighbourhoods Program") to "systematically update and revitalize existing neighbourhoods to ensure the full provisions for comfortable, sustainable living". The aim is to connect residents to resources and encourage community participation to help shape and enhance their neighbourhoods.

Proposed	Funding Sources	
Res#4-Asset	t R&R	\$120
Project	Title / Ward / Location	Amount
217600-001	Nurturing Neighbourhoods Program / City Wide	\$120

Fire & Emergency Services

2021 Capital Budget - Project Detail Summaries (\$000s)



Fire & Emergency Services Community Safety Program Enhancement - \$100

This project will be used to fund a one-year contract position to gather data and develop a framework to monitor the implementation of Peel Region's Community Safety and Wellbeing Plan using a Brampton specific lens. In addition, this position will work closely with the current Community Safety Advisor to provide support and research for items arising out of the Community Safety Advisory Committee and assist with the development and implementation of City of Brampton led community safety initiatives.

Proposed	Funding Sources	
Res#4-Asset R&R		\$100
Project	Title / Ward / Location	Amount
212112-001	Community Safety Program Enhancement / City Wide	\$100

Fire & Emergency Services Fire Fighting Equipment - \$400

The replacement of bunker gear, helmets, nozzles, hoses, cylinders and other equipment. The NFPA standards dictate that protective clothing needs to be replaced every 10-years. Every Fire Fighter has 2-sets, thereby requiring one set to be replaced every 5-years. All other equipment will require replacement due to unreliability and additional legislative requirements.

Proposed	Funding Sources	
Res#4-Asset	t R&R	\$400
Project	Title / Ward / Location	Amount
212460-001	Fire Fighting Equipment / City Wide / City Wide	\$400

Fire & Emergency Services Fire Miscellaneous Initiatives - \$395

Miscellaneous initiatives including station furniture, fixtures, equipment, medical equipment, fitness equipment and minor capital.

Proposed	Funding Sources	
Res#4-Asset	t R&R	\$395
Project	Title / Ward / Location	Amount
212110-001	Fire Miscellaneous Initiatives / City Wide / City Wide	\$395

Fire & Emergency Services

2021 Capital Budget - Project Detail Summaries (\$000s)



Fire & Emergency Services Growth Vehicles - \$50

Growth vehicles to accommodate new staff requests for the Fire and Emergency Services department.

NOTE: Costs for the individual components of this capital project may vary from these estimates and therefore there may be some reallocation of funding between these components.

Proposed	Funding Sources	
Res#4-Asset	R&R	\$50
Project	Title / Ward / Location	Amount

Fire & Emergency Services Vehicle Replacement - \$1,490

Replacement of various Fire Department vehicles as per replacement lifecycle program (5 year replacement for District Chief vehicles, 8 year replacement for staff vehicles, and 12 year replacement for pumpers/aerials).

Proposed Funding Sources Res#4-Asset R&R \$		
Project	Title / Ward / Location	Amount
212310-001	C-221, C-222 / City Wide / City Wide	\$90
212310-002	Technical Rescue-202 / City Wide / City Wide	\$1,000
212310-003	C-264 / City Wide / City Wide	\$65
212310-004	C-218, C-219, C-220, C-226, C-227, C-228 / City Wide / City Wide	\$270
212310-005	C-281 / City Wide / City Wide	\$65

Legislative Services

2021 Capital Budget - Project Detail Summaries (\$000s)



Animal Services Animal Services - Miscellaneous Initiatives - \$35

Miscellaneous Initiatives that include furniture, fixtures, equipment and other minor capital items.

Proposed	Funding Sources	
Res#4-Asse	t R&R	\$35
Project	Title / Ward / Location	Amount
	Animal Services - Miscellaneous Initiatives / Ward 08 / 475 Chrysler Drive	\$35

Enforcement & By-law Services Minor Capital – Enforcement - \$40

Proposed Funding Sources Res#4-Asset R&R \$4		
		\$40
Project	Title / Ward / Location	Amount
211193-099	Enforcement Minor Capital	\$40

2021 Capital Budget - Project Detail Summaries (\$000s)



Economic Development Algoma University Expansion - \$2,400

Algoma University is expanding its footprint and course offerings in downtown Brampton. The next phase of Algoma's expansion will bring the student yield from 500 to 1000 + students and will create an additional 10,000 sq.ft. of classroom, student and office administration space.

In support of the expansion the City agreed to contribute up to \$7.3 million over three years, which will lead to course offerings in Community Economic and Social Development, Computer Science and Psychology.

Proposed	Funding Sources	
Res#100-Le	gacy Fund	\$2,400
Project	Title / Ward / Location	Amount
207829-001	Algoma University Expansion / Downtown	\$2,400

Economic Development B-Hive - \$2,100

Located at 8 Nelson Street, the international soft-landing space will be the first of its kind in Brampton and reflective of the growing strategic vision for the city. The space will be an incubator where international entrepreneurs can connect, collaborate and share experiences related to starting their new business in Canada, with direct access to all of the amenities and services readily available within the Brampton Innovation District. Through the Start Up Visa program, they will be provided with programming and mentorship through the City's partner, the Toronto Business Development Centre.

Proposed	Funding Sources	
Res#4-Asse	t R&R	\$2,100
Project	Title / Ward / Location	Amount
_	B-Hive	\$2,100

Economic Development Cybersecure Catalyst - \$1,300

Located in downtown Brampton, the Rogers Cybersecure Catalyst is a not-for-profit organization, owned and operated by Ryerson University with substantial connections to the university's faculty and students. The Catalyst has a broad mandate to empower Canadians and Canadian businesses through training, research and education in cybersecurity.

The Catalyst will convene leaders from industry, government and academia to share best practices and develop strategy in an environment of open collaboration and cooperation. This partnership between industry, government and academia signals a strong commitment to collaborate to tackle the challenges and seize the opportunities in cybersecurity.

The City of Brampton will provide support for the Catalyst's programming, including the physical establishment of the Catalyst's training centre, commercial accelerator, and simulated security operations centre.

Proposed	Funding Sources	
Res#100-Leg	gacy Fund	\$1,300
Project	Title / Ward / Location	Amount
191206-001	Cybersecure Catalyst / Downtown	\$1,300

2021 Capital Budget - Project Detail Summaries (\$000s)



Policy Planning Bram West North Area Study - \$150

The Bram West North Area Study will inform a review and update to the existing policies and land use designations in north portion of Secondary Plan 40(a). This study will be informed by new legislation and Provincial direction, such as the refined GTA West Corridor. As well as, the recommendation in the Brampton 2040 Vision to develop a Town Centre in this area. Major inputs to this Study include: a review of environmental conditions and stormwater locations, the development of a road network that syncs with the Bram West Extension (subject to a separate EA process) and, a land use concept that revisits the upscale executive housing policies which presently apply

Funding Sources	
Growth Studies & Other (Dev Chg Reserves)	
R&R	\$75
Title / Ward / Location	Amount
Bram West North Area Study	\$150
i	R&R

Policy Planning Departmental Renewal - \$250

The Department Renewal project will review the service delivery model in the Planning and Development Services Department with a focus on making improvements on how services are delivered to the residents of Brampton and in order to meet response times for reviewing development applications. The project includes assessing the "current" state of the department, recommending improvements to structural alignment and resource allocation, developing an implementation/transition plan from the "current" state" to the "future" state, and benchmarking the department's resources relative to similar departments in other municipalities. Reviewing and recommending improvements to the organizational culture and work practices of the department are also included as part of the project. In summation, this project will reengineer business processes to find efficiencies and evolve the Department Review from a process improvement project to a continuous improvement program integrated into day-to-day activities.

Proposed	Funding Sources	
Res#4-Asset	R&R	\$250
Project	Title / Ward / Location	Amount
217004-001	Departmental Renewal	\$250

Policy Planning Downtown Plan - \$200

The Integrated Downtown Plan will address the Brampton 2040 Vision's call for Downtown Brampton to be transformed through infrastructure upgrades, urban design, land use, and programming interventions that build on the centre's character as an economic driver, regional cultural hub and an emerging innovation district. For the 2018-2022 Term of Council, it is a Priority to Unlock Downtown. This includes improving livability and prosperity of the Downtown by focusing on local employment opportunities, neighbourhood services, programs, quality public spaces, and co-ordinating the range of active capital projects underway in the Downtown

Proposed	Funding Sources	
Growth Stud	ies & Other (Dev Chg Reserves)	\$100
Res#4-Asse	t R&R	\$100
Project	Title / Ward / Location	Amount
217820-001	Downtown Plan	\$200

2021 Capital Budget - Project Detail Summaries (\$000s)



Policy Planning Heritage Heights Studies - \$960

Project relates to the development of the secondary plan for Huttonville North and Mouth Pleasant West, collectively referred to as the "Heritage Heights Community." This includes resources for the process, technical studies, consultation, concept plans and planning.

Proposed	Funding Sources	
Res#4-Asset	R&R	\$960
Drainat		
Project	Title / Ward / Location	Amount

Policy Planning Official Plan Review - \$350

The Official Plan Review required by Provincial legislation will focus on areas such as office strategy, employments lands, retail, transportation, heritage, intensification corridors and complete communities. Funding will be required for retaining consultants as required and two contract positions to support this comprehensive undertaking

Proposed	Funding Sources	
Growth Stud	ies & Other (Dev Chg Reserves)	\$158
Res#4-Asset	t R&R	\$192
Project	Title / Ward / Location	Amount
217400-001	Official Plan Review / City Wide	\$350

Policy Planning Studies - \$600

City-wide strategy and action-plan including goals and targets on transforming the City into an age-friendly community and addressing Brampton's current state of housing affordability, including a policy review, assessment of affordable housing tools, and development of draft OP policies. Also undertaking a comprehensive review of the Village of Churchville Heritage Conservation District Plan and to provide recommendations for updating its guidelines following best practices, emerging trends and conformity with recognized heritage protocols and standards.

Proposed	Funding Sources	
Growth Studies & Other (Dev Chg Reserves)		\$175
Res#4-Asset	t R&R	\$425
Project	Title / Ward / Location	Amount
217003-001	Designated MTSA Integrated Plans / City Wide	\$350
217003-002	Brampton Heritage Register Review / City Wide	\$100
217003-004	Cultural Heritage Master Plan / City Wide	\$150

2021 Capital Budget - Project Detail Summaries (\$000s)



Policy Planning Public Realm Implementation Plan - \$200

Drawings and procedure templates for implementing public realm improvements within Uptown, Downtown, and Queen Street precincts. Key components include "Street for People and Vision Zero Pedestrian Realm Design" - urban planting, street furniture, lighting, way-finding; "Age-friendly Urban Public Spaces Design" - design for four seasons use, accessibility and 24-hour safe environment; "Urban Greenway Cognitive Friendly Design" - trail-heads, look-outs, boardwalks, nature interface; "Public Art and Place-Making Design" - design for animating and culturally distinct environments

Proposed	l Funding Sources	
Growth Stud	lies & Other (Dev Chg Reserves)	\$100
Res#4-Asse	t R&R	\$100
Project	Title / Ward / Location	Amount
217941-001	Public Realm Implementation Plan	\$200

Policy Planning Queen Street Development Permit Implementation - \$100

Technical Studies required to take the Queen Street Precinct Plan work through detailed technical analysis and enable the Development Permit System (Community Permit System).

Proposed	Funding Sources	
Growth Stud	ies & Other (Dev Chg Reserves)	\$50
Res#4-Asse	t R&R	\$50
Project	Title / Ward / Location	Amount
217858-001	Queen Street Development Permit Implementation	\$100

Transportation Planning Transportation Modelling & Data Analytics - \$25

The continued development and improvement of the City's transportation demand modelling capabilities and other data collection and monitoring activities that support Transportation Master Plan and associated transportation studies, reviews, implementation and monitoring.

Proposed	Funding Sources	
Growth Studies & Other (Dev Chg Reserves)		\$12
Res#4-Asset	t R&R	\$13
Project	Title / Ward / Location	Amount
217357-001	Transportation Modelling & Data Analytics	\$25

2021 Capital Budget - Project Detail Summaries (\$000s)



Building Design & Construction Facilities Repair & Replacement Facilities Repair & Replacement - \$30,821

General repair, replacement (State of Good Repair), alterations and renovations at City wide facilities. Projects are prioritized to address: health and safety, legislative requirements; end of life expectancy; functional obsolescence and enhancements to the delivery of City services. The nature of the projects include, but are not limited to, roofing, structural, mechanical, electrical, building finishes, equipment and systems.

NOTE: Costs for the individual components of this capital project may vary from these estimates, resulting in reallocation of funding to different facilities throughout the City.

Propose	d Funding Sources	
Res#4-Ass	et R&R	\$23,634
Res#91-Fe	deral Gas Tax	\$7,187
Project	Title / Ward / Location	Amount
191650-S	185 Clark Blvd - Clark Facility / Ward 07	\$2,384
191650-S	Cassie Campbell Community Centre / Ward 06	\$344
191650-S	Century Gardens Recreation Centre / Ward 01	\$2,103
191650-S	Chinguacousy Wellness Centre / Ward 09	\$2,730
191650-S	City Hall / Ward 03	\$2,175
191650-S	FCCC Dorm D / Ward 04	\$42
201650-S	2 Chapel St. / Ward 03	\$88
201650-S	55 Queen / Ward 03	\$278
201650-S	Alderlea / Ward 04	\$117
201650-S	Animal Shelter - East / Ward 08	\$259
201650-S	Avondale Daycare / Ward 07	\$86
201650-S	Bovaird House / Ward 01	\$233
201650-S	By-Law Enforcement Williams Parkway Admin / Ward 08	\$612
201650-S	Chinguacousy Park / Ward 08	\$788
201650-S	City Hall Parking / Ward 03	\$3,605
201650-S	Civic Centre / Ward 07	\$736
201650-S	Cyril Clark Library / Ward 02	\$159
201650-S	Earnscliffe Recreation Centre / Ward 07	\$1,279
201650-S	Eldorado Park & Outdoor Pool / Ward 04	\$570
201650-S	Ellen Mitchell Recreation Centre / Ward 07	\$807
201650-S	Ellen Street Garage / Ward 01	\$43
201650-S	FCCC Dorm E / Ward 04	\$146
201650-S	FCCC Dorm F / Ward 04	\$194
201650-S	FCCC Parks Maintenance Garage / Ward 04	\$129
201650-S	FCCC Seniors Centre / Ward 04	\$830
201650-S	Fire Station 202 / Ward 07	\$506
201650-S	Fire Station 206 / Ward 04	\$234
201650-S	Fire Station 208 / Ward 09	\$63
201650-S	Fire Station 210 / Ward 06	\$153
201650-S	Fred Kline Park Building / Ward 01	\$100
201650-S	Gage Park - Recreation Programming / Ward 03	\$1,246





201650-S	Jim Archdekin Recreation Centre / Ward 02	\$387
201650-S	Ken Giles Recreation Centre / Ward 03	\$402
201650-S	Market Square Parking Garage / Ward 01	\$1,771
201650-S	Memorial Arena / Ward 03	\$211
201650-S	Peel Village Golf Course / Ward 03	\$340
201650-S	POA Court House / Ward 04	\$366
201650-S	Professor's Lake Recreation Centre / Ward 08	\$944
201650-S	Rose Theatre / Ward 01	\$463
201650-S	Terry Miller Recreation Centre / Ward 07	\$603
211650-001	Repairs at City Hall 6th Floor / Ward 03 / City Hall	\$130
211650-400	Emergency/Contingency Funds / City Wide / Various	\$1,500
211650-S	Project Validation Team / City Wide	\$665

Building Design & Construction New Construction Animal Shelter - \$3,000

The existing animal shelter is currently undersized and staff are working out of other facilities. This project is to redevelop the existing animal shelter and build a larger facility.

Proposed	Funding Sources	
Res#4-Asset	t R&R	\$3,000
Project	Title / Ward / Location	Amount
215180-002	Animal Shelter - Design / TBD	\$3,000

Building Design & Construction New Construction Balmoral Recreation Centre - \$10,700

The redevelopment and expansion of Balmoral Recreation Centre from an existing area of approximately 17,000 sf. into a 30,000 sf facility. This will include a new indoor gymnasium, meeting spaces, pool equipment modifications, changeroom alterations and a new large outdoor splash pad.

Proposed	Funding Sources	
Recreation (I	Dev Chg Reserves)	\$4,637
Res#91-Fede	eral Gas Tax	\$6,063
Project	Title / Ward / Location	Amount
185680-003	Balmoral Recreation Centre - Construction / Ward 07 / Balmoral Recreation Centre	\$10,700

2021 Capital Budget - Project Detail Summaries (\$000s)



Building Design & Construction New Construction Chinguacousy Park - Bramalea Tennis Club Expansion - \$1,360

The Bramalea Tennis Club addition and renovation to the existing shared facility will provide an additional indoor viewing space, lounge area, roof top viewing gallery, private club change room, washroom facilities and storage.

Proposed	Funding Sources	
Recreation (I	Dev Chg Reserves)	\$952
Res#4-Asset	R&R	\$408
Project	Title / Ward / Location	Amount
205951-003	Chinguacousy Park - Bramalea Tennis Club Expansion - Construction / Ward 08	\$1,360

Building Design & Construction New Construction Chris Gibson Recreation Centre - \$9,000

This project is a 55,000 sf expansion of the Chris Gibson Community Centre. It is part of a larger strategic plan that includes the future transformation of other older recreation centres. The expansion of Chris Gibson includes the addition of a second arena ice pad, a gymnasium, dance studios and change rooms.

Proposed	Funding Sources	
Recreation (I	Dev Chg Reserves)	\$9,000
Project	Title / Ward / Location	Amount
185670-003	Chris Gibson Recreation Centre - Construction / Ward 01 / Chris Gibson Recreation Centre	\$9,000

Building Design & Construction New Construction Howden Recreation Centre - \$1,000

The Howden Recreation Centre redevelopment involves demolition of the existing recreation centre. It also includes a land exchange with the Dufferin-Peel Catholic District School Board and as part of this exchange the City will construct a new sports field. This new facility development will include design and construction of an entirely new recreation centre of approximately 40,000 - 50,000 sf. Programming is to include a new gymnasium, fitness and studio space, multi-purpose rooms and facility support spaces. Programming is also to incorporate spaces for external community user groups to operate out of this facility.

Proposed	Funding Sources	
Recreation (I	Dev Chg Reserves)	\$495
Res#91-Fede	eral Gas Tax	\$505
Project	Title / Ward / Location	Amount
185600-003	Howden Recreation Centre - Construction / Ward 07 / Howden Recreation Centre	\$1,000

2021 Capital Budget - Project Detail Summaries (\$000s)



Building Design & Construction New Construction New Facilities Development - \$1,040

With a multitude of new facilities required to be built to respond to growth, these funds are required to commence detailed due diligence, scope refinement, establish timelines, create capital budget details for Council consideration, as well as to ensure that proper signage, accessibility, fixtures, equipment and other occupancy-related matters are in place.

NOTE: Costs for the individual components of this capital project may vary from these estimates, resulting in reallocation of funding between these components.

Proposed	Funding Sources	
Res#4-Asset	t R&R	\$1,040
Project	Title / Ward / Location	Amount
211518-001	New Facilities Development / City Wide / Various	\$300
211518-501	Project Development Team / City Wide / Various	\$740

Building Design & Construction New Construction Redevelopment of Fire Station 201 - \$7,200

Funding for the due diligence, design and construction for the redevelopment of Fire Station 201. The new station is to be located at 25 Rutherford Road, which will allow the future disposal of the old station at 8 Rutherford Road.

Proposed	Funding Sources	
Res#4-Asset	t R&R	\$7,200
Project	Title / Ward / Location	Amount
102555 002	Fire Station 201 - Construction / Ward 03 / Fire Station 201	\$7,200

Building Design & Construction New Construction South Fletchers - Youth Centre - \$250

This project will be an interior renovation to the South Fletchers Sportsplex and will create a 750 sf Youth Hub to promote youth wellness.

Proposed	Funding Sources	
Cost Recove	ry-Regional	\$250
Project	Title / Ward / Location	Amount
205691-003	South Fletchers - Youth Centre - Construction	\$250

2021 Capital Budget - Project Detail Summaries (\$000s)



Building Design & Construction New Construction Transit Maintenance and Storage Facility - \$174,780

As part of the Transit Masterplan, a third Transit maintenance and storage facility is required to accommodate growth. This funding request is for the design-build portion of phase 1 site development.

Proposed	Funding Sources	
External Tax	Supported Debt	\$46,608
Federal Subs	sidy	\$69,912
Provincial Su	bsidy	\$58,260
Project	Title / Ward / Location	Amount
194880-003	New Transit Facility - Construction / Ward 10 / TBD	\$174,780

Building Design & Construction New Construction Victoria Park Arena Redevelopment - \$5,950

The Victoria Park Arena Redevelopment project includes demolition of the existing fire damaged facility and construction of a new arena. New multi-purpose rooms, change rooms, support spaces and an arena viewing gallery are to be included in the facility programming. The arena and recreation spaces will be approximately 44,688 sf and the 4,000 sf sports hall of fame is also to be incorporated into this facility.

Proposed Funding Sources			
Recreation (Dev Chg Reserves)	\$5,950	
Project	Title / Ward / Location	Amount	
105740 001	New Recreation Facility / Ward 07	\$5,950	

Capital Works Bridge Repairs - \$6,365

Miscellaneous bridge repairs selected from the Bridge Inventory Management Program. The bridge repairs program is required to maintain bridges to minimum standards. Ongoing bridge maintenance and rehabilitation will result in extended asset life.

Proposed	Funding Sources	
Res#4-Asset	: R&R	\$715
Res#91-Fede	eral Gas Tax	\$5,650
Project	Title / Ward / Location	Amount
214230-003	Scott Street over Etobicoke Creek / Ward 01 / City Wide	\$1,200
214230-004	Bartley Bull Parkway over Etobicoke Creek / Ward 03 / City Wide	\$3,900
214230-005	Shefield Park South pedestrian / Ward 01 / City Wide	\$210
214230-006	Manitou Park South / Ward 07 / City Wide	\$450
214230-008	Ken Whillans Park Structure / Ward 01 / City Wide	\$550
214230-009	Pedestrian Bridge 0.3 km West of Michelangelo Blvd / Ward 10 / City Wide	\$55

2021 Capital Budget - Project Detail Summaries (\$000s)



Capital Works Environmental Assessments - \$750

Environmental Assessments are required to satisfy the Environmental Assessments Act for capital projects such as road widening and new road construction.

NOTE: Costs for the individual components of this capital project may vary from these estimates and therefore there may be some reallocation of funding between these components.

Proposed	Funding Sources	
Res#4-Asset	t R&R	\$75
Roads & Eng	gineering (Dev Chg Reserves)	\$675
Project	Title / Ward / Location	Amount
214500-001	Torbram Road / Ward 09 / Ward 10 / Bovaird to Countryside Drive	\$750

Capital Works

Humberwest Parkway Widening (Airport Road / Williams Pkwy / Castlemore Road) - \$400

To alleviate traffic congestion and install multi use path and intersection improvements to improve active transportation.

Proposed	Funding Sources	
Cost Recove	ery - External	\$400
Project	Title / Ward / Location	Amount
143380-001	Humberwest Parkway Widening (Airport Road / Williams Pkwy / Castlemore Road) / Ward 08 / Humberwest Parkway (Exchange Dr to Williams Pkwy)	\$400

Capital Works Minor Capital - Engineering - \$120

Minor Capital projects are for relatively small expenditures that do not fit into any unique capital project, but do meet the tangible capital asset eligibility criteria and must be capitalized and depreciated. They may be planned or unexpected expenditures and as a result are grouped into one project to provide flexibility in funding each department's unique operational needs.

Proposed	Funding Sources	
Res#18-Dev	Cont for Future Construction	\$65
Res#4-Asset R&R		\$55
Project	Title / Ward / Location	Amount
212999-001	Miscellaneous / City Wide / City Wide	\$120

2021 Capital Budget - Project Detail Summaries (\$000s)



Capital Works Pre-Engineering - \$750

In order to facilitate the timely delivery of capital projects, funds are expended on Pre-Engineering tasks such as surveying in advance of any civil engineering works, which is used to assist with the design.

Proposed	Funding Sources	
Res#4-Asse	t R&R	\$37
Roads & Eng	gineering (Dev Chg Reserves)	\$713
Project	Title / Ward / Location	Amount
213620-001	Pre-Engineering / City Wide / Various Locations	\$750

Capital Works Project Design - \$2,800

Design of selected future projects in order to accelerate overall project implementation and alleviate traffic congestion due to development growth.

define realised attending between these compensation.			
Proposed	Funding Sources		
Res#4-Asse	t R&R	\$179	
Roads & En	gineering (Dev Chg Reserves)	\$2,621	
Project	Title / Ward / Location	Amount	
153610-004	Goreway Drive / Ward 10 / Ward 08 / Goreway Drive Widening - Castlemore Rd to Countryside Dr	\$250	
173610-002	Goreway Drive / Ward 10 / Countryside to Mayfield	\$150	
183610-001	McVean Drive / Ward 10 / Castlemore to Countryside	\$100	
213610-001	Lagerfield Drive / Ward 06 / Mississauga Rd to Creditview	\$800	
213610-002	McVean Drive / Ward 10 / Countryside to Mayfield	\$750	
213610-004	Road and Pedestrian Bridges detailed design / City Wide / City Wide	\$750	

2021 Capital Budget - Project Detail Summaries (\$000s)



Capital Works

Road Infrastructure Miscellaneous - \$450

In order to facilitate timely closure of completed projects, this funding will address ancillary costs related to Road Infrastructure related projects, such as warranty issues or legal requirements.

Proposed	Funding Sources	
Res#4-Asset	t R&R	\$19
Roads & Eng	gineering (Dev Chg Reserves)	\$431
Project	Title / Ward / Location	Amount
213830-001	Roads / City Wide / City Wide	\$150
213830-002	Miscellaneous Bridges / City Wide / City Wide	\$150
213830-003	Sidewalks / City Wide / City Wide	\$50
213830-004	Utilities / City Wide / City Wide	\$100

Capital Works Road Reconstruction - \$100

Access improvements on Torbram Road

Proposed	Funding Sources	
Res#4-Asset R&R		
Project	Title / Ward / Location	Amount
213831-001	Torbram Road Access Improvements / Ward 08 / North Park to Dixie	\$100

Capital Works Road Resurfacing Program - \$18,300

Road Resurfacing program selected from the Road Inventory Management System called Deighton Total Infrastructure Management System (DTIMS). The Road Resurfacing program is required to maintain the existing road infrastructure to minimum standards. This program is also used to facilitate the implementation of bicycle facilities in accordance with the criteria established from the bicycle facility implementation program.

Proposed	Funding Sources	
Res#4-Asse	R&R	\$800
Res#91-Fed	eral Gas Tax	\$17,500
Project	Title / Ward / Location	Amount
213820-001	Road Resurfacing Program / City Wide / Various Locations	\$17,500
210020 001	Troda resultating r regiam / Oity Wide / Vallous Educations	Ψ17,500

2021 Capital Budget - Project Detail Summaries (\$000s)



Capital Works Sidewalks - \$1,000

The project consists of the construction of new sidewalks as part the missing link sidewalk program.

NOTE: Costs for the individual components of this capital project may vary from these estimates and therefore there may be some reallocation of funding between these components.

Proposed	Funding Sources	
Roads & Eng	gineering (Dev Chg Reserves)	\$1,000
Project	Title / Ward / Location	Amount
194410-001	Sidewalks on West Drive (East Side) - Construction / Ward 03 / From South of Steeles Ave to Orenda Road	\$400
214410-001	Sidewalks Miscellaneous / City Wide / Various Locations	\$600

Capital Works Utility Relocation - \$350

Relocation of utilities required as part of future road improvement projects.

NOTE: Costs for the individual components of this capital project may vary from these estimates and therefore there may be some reallocation of funding between these components.

Proposed	Funding Sources	
Res#4-Asset	tR&R	\$18
Roads & Eng	gineering (Dev Chg Reserves)	\$332
Project	Title / Ward / Location	Amount
193625-002	Sidewalks on West Drive / Ward 03	\$50
	Various Locations / City Wide / Various Locations	\$300

Environment & Development Engineering Clean Water & Wastewater Fund - \$350

The Clean Water and Wastewater Fund (CWWF) was a Federal program that provided short-term funding for projects that contribute to the rehabilitation of existing wastewater and storm water treatment systems; collection and conveyance infrastructure; and initiatives that improve asset management, system optimization, and planning for future upgrades to water and wastewater systems. The CWWF funded a number of capital projects in the City between 2018 and 2020, including the Riverwalk Environmental Assessment, stormwater pond dredging, stormwater pond retrofits and repairs, a City-wide erosion assessment, and erosion remedial works

Proposed	Funding Sources	
Res#4-Asset	R&R	\$350
Project	Title / Ward / Location	Amount
174910-001	Riverwalk Blueprint	\$350

2021 Capital Budget - Project Detail Summaries (\$000s)



Environment & Development Engineering Countryside Village Collector Road - \$1,300

To alleviate traffic congestion due to development growth.

Proposed	Funding Sources	
Roads & Eng	gineering (Dev Chg Reserves)	\$1,300
Project	Title / Ward / Location	Amount
213640-001	Countryside Village Collector Road (Inspire Boulevard) - 21T-11005B / Ward 09 / Sleighbell Road to Bramalea Road	\$1,300

Environment & Development Engineering Environmental Master Plan Implementation - \$500

To undertake the action items identified in the council endorsed Environmental Master Plan in order to meet the City's goals for air, land, water, people, energy and waste across the organization.

Proposed	Funding Sources	
Res#4-Asset	t R&R	\$500
Project	Title / Ward / Location	Amount
217485-001	Implementation of EMP actions, programs and studies / City Wide / Various	\$500

Environment & Development Engineering Rivermont Road - \$250

To alleviate traffic congestion due to development growth.

\$250
Amount
\$250

Environment & Development Engineering Riverwalk - \$4,880

To underake planning and design for Downtown Brampton flood protection works (as per approved Environmental Assessment) and Riverwalk Urban Design Master Plan initiatives. This will also include other supplementary studies and initiatives necessary to inform and advance Riverwalk.

Proposed	Proposed Funding Sources		
Cost Recove	ry-Federal	\$2,352	
Res#46 - Stormwater Charge		\$2,528	
Project	Title / Ward / Location	Amount	
217735-001	Program Management and Flood Protection Environmental Assessment	\$4,880	

2021 Capital Budget - Project Detail Summaries (\$000s)



Environment & Development Engineering Site Servicing Delivery - \$11,400

The project is to implement the detailed design plans for the proposed infrastructure services within the CAA lands. The project may include excavation of earthwork, removal of existing features and connections, construction of the proposed internal roads, sanitary sewer system, water supply system, stormwater sewer system, stormwater management facilities and utilities, and management of on-site sedimentation and erosion controls.

Proposed Funding Sources			
Res#110-Co	mmunity Investment Fund	\$11,400	
Project	Title / Ward / Location	Amount	
	Site Servicing Delivery Project / Ward 03 / CAA Grounds	\$11,400	

Environment & Development Engineering Storm Water Management - Restoration - \$1,400

To undertake periodic activities to restore the functioning of the stormwater management system (excluding storm sewers). This includes dredging of stormwater management ponds to restore their ability to adequately clean runoff water collected by the storm sewer system, cleaning of oil/grit separators, erosion repairs, and maintenance of watercourses.

Proposed	Proposed Funding Sources		
Res#46 - Stormwater Charge		\$1,400	
Project	Title / Ward / Location	Amount	
214940-001	Stormwater Facilities Restoration / Cleaning / City Wide / Various	\$1,000	
214940-002	Watercourse and stream corridor maintenance and restoration / City Wide / Various	\$400	

Environment & Development Engineering Storm Water Management Study - \$100

To undertake studies to develop strategies, investigate issues, define criteria and make recommendations on stormwater management issues. These include specific flood feasibility and water quality investigations, impact assessments and mitigation strategies including climate change, development of drainage design criteria, and preparation of guidelines and best practices.

Proposed Funding Sources		
Res#46 - Sto	ormwater Charge	\$100
Project	Title / Ward / Location	Amount
214950-001	Storm Water Management Study / City Wide / Various	\$100

2021 Capital Budget - Project Detail Summaries (\$000s)



Environment & Development Engineering Storm Water Pond Retrofits - \$1,700

To undertake stormwater pond retrofits in areas where stormwater quality controls do not exist, to improve management and quality of stormwater runoff to meet current standards. Retrofits are also used to provide environmental benefits as compensation for habitat impacts arising from City capital works projects, in order to satisfy Provincial and Federal endangered species legislation.

Proposed Funding Sources	
Res#46 - Stormwater Charge	\$1,500
Res#4-Asset R&R	\$10
Roads & Engineering (Dev Chg Reserves)	\$190
Project Title / Ward / Location	Amount
214945-001 Stormwater Pond Retrofit Program / City Wide / Various	\$1,500
214945-002 Stormwater Pond Retrofits - Construction / City Wide / Various	\$200

Environment & Development Engineering Stormwater and Environmental Monitoring - \$525

This project will provide monitoring and data collection of flow, water quality, geomorphology, temperature and other environmental aspects to assess whether stormwater management is achieving environmental targets, to assess the stability and effectiveness of erosion remediation and watercourse stabilization works, to assess the benefits of environmental works undertaken as compensation for impacts from capital projects, and to inform preparation of asset management and level-of-service models.

Proposed	Funding Sources	
Res#46 - Sto	ormwater Charge	\$400
Roads & Eng	gineering (Dev Chg Reserves)	\$125
Project	Title / Ward / Location	Amount
	Title / Ward / Location Stormwater Monitoring / City Wide / Various	Amount \$400

Environment & Development Engineering Stormwater Asset Management - \$750

To undertake programs and activities necessary to collect, store, process, and analyze information on the condition, performance and life cycle of the City's stormwater management infrastructure. This includes development and maintenance of asset management plan; CCTV inspections; erosion assessments; geolocation, survey and inventory of assets; condition assessment and ranking; creation and maintenance of asset registries; development of capital improvement plans; development of capacity and Level-of-service models.

Proposed	Funding Sources	
Res#46 - Sto	ormwater Charge	\$750
Project	Title / Ward / Location	Amount
214941-001	City-wide CCTV Inspection Program / City Wide / Various	\$750

2021 Capital Budget - Project Detail Summaries (\$000s)



Facilities Operations & Maintenance Asset Management & Capital Planning Energy Programs - \$560

Energy Management (EM) has three objectives: minimize energy and emissions and maximize cost recovery. To maximize cost recovery, energy management implements energy retrofit projects, manages feasibility studies, oversees deep energy retrofits (collaboration with BDC) and provides education and awareness programs, For implementation of energy retrofits, typical projects may include lighting, mechanical and electrical equipment, building automation/control and building envelope which lead to utility cost reductions (gas, electricity and water). EM also implements the installation of EV charging stations which encourages the adoption of EVs that reduce emissions when compared to fossil fuel powered vehicles. Regarding studies, typical subject matter may include: carbon neutral facilities, clean technology, data analytics for electric vehicle (EV) charging stations, and energy audits. A significant study and project element is third party funding applications that EM submits to federal/provincial governments and utilities. Education and training projects include workshops, energy efficiency webinars/sessions, and updates of the Energy Management Guide to increase awareness that may lead to cost and GHG reductions.

Costs for specific projects (including studies) may vary based on market maturity and conditions, thus there may be reallocation of funds from one project to another.

Proposed	Funding Sources	
Federal Gran	nts	\$60
Res#91-Fed	eral Gas Tax	\$500
Project	Title / Ward / Location	Amount
211520-001	Energy Program (GHG Reduction, Energy Savings, Water Conservation) / City Wide / Various Locations	\$560

Facilities Operations & Maintenance Asset Management & Capital Planning Facility Inspections & Audits - \$1,680

These projects deliver building inspections, emergency & legislative repairs, assessments, remediations, & facility audits, in order to ensure that all City facilities are maintained in good condition

NOTE: Costs for the individual components of this capital project may vary from these estimates, resulting in reallocation of funding to different facilities throughout the City.

Proposed Funding Sources		
Res#4-Asset	R&R	\$1,680
Project	Title / Ward / Location	Amount
211760-001	Electric Infrared Scan (2 Phases) / City Wide / Various Locations	\$25
211760-002	Facilities Maintenance Emergency & Legislative Repairs / City Wide / Various Locations	\$900
211760-003	Capital Recovery / City Wide / Various Locations	\$255
211760-004	Various Asbestos/DSS Assessment & Abatement Programs / City Wide / Various Locations	\$200
211760-006	Building Condition Audits / City Wide / Various Locations	\$250
211760-008	Cost Consulting / City Wide / Various Locations	\$50

2021 Capital Budget - Project Detail Summaries (\$000s)



Facilities Operations & Maintenance Security Services Corporate Security Systems - \$300

In order to ensure security systems in all municipal facilities become integrated and standardized, system upgrades are required. All projects in this category are geared to ensuring the best and most cost effective way of introducing security technology at the City for the well-being of our employees and visitors.

Proposed Funding Sources		
Res#4-Asset	R&R	\$300
Project	Title / Ward / Location	Amount
211850-001	Corporate Security / City Wide / Various Locations	\$100
211850-002	Corporate Security - Civic Centre Mass Notification System / Ward 03 / City Hall	\$200

Facilities Operations & Maintenance Security Services Minor Capital – Corporate Security - \$375

Minor Capital projects are for expenditures that do not fit into any unique capital project, but do meet the tangible capital asset eligibility criteria and must be capitalized and depreciated. They may be planned or unexpected expenditures and as a result are grouped into one project to provide flexibility in funding each department's unique operational needs.

Proposed Funding Sources Res#4-Asset R&R		¢27 5
Res#4-Asset	, K&K	\$375
Project	Title / Ward / Location	Amount
211899-001	Minor Capital - Services Systems / City Wide / Various Locations	\$125
211899-002	Phase 3 Re-keying the City Hall campus / Ward 03 / Downtown Campus	\$150
211899-003	Security Audit Mandated Equipment Upgrades (Recreation Centres) / City Wide / City Wide	\$100

Road Maintenance, Operations & Fleet Fleet Services New Equipment/Vehicles - \$600

Vehicles and equipment are added to the fleet based on growth of our business relating to additional roads and boulevards and larger areas to maintain, including parkland.

Proposed	Funding Sources	
Res#4-Asset	t R&R	\$536
Res#93-Build	ding Rate Stabilization	\$64
Project	Title / Ward / Location	Amount
212910-001	New Vehicles and Equipment - Growth and Service / City Wide / Various	\$600

2021 Capital Budget - Project Detail Summaries (\$000s)



Road Maintenance, Operations & Fleet Fleet Services Replacement Equipment/Vehicles - \$3,900

The vehicle and equipment replacement program forms part of the 10 year Fleet asset management strategy to ensure a safe, reliable and efficient operation. All units undergo a full review of utilization, hours, odometer, application, technology and full mechanical condition assessment before they are considered and prioritized for replacement in the plan.

Proposed Funding Sources		
Res#4-Asse	t R&R	\$3,900
Project	Title / Ward / Location	Amount

Road Maintenance, Operations & Fleet Fleet Services Special Tools - \$45

Maintenance tools.

Proposed	Proposed Funding Sources		
Res#4-Asse	rR&R	\$45	
Project	Title / Ward / Location	Amount	

Road Maintenance, Operations & Fleet Road Operations Active Transportation - \$1,000

Construction of a connected cycling and pedestrian network across the City (as per the Active Transportation Master Plan) to enable safer, more convenient travel by non-motorized modes.

Proposed Funding Sources		
Res#91-Federal Gas Tax		
Project	Title / Ward / Location	Amount
213131-001	Active Transportation Enhancements / City Wide / Various	\$1,000

2021 Capital Budget - Project Detail Summaries (\$000s)



Road Maintenance, Operations & Fleet Road Operations Minor Capital – Operations - \$10

Minor Capital projects are for relatively small expenditures that do not fit into any unique capital project, but do meet the tangible capital asset eligibility criteria and must be capitalized and depreciated. They may be planned or unexpected expenditures and as a result are grouped into one project to provide flexibility in funding each department's unique operational needs.

Proposed Funding Sources			
Res#4-Asset	t R&R	\$10	
Project	Title / Ward / Location	Amount	
213099-001	Minor Capital - Operations / City Wide / Various	\$10	

Road Maintenance, Operations & Fleet Road Operations Parking Lots - \$560

Removal and replacement of deteriorated asphalt and sidewalk at various facility parking lots throughout the City.

Proposed	Funding Sources	
Res#4-Asset	t R&R	\$560
Project	Title / Ward / Location	Amount
212831-001	Parking Lots / City Wide / Various	\$560

Road Maintenance, Operations & Fleet Road Operations Railway Crossing Reconstruction - \$100

Track reconstruction and/or major repair works at railway crossings

Proposed	l Funding Sources	
Res#4-Asse	t R&R	\$100
Project	Title / Ward / Location	Amount
213140-001	Railway Crossing Reconstruction / City Wide / Various	\$100

2021 Capital Budget - Project Detail Summaries (\$000s)



Road Maintenance, Operations & Fleet Road Operations

Road Operation - Preventative Maintenance - \$6,010

Contracted services provided by external organizations for the regular maintenance e.g. monthly servicing, regular inspections/servicing and hardware maintenance.

Proposed Funding Sources		
Res#4-Asset R&R		\$6,010
Project	Title / Ward / Location	Amount
213998-001	RMOF - Preventative Maintenance	\$5,190
213998-002	FOM - Preventative Maintenance	\$820

Road Maintenance, Operations & Fleet Traffic Services Controlled Pedestrian Crosswalks - \$100

Implementation of Controlled Pedestrian Crosswalks will improve pedestrian road crossing safety to satisfy recommendations outlined by the Active Transportation Master Plan and Vision Zero.

Proposed	Funding Sources	
Res#4-Asset	R&R	\$100
Project	Title / Ward / Location	Amount
212761-001	Controlled Pedestrian Crosswalks / City Wide / Various	\$100

Road Maintenance, Operations & Fleet Traffic Services Minor Capital - Traffic - \$40

Minor Capital projects are for relatively small expenditures that do not fit into any unique capital project, but do meet the tangible capital asset eligibility criteria and must be capitalized and depreciated. They may be planned or unexpected expenditures and as a result are grouped into one project to provide flexibility in funding each department's unique operational needs.

Proposed	Funding Sources	
Res#4-Asset	t R&R	\$40
Project	Title / Ward / Location	Amount
212799-001	Minor Capital - Traffic / City Wide / Various	\$40

2021 Capital Budget - Project Detail Summaries (\$000s)



Road Maintenance, Operations & Fleet Traffic Services Parking Garage System - \$1,000

Procurement and installation of a Gateless Parking System to replace our aging parking system. Feature enhancements such as pay by plate and pay by app, will enhance our customers experience and improve traffic flow in and out of our parking facilities.

Proposed	Funding Sources	
Res#4-Asse	t R&R	\$1,000
Project	Title / Ward / Location	Amount
214486-001	System Upgrade - Parking Garages and On-Street Parking / Ward 03 / Ward 01 / West Tower Parking Garage, Nelson Square Parking Garage, John Street Parking Garage, On-Street Parking locations.	\$1,000

Road Maintenance, Operations & Fleet Traffic Services Streetlighting - \$1,980

Improves and upgrades the aging street light system to current standards. These standards improve safety, reduces energy, and maintenance costs by replacing High Pressure Sodium fixtures with Light Emitting Diode (LED) fixtures.

Res#4-Asset	R&R	\$1,980
Project	Title / Ward / Location	Amount
214530-001	Street Lighting Rebuild - SW G-Section Phase 1 - Construction / Ward 08 / G-Section South West Quadrant	\$430
214530-002	Decorative Lighting Rebuild Phase 2 - Construction / Ward 10 / Various	\$500
214530-003	Street Lighting Rebuild - Elgin Drive - Construction / Ward 03 / Elgin Dr - Main Street to McMurchy Ave	\$320
214530-004	Street Lighting Rebuild - Balmoral Drive - Construction / Ward 07 / Balmoral Dr from Dixie Rd to Bramalea Rd	\$300
214530-005	Underground Street Lighting Rebuild - Construction / City Wide / Various	\$250
214530-006	Street Lighting Rebuild - E-Section Phase 2 - Design & CA / Ward 07 / E-Section	\$60
214530-007	Professor's Lake Park/Pathway Lighting Rebuild - Design & CA / Ward 08 / Professor's Lake	\$50
214530-008	Street Lighting Rebuild - McMurchy Ave - Design & CA / Ward 03 / North of Charolais Blvd to Parkend Ave	\$40
214530-009	Safety Cable Installation / City Wide / Various	\$30

2021 Capital Budget - Project Detail Summaries (\$000s)



Road Maintenance, Operations & Fleet Traffic Services Streetlighting LED Retrofit - \$3,500

Procurement and installation of Light Emitting Diode (LED) street lights to replace the existing High Pressure Sodium fixtures on roadways. This program will reduce the energy consumption associated with the existing street light system and is anticipated to reduce maintenance costs.

Proposed	Funding Sources	
Res#91-Fed	eral Gas Tax	\$3,500
Project	Title / Ward / Location	Amount

Road Maintenance, Operations & Fleet Traffic Services Traffic Calming Measures - \$100

Implementation of physical traffic calming measures on residential streets in accordance with the Neighbourhood Traffic Management Guide and Vision Zero.

Proposed	Funding Sources	
Res#4-Asset	t R&R	\$100
Project	Title / Ward / Location	Amount
213010-001	Traffic Calming Measures / City Wide / Various Locations	\$100

Road Maintenance, Operations & Fleet Traffic Services Traffic Signal Modernization Program - \$1,000

Traffic Signal Modernizations improve and upgrade the aging traffic signal equipment to current standards. These standards improve safety, accessibility and the overall appearance at the intersection. Safety enhancements such as sightlines, pedestrian accessibility, and traffic signal phasing are also considered in the modification of the traffic signals.

Proposed	Funding Sources	
Cost Recovery-Regional		\$200
Res#4-Asse	t R&R	\$800
Project	Title / Ward / Location	Amount
212770-001	Traffic Signal Rebuilds / City Wide / Various	\$250
212770-002	Traffic Controller Upgrades / City Wide / Various	\$750

2021 Capital Budget - Project Detail Summaries (\$000s)



Road Maintenance, Operations & Fleet Traffic Services Traffic Signalization - \$1,000

Installation of traffic signals. These traffic signals add to the existing infrastructure network creating efficient and safe traffic control for vehicles, bikes, and pedestrians. Warranted through traffic needs, Vision Zero, and flow of traffic.

Proposed	Funding Sources	
Res#18-Dev	Cont for Future Construction	\$160
Roads & Eng	gineering (Dev Chg Reserves)	\$840
Project	Title / Ward / Location	Amount
212710-001	Traffic Signalization / City Wide / Various	\$1,000

Road Maintenance, Operations & Fleet Traffic Services Traffic System Detectors - \$100

Procurement and installation of vehicle detectors at various locations to connect with the Traffic Management Centre. This will allow staff to monitor real-time traffic volumes, react to changes in traffic flow, and feed information into our Open Data site.

Proposed	Funding Sources	
Res#4-Asset	t R&R	\$100
Project	Title / Ward / Location	Amount
212745-001	Traffic System Detectors / City Wide / Various	\$100



Transit Operations Bus Purchases - \$44,520

Low-floor buses for growth and replacement needs. A gradual increase in total fleet size is required to meet the expanding needs of a rapidly growing municipality.

Proposed	I Funding Sources	
Federal Sub	Federal Subsidy	
Provincial Subsidy Res#119-Transit Levy		\$14,838 \$4,622
Project	Title / Ward / Location	Amount
214690-001	Low-Floor Bus Purchases (40' Conventional) / City Wide	\$3,132
214690-002	Low-Floor Bus Purchases (40' Conventional Replacements) / City Wide	\$17,328
214690-003	Low-Floor Bus Purchases (60' Articulated) / City Wide	\$24,060

Transit Operations Bus Refurbishments - \$13,076

Refurbish buses for the purpose of meeting service needs, safety, and to extend their lifecycle from the 12 year design life to 18 years. This will permit transit to maintain current and future service levels.

Proposed	Funding Sources	
Federal Subs	sidy	\$5,230
Provincial Su	ubsidy	\$4,358
Res#119-Tra	ansit Levy	\$3,488
Project	Title / Ward / Location	Amount
214680-001	Bus Refurbishment (Body/Major) / City Wide	\$8,288
214680-002	Hybrid Bus Battery ESS Refresh Kit / City Wide	\$1,242
214680-003	Bus Refurbishment (Engine) / City Wide	\$2,315
214680-004	Bus Refurbishment (Hybrid System) / City Wide	\$441
214680-005	Bus Refurbishments (Artic Joint)	\$790

Transit Operations Bus Shelters/Pads/Stops - \$420

Shelters, pads and stop installations at various locations in the City. To increase the passenger comfort, safety and integrity of boulevards. To improve the attractiveness and convenience of using transit.

Proposed	Funding Sources	
Res#119-Tra	ansit Levy	\$420
Project	Title / Ward / Location	Amount
214770-001	Bus Shelters/Pads/Stops / City Wide / Various Locations	\$420



Transit Operations Business Plan Review - \$290

Consultant engagement to update Transit's 5-year business plan.

Proposed	Funding Sources	
Res#119-Tra	ansit Levy	\$290
Project	Title / Ward / Location	Amount
04.4745.004	Business Plan Review	\$290

Transit Operations Fare Collection Equipment - \$0

Implementation of a GTA Fare Collection System. The first generation of PRESTO equipment is approaching the end of its useful life. This project is part of a co-ordinated GTA-wide device refresh program.

Proposed Funding Sources	
Federal Subsidy	(\$4,000)
Provincial Subsidy	(\$3,333)
Res#4-Asset R&R	(\$2,667)
Res#91-Federal Gas Tax	\$10,000
Project Title / Ward / Location	Amount
194670-001 Fare Collection Equipment / City Wide	\$0

Transit Operations Fleet support vehicles - \$770

Non-revenue vehicles (operator shuttles, maintenance trucks, trailers, etc) to support Brampton Transit operations.

Proposed	Funding Sources	
Res#119-Tra	ansit Levy	\$770
Project	Title / Ward / Location	Amount
214641-001	Fleet support vehicles / City Wide	\$770

Transit Operations Hurontario Light Rail Transit - \$1,300

To provide funding for the Hurontario LRT Brampton project office including staff and professional services.

Proposed	Funding Sources	
Cost Recovery-Other		\$1,130
Res#4-Asset	R&R	\$170
Project	Title / Ward / Location	Amount
164110-001	Hurontario Light Rail Transit / Ward 03 / Ward 04 / Project Office	\$1,300
		· · · · · · · · · · · · · · · · · · ·



Transit Operations Minor Capital – Transit - \$250

Minor Capital projects are for relatively small expenditures that do not fit into any unique capital project, but do meet the tangible capital asset eligibility criteria and must be capitalized and depreciated. They may be planned or unexpected expenditures and as a result are grouped into one project to provide flexibility in funding each department's unique operational needs. Costs for the individual components of this capital project may vary from these estimates and therefore there may be some reallocation of funding between these components

Proposed	Funding Sources	
Res#119-Tra	ansit Levy	\$250
Project	Title / Ward / Location	Amount
214799-001	Minor Capital / City Wide / All Transit Facilities	\$250

Transit Operations Smart Bus - \$10,000

Computer Aided Dispatch and Automatic Vehicle Location system, Automated Passenger Counters, Mobile Data Terminals and interior surveillance cameras on all Brampton buses. Phased replacement of aging equipment and system to ensure the safety and security of the public and employees.

Proposed	Funding Sources	
Federal Subsidy		\$4,000
Provincial Su	ubsidy	\$3,333
Res#119-Tra	ansit Levy	\$2,667
Project	Title / Ward / Location	Amount
214610-001	Smartbus - System Upgrade / City Wide	\$10,000

Transit Operations Transit - Preventative Maintenance - \$763

Contracted services provided by external organizations for the regular maintenance e.g. monthly servicing, regular inspections/servicing and hardware maintenance.

Proposed	Funding Sources	
Res#119-Tra	ansit Levy	\$763
Project	Title / Ward / Location	Amount
214998-001	Preventative Maintenance	\$763

Brampton Public Library

2022 Capital Budget - Project Detail Summaries (\$000s)



Library

Automation Software & Hardware Upgrades - \$100

The Budget supports upgrades to software applications and equipment currently used to support the Library's network system. This includes the Integrated Library Service (ILS) Network & Self-Check-Out Kiosks, and automated material handling equipment to meet a growing public demand.

Proposed	Funding Sources	
Res#4-Asset	t R&R	\$100
Project	Title / Ward / Location	Amount
226910-001	Software Upgrades / City Wide / All Locations	\$100

Library Collection Development - \$1,518

The funding supports the continued expansion and replacement of the existing collection (books, newspapers, magazines, audiobooks, videos etc) across city-wide branches of the Library to keep the collections current and relevant and to supply newly published materials in various formats to meet the demands of a rapidly growing community. The budget for 2023 includes funds to support collection development for the new City Library.

Proposed	Funding Sources	
Res#4-Asse	t R&R	\$1,518
Project	Title / Ward / Location	Amount
226000 001	Collection Development / City Wide	\$1,518

Library Furniture Refresh - \$100

Furniture and soft seating across all library branches are well beyond its useful life expectancy for public-use furniture in a busy library environment. The need is to replace the current soft seating with a covered, easily wipeable non-fabric surface, sturdy yet comfortable, easy to get in and out of and able to last 10 years for the enjoyment of our many users. Purchases will be made over a four year period.

Proposed	Funding Sources	
Res#4-Asset	R&R	\$100
Project	Title / Ward / Location	Amount
226976-001	Furniture Refresh	\$100

2022 Capital Budget - Project Detail Summaries (\$000s)



CAA Centre CAA Centre - \$1,980

The City of Brampton funds capital improvements to the CAA Centre based on the criteria of safeguarding the buildings long-term value (preservation of assets), and assisting with operational efficiency (reduction of operating cost).NOTE: Costs for the individual components of this capital project may vary from these estimates and therefore there may be some reallocation of funding between these components.

Proposed Funding Sources Res#4-Asset R&R \$1,980		
Project	Title / Ward / Location	Amount
225780-001	CAA Centre - Replace roof over Spectator rink / Ward 03 / CAA Centre	\$750
225780-002	CAA Centre - Upgrade BAS throughout the building / Ward 03 / CAA Centre	\$100
225780-003	CAA Centre - 70% of parking lot resurfacing / Ward 03 / CAA Centre	\$1,130

Parks Maintenance & Forestry Parks-Outdoor Assets Emerald Ash Borer - \$3,703

Emerald Ash Borer Program - This program was introduced to resolve the conflict regarding dying Ash trees across the city by the Emerald Ash Borer. The Emerald Ash Borer (EAB) is a highly destructive invasive (non-native) insect which feeds exclusively on ash trees. While the EAB poses no risk to human health, this beetle is an invasive alien species and poses a significant threat to our urban forest. The Emerald Ash Borer Program addresses the removal of Ash Tree's/stumping and replacement trees throughout the City.

Proposed Funding Sources		
Res#4-Asset	t R&R	\$3,703
Project	Title / Ward / Location	Amount
226600-001	Emerald Ash Borer Program / City Wide / City Wide	\$2,000
226600-002	Emerald Ash Borer Program / City Wide / City Wide	\$1,703

2022 Capital Budget - Project Detail Summaries (\$000s)



Parks Maintenance & Forestry Parks-Outdoor Assets Engineering and Parkland Studies - \$350

These studies will support recommendations in the Parks and Recreation Master Plan and Vision 2040. They will include due diligence investigations to inform parkland, open space and recreational trail development projects. Public engagement, concept development, detailed design and cost estimating are examples of the activities that will be conducted for projects such as the Siemens property, Credit Valley Trail and joint use opportunities with school boards and conservation authorities.

NOTE: Costs for the individual components of this capital project may vary from these estimates and therefore there may be some reallocation of funding between these components.

\$350
Amount
\$350

Parks Maintenance & Forestry Parks-Outdoor Assets Minor Capital - \$50

Minor Capital projects are for relatively small expenditures that do not fit into any unique capital project, but do meet the tangible capital asset eligibility criteria and must be capitalized and depreciated. They may be planned or unexpected expenditures and as a result are grouped into one project to provide flexibility in funding each department's unique operational needs.

Funding Sources	
t R&R	\$50
Title / Ward / Location	Amount
Equipment / City Wide / Various locations	\$50
	t R&R Title / Ward / Location

2022 Capital Budget - Project Detail Summaries (\$000s)



Parks Maintenance & Forestry Parks-Outdoor Assets Neighbourhood Parks - \$75

The construction of new Development Charges-funded neighbourhood parks up to 5 acres in size typically includes playgrounds, lit walkways, trees, and benches. Additional features such as splash pads, multi-purpose courts, and/or skateboarding facilities will be included where park size permits, and shade structures will be included up to our Development Charges funding limit of one structure for every two parks.

NOTE: Costs for the individual components of this capital project may vary from these estimates and therefore there may be some reallocation of funding between these components.

Proposed	Funding Sources	
Recreation (Dev Chg Reserves)	\$75
Project	Title / Ward / Location	Amount
225860-001	Staff Recoveries / City Wide / Various	\$75

Parks Maintenance & Forestry Parks-Outdoor Assets New Capital Development - \$16,295

Major capital replacement projects to maintain our assets in good state repair. These park asset replacements are prioritized through condition assessments, service repairs, lifecycle, usage and neighbourhood/community needs.

Proposed	Funding Sources	
Recreation (I	Dev Chg Reserves)	\$14,300
Res#4-Asset	t R&R	\$1,995
Project	Title / Ward / Location	Amount
215865-011	Field Hockey - Construction / Ward 06 / West End	\$500
225865-001	Construction - Gore Meadows - Outdoor / Ward 10 / Gore Meadows Community Park	\$5,500
225865-002	Construction - 9 fields - PRMP Recommendation #50 / City Wide / Rectangular Fields	\$1,000
225865-003	Construction - Facility Relocation - PRMP Recommendation #54 / City Wide / Various	\$1,000
225865-004	Safety Bollards and Barricades - City Wides / City Wide / Various locations	\$100
225865-005	Shade Structure Program / City Wide / Various locations	\$500
225865-006	Tennis / Multi Purpose Court / City Wide / Various locations	\$100
225865-007	Community Request - Beach Volleyball Relocation - Chinguacousy Park / Ward 07 / Chinguacousy Park	\$95
225865-008	Construction & Design, Snack Bar and Site Renovation - Chinguacusy Park / Ward 07 / Chinguacousy Park	\$800
225865-010	Construction - Torbram/Sandalwood Park / City Wide / Torbram/Sandalwood Park	\$2,500
225865-011	Queen Streetscape / Queen Street (Bramalea to Central Park)	\$4,200

2022 Capital Budget - Project Detail Summaries (\$000s)



Parks Maintenance & Forestry Parks-Outdoor Assets Parks - Preventative Maintenance - \$1,167

Contracted services provided by external organizations for the regular maintenance e.g. monthly servicing, regular inspections/servicing and hardware maintenance.

Proposed	Funding Sources	
Res#4-Asset	R&R	\$1,167
Project	Title / Ward / Location	Amount
225998-100	PM - Parks - Capital Design & Construction / City Wide / City-Wide	\$9
225998-110	PM - Parks - Horticulture, Forestry & Cemetery / City Wide / City-Wide	\$5
225998-120	PM - Parks - Parks Maintenance / City Wide / City-Wide	\$35
225998-130	PM - Parks - Parks Director / City Wide / City-Wide	<u>\$1</u>
225998-200	PM - Performing Arts / City Wide / City-Wide	\$138
225998-300	PM - Recreation - Recreation East - Brampton Soccer Centre / Ward 09 / Brampton Soccer Centre Family	\$45
225998-310	PM - Recreation - Recreation East - Chinguacousy Park / Ward 07 / Chinguacousy Park Family	\$83
225998-320	PM - Recreation - Recreation East - Earnscliffe / Ward 07 / Earnscliffe Family	\$86
225998-330	PM - Recreation - Recreation East - Gore Meadows / Ward 10 / Gore Meadows Family	\$134
225998-340	PM - Recreation - Recreation East - Howden / Ward 07 / Howden Family	\$50
225998-350	PM - Recreation - Recreation East - Wellness Centre / Ward 09 / Wellness Centre Family	\$68
225998-400	PM - Recreation - Recreation West - Cassie Campbell / Ward 06 / Cassie Campbell Family	\$100
225998-410	PM - Recreation - Recreation West - Century Gardens / Ward 01 / Century Gardens Family	\$81
225998-420	PM - Recreation - Recreation West - Chris Gibson / Ward 01 / Chris Gibson Family	\$93
225998-430	PM - Recreation - Recreation West - FCCC / Ward 04 / FCCC Family	\$51
225998-440	PM - Recreation - Recreation West - Heart Lake / Ward 02 / Heart Lake Family	\$36
225998-450	PM - Recreation - Recreation West - Memorial Arena / Ward 03 / Memorial Arena Family	\$46
225998-460	PM - Recreation - Recreation West - South Fletchers Sportsplex / Ward 04 / South Fletchers Sportsplex Family	\$106

2022 Capital Budget - Project Detail Summaries (\$000s)



Parks Maintenance & Forestry Parks-Outdoor Assets Planning & Infrastructure – Outdoor Asset Replacement - \$825

General replacements, repair, and renovations of outdoor assets such as parking lots, sports fields, play structures, trails, lighting, and park furniture that requires replacement due to wear and tear, functional obsolescence, and customer needs.

NOTE: Costs for the individual components of this capital project may vary from these estimates and therefore there may be some reallocation of funding between these components.

Proposed	Funding Sources	
Res#4-Asset	R&R	\$825
Project	Title / Ward / Location	Amount
224954-001	Parks Outdoor Contingency / City Wide / Various locations	\$100
224954-002	Parks Furniture, Fixtures and Equipment / City Wide / Various locations	\$125
224954-003	Picnic Tables / City Wide / Various locations	\$25
224954-004	Cemetery Initiative / City Wide / Various locations	\$250
224954-005	Street Ranger Litter Units / City Wide / Various locations	\$25
224954-006	Splash Pad Surface Replacement / Repairs - City Wide / City Wide / Various locations	\$150
224954-007	Parking Lots / City Wide / Various locations	\$100
224954-008	Garbage/Recycling Container / City Wide / Various locations	\$50

Parks Maintenance & Forestry Parks-Outdoor Assets Playground Repair & Replacement - \$1,780

Annual Repair & Replacement Program of retired Playgrounds

Proposed	Proposed Funding Sources		
Res#4-Asset	t R&R	\$1,780	
Project	Title / Ward / Location	Amount	
225420-001	Playground Replacement - Contingency / City Wide / TBD	\$200	
225420-002	Playground Replacement - TBD / City Wide / TBD	\$200	
225420-003	Playground Replacement - TBD / City Wide / TBD	\$200	
225420-004	Playground Replacement - TBD / City Wide / TBD	\$200	
225420-005	Playground Replacement - TBD / City Wide / TBD	\$200	
225420-006	Playground Replacement - TBD / City Wide / TBD	\$200	
225420-007	Playground Replacement - Old Fairgrounds / Ward 03 / Old Fairgrounds	\$240	
225420-008	Playground Surfacing / City Wide / Various locations	\$100	
225420-009	Playground Replacement - Van Scott Park / Ward 02 / Van Scott Park	\$240	

2022 Capital Budget - Project Detail Summaries (\$000s)



Parks Maintenance & Forestry Parks-Outdoor Assets Recreation Trail Repair & Replacement - \$1,250

Annual Repair & Replacement Program of Parks Pathways and Walkways

NOTE: Costs for the individual components of this capital project may vary from these estimates and therefore there may be some reallocation of funding between these components.

Proposed	Funding Sources	
Res#4-Asset	t R&R	\$1,250
Project	Title / Ward / Location	Amount
225941-001	Pathway/Walkway Replacement - Contingency / City Wide / Various locations	\$125
225941-002	Pathway/Walkway Replacement - Earnscliffe Park / Ward 07 / Earnscliffe Park	\$125
225941-003	Pathway/Walkway Replacement - Edgebrook Park / Ward 07 / Edgebrook Park	\$125
225941-004	Pathway/Walkway Replacement - Ernest Majury Park / Ward 07 / Ernest Majury Park	\$125
225941-005	Pathway/Walkway Replacement - Fallingdale Park / Ward 08 / Fallingdale Park	\$125
225941-006	Pathway/Walkway Replacement - Major William Sharpe / Ward 05 / Major William Sharpe	\$125
225941-007	Pathway/Walkway Replacement - Massey Park / Ward 07 / Massey Park	\$125
225941-008	Pathway/Walkway Replacement - Parr Lake South Park / Ward 07 / Parr Lake South Park	\$125
225941-009	Pathway/Walkway Replacement - Verity Park / Ward 04 / Verity Park	\$125
225941-010	Pathway/Walkway Replacement - Westchester Park / Ward 03 / Westchester Park	\$125

Parks Maintenance & Forestry Parks-Outdoor Assets Sportsfield Repair & Replacement - \$850

Annual Repair & Replacement Program of Sportsfields

Proposed Funding Sources		
Res#4-Asset	R&R	\$850
Project	Title / Ward / Location	Amount
225893-001	Sportsfield - Repair and Replacement / City Wide / Various locations	\$500
225893-002	Sports Field Lighting - Contingency / City Wide / Various locations	\$100
225893-003	Soccer Field - Goal Posts and Nets / City Wide / Various locations	\$50
225893-004	Players Benches and Pads / City Wide / Various locations	\$50
225893-005	Fencing - Sports Field, Backstops and General barriers / City Wide / Various locations	\$50
225893-006	Irrigation / City Wide / Various locations	\$100

2022 Capital Budget - Project Detail Summaries (\$000s)



Parks Maintenance & Forestry Parks-Outdoor Assets Valleyland Development - \$775

Valleyland development includes all Development Charge-funded work associated with the design and installation of pathways within valleys, channels, woodlots, and other passive areas, including remedial planting, signage, and furniture. When warranted and permissible, these pathways may also include lighting and pedestrian bridges. The long-term Valleyland Renaturalization Program also appears under this heading.

NOTE: Costs for the individual components of this capital project may vary from these estimates and therefore there may be some reallocation of funding between these components.

Proposed	Funding Sources	
Recreation (Dev Chg Reserves)		\$775
Project	Title / Ward / Location	Amount
226000-001	Staff Recoveries / City Wide / Various	\$25
226000-002	Valleyland Development - Valleyland Renaturalization Phase 19 / City Wide / Various	\$750

Performing Arts Performing Arts Initiatives - \$300

Performing Arts Initiatives that include furniture, fixtures, equipment and other minor capital items. NOTE: Costs for the individual components of this capital project may vary from these estimates and therefore there may be some reallocation of funding between these components.

Proposed Funding Sources			
Res#4-Asset	R&R	\$300	
Project	Title / Ward / Location	Amount	
226810-001	Technical Equipment & Infrastructure Preservation and Upgrade (Lifecycle Management) / Ward 01 / Rose Theatre	\$250	
226810-002	Outdoor FF&E churn / Ward 01 / Garden Square	\$50	

Community Services

2022 Capital Budget - Project Detail Summaries (\$000s)



Recreation

Recreation - Miscellaneous Initiatives - \$950

Miscellaneous Initiatives that include furniture, fixtures, equipment and other minor capital items.NOTE: Costs for the individual components of this capital project may vary from these estimates and therefore there may be some reallocation of funding between these components.

DOLWOON UNO	oo componente.	
Proposed	Funding Sources	
Growth Studi	ies & Other (Dev Chg Reserves)	\$50
Recreation (I	Dev Chg Reserves)	\$100
Res#4-Asset	R&R	\$800
Project	Title / Ward / Location	Amount
225560-001	Fitness Equipment Replacement Program / City Wide / City Wide	\$150
225560-002	Facility Furniture & Fixtures Replacement Program / City Wide / City Wide	\$200
225560-003	Housekeeping Equipment Replacement Program / City Wide / City Wide	\$150
225560-004	Gymnastics Equipment Replacement / Ward 03 / Ken Giles Recreation Centre	\$50
225560-006	Recreation Strategies & Studies / City Wide / City-Wide	\$100
225560-008	Concession Equipment Replacement Program / City Wide / City Wide	\$50
225560-011	Sports Equipment Replacement Program / City Wide / City Wide	\$50
225560-012	Aquatic Equipment Replacement Program / City Wide / City Wide	\$50
225560-013	FF&E - Multi-Sensory Rooms (New) / City Wide / City Wide	\$100
225560-099	Miscellaneous Initiatives / City Wide / City Wide	\$50

Corporate Support Services

2022 Capital Budget - Project Detail Summaries (\$000s)



Corporate Support Services Corporate Support Services - Preventative Maintenance - \$853

Contracted services provided by external organizations for the regular maintenance e.g. monthly servicing, regular inspections/servicing and hardware maintenance.

Proposed Funding Sources			
Res#4-Asset	R&R	\$853	
Project	Title / Ward / Location	Amount	

Digital Innovation & IT Business Systems & Corporate Technology Program Corporate Technology Program - \$3,006

This Program manages and maintains the corporate business systems and technologies that support internal business units operations, programs and services, including:

- a. ERP (Financials and HR) systems;
- b. Asset Management systems;
- c. Recreation and Point of Sale Systems;
- d. Council administrative and election systems;
- e. Courts, legal and audit systems;
- f. Email and unified messaging and collaboration tools;
- g. Mobile workforce and user productivity tools;
- h. Business Intelligence, Integration, workflow and Reporting systems;
- i. Any other internal facing applications and systems;
- j. Permits in Business Systems

Individual projects are identified as activities under this program. The funding and time estimates may be subject to change as determined by corporate priorities, business drivers and market conditions.

Proposed	Funding Sources	
Res#25-Mun	icipal Elections	\$614
Res#4-Asset	r R&R	\$2,392
Project	Title / Ward / Location	Amount
221480-012	Corporate Time, Attendance and Scheduling Project (TAS) / City Wide / Various	\$2,149
221480-013	ERP Transformation Planning Project (ETP) / City Wide / Various	\$200
221480-082	Remote Video Courtroom (X6 Courtroom) / Various	\$28
221480-083	2022 Election - Paper Ballot Tabulation / Various	\$614
221480-085	eScribe Phase 2 / Various	\$15

Corporate Support Services

2022 Capital Budget - Project Detail Summaries (\$000s)



Digital Innovation & IT Core Infrastructure Program Core Technologies Program - \$5,400

This program manages and maintains the core technology infrastructure that support the city-wide operations, programs and services to citizens and staff, including:

- a. Servers, Storage and backup systems;
- b. Data Centre(s) and computing rooms and systems;
- c. Cloud hosting and management resources;
- d. Local and public networks, telecommunication, Wireless, Radio and cable connectivity;
- e. Access management, Information and cyber security systems;
- f. User computing, smartphones, printers, point of sale and related devices and peripherals;
- g. Any other IT Infrastructure systems and tools;
- h. System monitoring and alerting;
- i. AV Services (Council Chambers & Committee Live Streaming, Smart Boardroom Booking System, Digital Displays, Way Finding, etc.).

Individual projects are identified as activities under this program. The funding and time estimates may be subject to change as determined by corporate priorities, business drivers and market conditions.

Proposed	Proposed Funding Sources		
Res#4-Asset	R&R	\$5,400	
Project	Title / Ward / Location	Amount	
221427-002	IT Data Centre & Cloud Technology / City Wide / Various	\$1,200	
221427-003	IT Core Data and Voice Communications Technology / City Wide / Various	\$950	
221427-004	IT Staff Recoveries & Professional Services / City Wide / Various	\$600	
221427-005	IT Desktop Technology Refresh / City Wide / Various	\$1,150	
221427-006	IT Data Centre Management / City Wide / Various	\$250	
221427-007	Back-Office Equipment / City Wide / Various	\$200	
221427-009	IT Security / City Wide / Various	\$600	
221427-099	Additional Technology Requirements (MC) / City Wide / Various	\$450	

Finance

Corporate Asset Management - \$500

Continue to implement the City's Corporate Asset Management Plan roadmap to meet both legislated requirements and to provide information and tools for effective business decision making. Funding is required for consulting services to: (a) Develop procedures/policies on data management, risk management and levels of service; (b) Further refine the annual State of Local Infrastructure Report card to enable decision makers to prioritize investments; (c) Develop asset management plans for services such as roads, bridges, transit, stormwater, facilities to comply with the legislation and to bring accuracy to the infrastructure gaps; (d) Complete additional capital asset inventory and condition analysis

Proposed Funding Sources		
Res#4-Asset	R&R	\$500
Project	Title / Ward / Location	Amount
221075-001	Corporate Asset Management / City Wide / Various	\$250
221075-002	CAM Consulting / City Wide / Various	\$250

Corporate Support Services

2022 Capital Budget - Project Detail Summaries (\$000s)



Finance Minor Capital - Corporate Wide - \$219

Minor Capital projects are for relatively small expenditures that do not fit into any unique capital project, but do meet the tangible capital asset eligibility criteria and must be capitalized and depreciated. They may be planned or unexpected expenditures and as a result are grouped into one project to provide flexibility in funding each department's unique operational needs.

Res#4-Asset R8R \$204 Res#93-Builcing Rate Stabilization \$15 Project Title (Ward / Location Amount 221098-001 Minor Capital - Finance / City Wide / City Hall \$5 221098-003 Minor Capital - Purchasing / City Wide / City Hall \$5 221098-003 Minor Capital - Legal / City Wide / City Hall \$5 221098-004 Minor Capital - Corporate Services / City Wide / City Hall \$5 221098-005 Minor Capital - Corporate Services / City Wide / City Hall \$5 221098-006 Minor Capital - Animal Services / City Wide / City Hall \$5 221098-011 Minor Capital - Suilding Design & Construction / City Wide / City Hall \$5 221098-013 Minor Capital - Suilding Design & Construction / City Wide / City Hall \$5 221098-014 Minor Capital - Really Services / City Wide / City Hall \$5 221098-015 Minor Capital - Really Services / City Wide / City Hall \$3 221098-016 Minor Capital - Service Brampton / City Wide / City Hall \$3 221098-017 Minor Capital - Service Brampton / City Wide / City Hall \$3 221098-020 Minor Capital - Service B	Proposed	Funding Sources	
Project Title / Ward / Location Amount 221098-001 Minor Capital - Finance / City Wide / City Hall \$5 221098-002 Minor Capital - Purchasing / City Wide / City Hall \$5 221098-003 Minor Capital - Legal / City Wide / City Hall \$5 221098-004 Minor Capital - Court Administration / City Wide / City Hall \$5 221098-005 Minor Capital - Corporate Services / City Wide / City Hall \$5 221098-006 Minor Capital - Enforcement / City Wide / City Hall \$5 221098-016 Minor Capital - Animal Services / City Wide / City Hall \$5 221098-010 Minor Capital - Building Design & Construction / City Wide / City Hall \$5 221098-013 Minor Capital - Building Design & Construction / City Wide / City Hall \$5 221098-015 Minor Capital - Facilities Operations & Maintenance / City Wide / City Hall \$5 221098-015 Minor Capital - Realty Services / City Wide / City Hall \$3 221098-016 Minor Capital - Service Brampton / City Wide / City Hall \$1 221098-017 Minor Capital - Service Brampton / City Wide / City Hall \$1 221098-018 Minor Capital - Service Brampton	Res#4-Asset	R&R	\$204
221098-001 Minor Capital - Finance / City Wide / City Hall \$5 221098-002 Minor Capital - Purchasing / City Wide / City Hall \$5 221098-003 Minor Capital - Legal / City Wide / City Hall \$5 221098-004 Minor Capital - Legal / City Wide / City Hall \$5 221098-005 Minor Capital - Corporate Services / City Wide / City Hall \$5 221098-006 Minor Capital - Enforcement / City Wide / City Hall \$5 221098-011 Minor Capital - Suilding Design & Construction / City Wide / City Hall \$5 221098-012 Minor Capital - Community Services / City Wide / City Hall \$5 221098-013 Minor Capital - Facilities Operations & Maintenance / City Wide / City Hall \$5 221098-015 Minor Capital - Realty Services / City Wide / City Hall \$3 221098-016 Minor Capital - Recreation / City Wide / City Hall \$3 221098-017 Minor Capital - Service Brampton / City Wide / City Hall \$3 221098-018 Minor Capital - Performing Arts / City Wide / City Hall \$5 221098-020 Minor Capital - Economic Development / City Wide / City Hall \$5 221098-021 Minor Capital - Corporate Proj	Res#93-Build	ding Rate Stabilization	\$15
221098-002 Minor Capital - Purchasing / City Wide / City Hall \$5 221098-003 Minor Capital - Legal / City Wide / City Hall \$5 221098-004 Minor Capital - Court Administration / City Wide / City Hall \$5 221098-005 Minor Capital - Corporate Services / City Wide / City Hall \$5 221098-006 Minor Capital - Enforcement / City Wide / City Hall \$5 221098-011 Minor Capital - Animal Services / City Wide / City Hall \$5 221098-012 Minor Capital - Building Design & Construction / City Wide / City Hall \$5 221098-013 Minor Capital - Community Services / City Wide / City Hall \$5 221098-014 Minor Capital - Facilities Operations & Maintenance / City Wide / City Hall \$5 221098-015 Minor Capital - Realty Services / City Wide / City Hall \$3 221098-016 Minor Capital - Recreation / City Wide / City Hall \$3 221098-017 Minor Capital - Service Brampton / City Wide / City Hall \$3 221098-019 Minor Capital - Building / City Wide / City Hall \$1 221098-020 Minor Capital - Performing Arts / City Wide / City Hall \$1 221098-021 Minor Capital - Cor	Project	Title / Ward / Location	Amount
221098-003 Minor Capital - Legal / City Wide / City Hall \$5 221098-004 Minor Capital - Court Administration / City Wide / City Hall \$5 221098-005 Minor Capital - Corporate Services / City Wide / City Hall \$5 221098-006 Minor Capital - Enforcement / City Wide / City Hall \$5 221098-001 Minor Capital - Enforcement / City Wide / City Hall \$5 221098-011 Minor Capital - Building Design & Construction / City Wide / City Hall \$5 221098-013 Minor Capital - Facilities Operations & Maintenance / City Wide / City Hall \$5 221098-013 Minor Capital - Facilities Operations & Maintenance / City Wide / City Hall \$5 221098-014 Minor Capital - Realty Services / City Wide / City Hall \$3 221098-015 Minor Capital - Recreation / City Wide / City Hall \$3 221098-016 Minor Capital - Recreation / City Wide / City Hall \$3 221098-017 Minor Capital - Recreation / City Wide / City Hall \$3 221098-018 Minor Capital - Service Brampton / City Wide / City Hall \$1 221098-019 Minor Capital - Building / City Wide / City Hall \$1 221098-020 Minor Capit	221098-001	Minor Capital - Finance / City Wide / City Hall	\$5
221098-004 Minor Capital - Court Administration / City Wide / City Hall \$5 221098-005 Minor Capital - Corporate Services / City Wide / City Hall \$5 221098-006 Minor Capital - Enforcement / City Wide / City Hall \$5 221098-011 Minor Capital - Animal Services / City Wide / City Hall \$5 221098-012 Minor Capital - Building Design & Construction / City Wide / City Hall \$5 221098-013 Minor Capital - Eacilities Operations & Maintenance / City Wide / City Hall \$5 221098-014 Minor Capital - Realty Services / City Wide / City Hall \$5 221098-015 Minor Capital - Realty Services / City Wide / City Hall \$3 221098-016 Minor Capital - Recreation / City Wide / City Hall \$7 221098-017 Minor Capital - Service Brampton / City Wide / City Hall \$1 221098-018 Minor Capital - Building / City Wide / City Hall \$1 221098-020 Minor Capital - Economic Development / City Wide / City Hall \$1 221098-021 Minor Capital - Corporate Projects, Policy & Liaison / City Wide / City Hall \$2 221098-022 Minor Capital - Risk & Insurance / City Wide / City Hall \$2 221098-0	221098-002	Minor Capital - Purchasing / City Wide / City Hall	\$5
221098-005 Minor Capital - Corporate Services / City Wide / City Hall \$5 221098-006 Minor Capital - Enforcement / City Wide / City Hall \$5 221098-011 Minor Capital - Animal Services / City Wide / City Hall \$5 221098-012 Minor Capital - Building Design & Construction / City Wide / City Hall \$5 221098-013 Minor Capital - Community Services / City Wide / City Hall \$5 221098-014 Minor Capital - Facilities Operations & Maintenance / City Wide / City Hall \$5 221098-015 Minor Capital - Recreation / City Wide / City Hall \$3 221098-015 Minor Capital - Service Brampton / City Wide / City Hall \$7 221098-017 Minor Capital - Service Brampton / City Wide / City Hall \$3 221098-018 Minor Capital - Building / City Wide / City Hall \$1 221098-020 Minor Capital - Derforming Arts / City Wide / City Hall \$5 221098-030 Minor Capital - Corporate Projects, Policy & Liaison / City Wide / City Hall \$2 221098-022 Minor Capital - Risk & Insurance / City Wide / City Hall \$2 221098-030 Minor Capital - CAO / City Wide / City Hall \$2 221098-033 <t< td=""><td>221098-003</td><td>Minor Capital - Legal / City Wide / City Hall</td><td>\$5</td></t<>	221098-003	Minor Capital - Legal / City Wide / City Hall	\$5
221098-006 Minor Capital - Enforcement / City Wide / City Hall \$5 221098-011 Minor Capital - Animal Services / City Wide / City Hall \$5 221098-012 Minor Capital - Building Design & Construction / City Wide / City Hall \$5 221098-013 Minor Capital - Community Services / City Wide / City Hall \$5 221098-014 Minor Capital - Facilities Operations & Maintenance / City Wide / City Hall \$5 221098-015 Minor Capital - Realty Services / City Wide / City Hall \$3 221098-016 Minor Capital - Reacreation / City Wide / City Hall \$7 221098-017 Minor Capital - Service Brampton / City Wide / City Hall \$1 221098-018 Minor Capital - Building / City Wide / City Hall \$1 221098-019 Minor Capital - Performing Arts / City Wide / City Hall \$5 221098-020 Minor Capital - Economic Development / City Wide / City Hall \$1 221098-021 Minor Capital - Risk & Insurance / City Wide / City Hall \$2 221098-022 Minor Capital - Corporate Projects, Policy & Liaison / City Wide / City Hall \$2 221098-031 Minor Capital - City Clerk / City Wide / City Hall \$2 221098-033	221098-004	Minor Capital - Court Administration / City Wide / City Hall	\$5
221098-011 Minor Capital - Animal Services / City Wide / City Hall \$5 221098-012 Minor Capital - Building Design & Construction / City Wide / City Hall \$5 221098-013 Minor Capital - Community Services / City Wide / City Hall \$5 221098-014 Minor Capital - Facilities Operations & Maintenance / City Wide / City Hall \$5 221098-015 Minor Capital - Reathy Services / City Wide / City Hall \$3 221098-016 Minor Capital - Recreation / City Wide / City Hall \$7 221098-017 Minor Capital - Service Brampton / City Wide / City Hall \$3 221098-018 Minor Capital - Service Brampton / City Wide / City Hall \$15 221098-019 Minor Capital - Performing Arts / City Wide / City Hall \$15 221098-020 Minor Capital - Economic Development / City Wide / City Hall \$1 221098-021 Minor Capital - Corporate Projects, Policy & Liaison / City Wide / City Hall \$2 221098-022 Minor Capital - Risk & Insurance / City Wide / City Hall \$2 221098-030 Minor Capital - CAO / City Wide / City Hall \$4 221098-031 Minor Capital - City Clerk / City Wide / City Hall \$1 221098-033	221098-005	Minor Capital - Corporate Services / City Wide / City Hall	\$5
221098-012 Minor Capital - Building Design & Construction / City Wide / City Hall \$5 221098-013 Minor Capital - Community Services / City Wide / City Hall \$5 221098-014 Minor Capital - Facilities Operations & Maintenance / City Wide / City Hall \$5 221098-015 Minor Capital - Realty Services / City Wide / City Hall \$3 221098-016 Minor Capital - Recreation / City Wide / City Hall \$7 221098-017 Minor Capital - Service Brampton / City Wide / City Hall \$3 221098-018 Minor Capital - Building / City Wide / City Hall \$15 221098-019 Minor Capital - Performing Arts / City Wide / City Hall \$5 221098-020 Minor Capital - Economic Development / City Wide / City Hall \$10 221098-021 Minor Capital - Corporate Projects, Policy & Liaison / City Wide / City Hall \$2 221098-022 Minor Capital - Risk & Insurance / City Wide / City Hall \$1 221098-033 Minor Capital - CAO / City Wide / City Hall \$2 221098-033 Minor Capital - Human Resources / City Wide / City Hall \$2 221098-035 Minor Capital - Organizational Performance & Strategy / City Wide / City Hall \$2 <	221098-006	Minor Capital - Enforcement / City Wide / City Hall	\$5
221098-013 Minor Capital - Community Services / City Wide / City Hall \$5 221098-014 Minor Capital - Facilities Operations & Maintenance / City Wide / City Hall \$5 221098-015 Minor Capital - Realty Services / City Wide / City Hall \$3 221098-016 Minor Capital - Recreation / City Wide / City Hall \$7 221098-017 Minor Capital - Service Brampton / City Wide / City Hall \$3 221098-018 Minor Capital - Building / City Wide / City Hall \$15 221098-019 Minor Capital - Performing Arts / City Wide / City Hall \$5 221098-020 Minor Capital - Economic Development / City Wide / City Hall \$1 221098-021 Minor Capital - Corporate Projects, Policy & Liaison / City Wide / City Hall \$2 221098-022 Minor Capital - Risk & Insurance / City Wide / City Hall \$2 221098-033 Minor Capital - CAO / City Wide / City Hall \$2 221098-034 Minor Capital - Internal Audit / City Wide / City Hall \$2 221098-035 Minor Capital - Organizational Performance & Strategy / City Wide / City Hall \$2 221098-037 Minor Capital - Strategic Communications / City Wide / City Hall \$2 221098-041 Minor Capital - Planning / City Wide / City Hall	221098-011	Minor Capital - Animal Services / City Wide / City Hall	\$5
221098-014 Minor Capital - Facilities Operations & Maintenance / City Wide / City Hall \$5 221098-015 Minor Capital - Realty Services / City Wide / City Hall \$3 221098-016 Minor Capital - Recreation / City Wide / City Hall \$7 221098-017 Minor Capital - Service Brampton / City Wide / City Hall \$3 221098-018 Minor Capital - Building / City Wide / City Hall \$15 221098-019 Minor Capital - Performing Arts / City Wide / City Hall \$5 221098-020 Minor Capital - Economic Development / City Wide / City Hall \$1 221098-021 Minor Capital - Corporate Projects, Policy & Liaison / City Wide / City Hall \$2 221098-022 Minor Capital - Risk & Insurance / City Wide / City Hall \$2 221098-030 Minor Capital - CAO / City Wide / City Hall \$2 221098-031 Minor Capital - City Clerk / City Wide / City Hall \$4 221098-033 Minor Capital - Internal Audit / City Wide / City Hall \$2 221098-034 Minor Capital - Organizational Performance & Strategy / City Wide / City Hall \$2 221098-037 Minor Capital - Strategic Communications / City Wide / City Hall \$2 221098-041 <td>221098-012</td> <td>Minor Capital - Building Design & Construction / City Wide / City Hall</td> <td>\$5</td>	221098-012	Minor Capital - Building Design & Construction / City Wide / City Hall	\$5
221098-015 Minor Capital - Realty Services / City Wide / City Hall \$3 221098-016 Minor Capital - Recreation / City Wide / City Hall \$7 221098-017 Minor Capital - Service Brampton / City Wide / City Hall \$3 221098-018 Minor Capital - Building / City Wide / City Hall \$15 221098-019 Minor Capital - Performing Arts / City Wide / City Hall \$5 221098-020 Minor Capital - Economic Development / City Wide / City Hall \$10 221098-021 Minor Capital - Corporate Projects, Policy & Liaison / City Wide / City Hall \$2 221098-022 Minor Capital - Risk & Insurance / City Wide / City Hall \$10 221098-030 Minor Capital - CAO / City Wide / City Hall \$2 221098-031 Minor Capital - City Clerk / City Wide / City Hall \$4 221098-033 Minor Capital - Internal Audit / City Wide / City Hall \$2 221098-034 Minor Capital - Organizational Performance & Strategy / City Wide / City Hall \$2 221098-037 Minor Capital - Strategic Communications / City Wide / City Hall \$23 221098-041 Minor Capital - Planning / City Wide / City Hall \$30 221098-042 Minor Capital - Environment and Development Engineering / City Wide / City Hall	221098-013	Minor Capital - Community Services / City Wide / City Hall	\$5
221098-016 Minor Capital - Recreation / City Wide / City Hall \$7 221098-017 Minor Capital - Service Brampton / City Wide / City Hall \$3 221098-018 Minor Capital - Building / City Wide / City Hall \$15 221098-019 Minor Capital - Performing Arts / City Wide / City Hall \$5 221098-020 Minor Capital - Corporate Projects, Policy & Liaison / City Wide / City Hall \$10 221098-021 Minor Capital - Corporate Projects, Policy & Liaison / City Wide / City Hall \$2 221098-022 Minor Capital - Risk & Insurance / City Wide / City Hall \$10 221098-030 Minor Capital - CAO / City Wide / City Hall \$2 221098-031 Minor Capital - City Clerk / City Wide / City Hall \$4 221098-033 Minor Capital - Human Resources / City Wide / City Hall \$2 221098-034 Minor Capital - Organizational Performance & Strategy / City Wide / City Hall \$2 221098-037 Minor Capital - Strategic Communications / City Wide / City Hall \$2 221098-041 Minor Capital - Planning / City Wide / City Hall \$30 221098-042 Minor Capital - Capital Works / City Wide / City Hall \$10 221098-043 Minor Capital - Capital Works / City Wide / City Hall \$1	221098-014	Minor Capital - Facilities Operations & Maintenance / City Wide / City Hall	\$5
221098-017Minor Capital - Service Brampton / City Wide / City Hall\$3221098-018Minor Capital - Building / City Wide / City Hall\$15221098-019Minor Capital - Performing Arts / City Wide / City Hall\$5221098-020Minor Capital - Economic Development / City Wide / City Hall\$10221098-021Minor Capital - Corporate Projects, Policy & Liaison / City Wide / City Hall\$2221098-022Minor Capital - Risk & Insurance / City Wide / City Hall\$10221098-030Minor Capital - CAO / City Wide / City Hall\$2221098-031Minor Capital - City Clerk / City Wide / City Hall\$4221098-033Minor Capital - Human Resources / City Wide / City Hall\$14221098-034Minor Capital - Internal Audit / City Wide / City Hall\$2221098-035Minor Capital - Organizational Performance & Strategy / City Wide / City Hall\$2221098-037Minor Capital - Strategic Communications / City Wide / City Hall\$2221098-041Minor Capital - Planning / City Wide / City Hall\$30221098-042Minor Capital - Capital Works / City Wide / City Hall\$10221098-043Minor Capital - Environment and Development Engineering / City Wide / City Hall\$10221098-044Minor Capital - Parks / City Wide / City Hall\$10221098-044Minor Capital - Parks / City Wide / City Hall\$10	221098-015	Minor Capital - Realty Services / City Wide / City Hall	\$3
221098-018 Minor Capital - Building / City Wide / City Hall \$5 221098-019 Minor Capital - Performing Arts / City Wide / City Hall \$5 221098-020 Minor Capital - Economic Development / City Wide / City Hall \$10 221098-021 Minor Capital - Corporate Projects, Policy & Liaison / City Wide / City Hall \$2 221098-022 Minor Capital - Risk & Insurance / City Wide / City Hall \$10 221098-030 Minor Capital - CAO / City Wide / City Hall \$2 221098-031 Minor Capital - City Clerk / City Wide / City Hall \$4 221098-033 Minor Capital - Human Resources / City Wide / City Hall \$14 221098-034 Minor Capital - Internal Audit / City Wide / City Hall \$2 221098-035 Minor Capital - Organizational Performance & Strategy / City Wide / City Hall \$2 221098-037 Minor Capital - Strategic Communications / City Wide / City Hall \$3 221098-041 Minor Capital - Planning / City Wide / City Hall \$3 221098-042 Minor Capital - Capital Works / City Wide / City Hall \$10 221098-043 Minor Capital - Environment and Development Engineering / City Wide / City Hall \$10 221098-044 Minor Capital - Parks / City Wide / City Hall \$10 221098-044 Minor Capital - Parks / City Wide / City Hall \$10	221098-016	Minor Capital - Recreation / City Wide / City Hall	\$7
221098-019 Minor Capital - Performing Arts / City Wide / City Hall \$10 221098-020 Minor Capital - Economic Development / City Wide / City Hall \$12 221098-021 Minor Capital - Corporate Projects, Policy & Liaison / City Wide / City Hall \$10 221098-022 Minor Capital - Risk & Insurance / City Wide / City Hall \$10 221098-030 Minor Capital - CAO / City Wide / City Hall \$2 221098-031 Minor Capital - City Clerk / City Wide / City Hall \$4 221098-033 Minor Capital - Human Resources / City Wide / City Hall \$14 221098-034 Minor Capital - Internal Audit / City Wide / City Hall \$2 221098-035 Minor Capital - Organizational Performance & Strategy / City Wide / City Hall \$2 221098-037 Minor Capital - Strategic Communications / City Wide / City Hall \$30 221098-041 Minor Capital - Planning / City Wide / City Hall \$30 221098-042 Minor Capital - Capital Works / City Wide / City Hall \$10 221098-043 Minor Capital - Environment and Development Engineering / City Wide / City Hall \$10 221098-044 Minor Capital - Parks / City Wide / City Hall \$10	221098-017	Minor Capital - Service Brampton / City Wide / City Hall	\$3
221098-020Minor Capital - Economic Development / City Wide / City Hall\$10221098-021Minor Capital - Corporate Projects, Policy & Liaison / City Wide / City Hall\$2221098-022Minor Capital - Risk & Insurance / City Wide / City Hall\$10221098-030Minor Capital - CAO / City Wide / City Hall\$2221098-031Minor Capital - City Clerk / City Wide / City Hall\$4221098-033Minor Capital - Human Resources / City Wide / City Hall\$14221098-034Minor Capital - Internal Audit / City Wide / City Hall\$2221098-035Minor Capital - Organizational Performance & Strategy / City Wide / City Hall\$2221098-037Minor Capital - Strategic Communications / City Wide / City Hall\$23221098-041Minor Capital - Planning / City Wide / City Hall\$30221098-042Minor Capital - Capital Works / City Wide / City Hall\$10221098-043Minor Capital - Environment and Development Engineering / City Wide / City Hall\$10221098-044Minor Capital - Parks / City Wide / City Hall\$10221098-044Minor Capital - Parks / City Wide / City Hall\$10	221098-018	Minor Capital - Building / City Wide / City Hall	\$15
221098-021Minor Capital - Corporate Projects, Policy & Liaison / City Wide / City Hall\$2221098-022Minor Capital - Risk & Insurance / City Wide / City Hall\$10221098-030Minor Capital - CAO / City Wide / City Hall\$2221098-031Minor Capital - City Clerk / City Wide / City Hall\$4221098-033Minor Capital - Human Resources / City Wide / City Hall\$14221098-034Minor Capital - Internal Audit / City Wide / City Hall\$2221098-035Minor Capital - Organizational Performance & Strategy / City Wide / City Hall\$2221098-037Minor Capital - Strategic Communications / City Wide / City Hall\$23221098-041Minor Capital - Planning / City Wide / City Hall\$30221098-042Minor Capital - Capital Works / City Wide / City Hall\$10221098-043Minor Capital - Environment and Development Engineering / City Wide / City Hall\$10221098-044Minor Capital - Parks / City Wide / City Hall\$7	221098-019	Minor Capital - Performing Arts / City Wide / City Hall	\$5
221098-022Minor Capital - Risk & Insurance / City Wide / City Hall\$10221098-030Minor Capital - CAO / City Wide / City Hall\$2221098-031Minor Capital - City Clerk / City Wide / City Hall\$4221098-033Minor Capital - Human Resources / City Wide / City Hall\$14221098-034Minor Capital - Internal Audit / City Wide / City Hall\$2221098-035Minor Capital - Organizational Performance & Strategy / City Wide / City Hall\$2221098-037Minor Capital - Strategic Communications / City Wide / City Hall\$23221098-041Minor Capital - Planning / City Wide / City Hall\$30221098-042Minor Capital - Capital Works / City Wide / City Hall\$10221098-043Minor Capital - Environment and Development Engineering / City Wide / City Hall\$10221098-044Minor Capital - Parks / City Wide / City Hall\$7	221098-020	Minor Capital - Economic Development / City Wide / City Hall	\$10
221098-030Minor Capital - CAO / City Wide / City Hall\$2221098-031Minor Capital - City Clerk / City Wide / City Hall\$4221098-033Minor Capital - Human Resources / City Wide / City Hall\$14221098-034Minor Capital - Internal Audit / City Wide / City Hall\$2221098-035Minor Capital - Organizational Performance & Strategy / City Wide / City Hall\$2221098-037Minor Capital - Strategic Communications / City Wide / City Hall\$23221098-041Minor Capital - Planning / City Wide / City Hall\$30221098-042Minor Capital - Capital Works / City Wide / City Hall\$10221098-043Minor Capital - Environment and Development Engineering / City Wide / City Hall\$10221098-044Minor Capital - Parks / City Wide / City Hall\$7	221098-021	Minor Capital - Corporate Projects, Policy & Liaison / City Wide / City Hall	\$2
221098-031Minor Capital - City Clerk / City Wide / City Hall\$4221098-033Minor Capital - Human Resources / City Wide / City Hall\$14221098-034Minor Capital - Internal Audit / City Wide / City Hall\$2221098-035Minor Capital - Organizational Performance & Strategy / City Wide / City Hall\$2221098-037Minor Capital - Strategic Communications / City Wide / City Hall\$23221098-041Minor Capital - Planning / City Wide / City Hall\$30221098-042Minor Capital - Capital Works / City Wide / City Hall\$10221098-043Minor Capital - Environment and Development Engineering / City Wide / City Hall\$10221098-044Minor Capital - Parks / City Wide / City Hall\$7	221098-022	Minor Capital - Risk & Insurance / City Wide / City Hall	\$10
221098-033Minor Capital - Human Resources / City Wide / City Hall\$14221098-034Minor Capital - Internal Audit / City Wide / City Hall\$2221098-035Minor Capital - Organizational Performance & Strategy / City Wide / City Hall\$2221098-037Minor Capital - Strategic Communications / City Wide / City Hall\$23221098-041Minor Capital - Planning / City Wide / City Hall\$30221098-042Minor Capital - Capital Works / City Wide / City Hall\$10221098-043Minor Capital - Environment and Development Engineering / City Wide / City Hall\$10221098-044Minor Capital - Parks / City Wide / City Hall\$7	221098-030	Minor Capital - CAO / City Wide / City Hall	\$2
221098-034Minor Capital - Internal Audit / City Wide / City Hall\$2221098-035Minor Capital - Organizational Performance & Strategy / City Wide / City Hall\$2221098-037Minor Capital - Strategic Communications / City Wide / City Hall\$23221098-041Minor Capital - Planning / City Wide / City Hall\$30221098-042Minor Capital - Capital Works / City Wide / City Hall\$10221098-043Minor Capital - Environment and Development Engineering / City Wide / City Hall\$10221098-044Minor Capital - Parks / City Wide / City Hall\$7	221098-031	Minor Capital - City Clerk / City Wide / City Hall	\$4
221098-035Minor Capital - Organizational Performance & Strategy / City Wide / City Hall\$2221098-037Minor Capital - Strategic Communications / City Wide / City Hall\$23221098-041Minor Capital - Planning / City Wide / City Hall\$30221098-042Minor Capital - Capital Works / City Wide / City Hall\$10221098-043Minor Capital - Environment and Development Engineering / City Wide / City Hall\$10221098-044Minor Capital - Parks / City Wide / City Hall\$7	221098-033	Minor Capital - Human Resources / City Wide / City Hall	\$14
221098-037Minor Capital - Strategic Communications / City Wide / City Hall\$23221098-041Minor Capital - Planning / City Wide / City Hall\$30221098-042Minor Capital - Capital Works / City Wide / City Hall\$10221098-043Minor Capital - Environment and Development Engineering / City Wide / City Hall\$10221098-044Minor Capital - Parks / City Wide / City Hall\$7	221098-034	Minor Capital - Internal Audit / City Wide / City Hall	\$2
221098-041Minor Capital - Planning / City Wide / City Hall\$30221098-042Minor Capital - Capital Works / City Wide / City Hall\$10221098-043Minor Capital - Environment and Development Engineering / City Wide / City Hall\$10221098-044Minor Capital - Parks / City Wide / City Hall\$7	221098-035	Minor Capital - Organizational Performance & Strategy / City Wide / City Hall	\$2
221098-042Minor Capital - Capital Works / City Wide / City Hall\$10221098-043Minor Capital - Environment and Development Engineering / City Wide / City Hall\$10221098-044Minor Capital - Parks / City Wide / City Hall\$7	221098-037	Minor Capital - Strategic Communications / City Wide / City Hall	\$23
221098-043Minor Capital - Environment and Development Engineering / City Wide / City Hall\$10221098-044Minor Capital - Parks / City Wide / City Hall\$7	221098-041	Minor Capital - Planning / City Wide / City Hall	\$30
221098-044 Minor Capital - Parks / City Wide / City Hall \$7	221098-042	Minor Capital - Capital Works / City Wide / City Hall	\$10
	221098-043	Minor Capital - Environment and Development Engineering / City Wide / City Hall	\$10
221098-045 Minor Capital - Road Maintenance, Operations & Fleet / City Wide / City Hall \$10	221098-044	Minor Capital - Parks / City Wide / City Hall	\$7
	221098-045	Minor Capital - Road Maintenance, Operations & Fleet / City Wide / City Hall	\$10

Fire & Emergency Services

2022 Capital Budget - Project Detail Summaries (\$000s)



Fire & Emergency Services Dispatch Upgrade & Equipment - \$200

The Joint Fire Communications Centre (JFCC) is managed by Brampton Fire and Emergency Services on behalf of Mississauga Fire and Caledon Fire. This program is for the replacement and upgrade of communication related equipment.

Proposed	Funding Sources	
Res#4-Asse	t R&R	\$200
Project	Title / Ward / Location	Amount

Fire & Emergency Services Emergency Measures Initiatives - \$100

Continued measures introduced to allow the City to successfully cope with emergencies and respond to the needs of citizens and businesses in a timely and appropriate fashion. These may include emergency preparedness, response, evacuation, recovery planning programs as well as continuity of municipal services initiatives.

Proposed Funding Sources			
Res#4-Asset R&R			
Project	Title / Ward / Location	Amount	
222610-001	Emergency Measures Initiatives / City Wide / City Wide	\$100	

Fire & Emergency Services Fire Fighting Equipment - \$280

The replacement of bunker gear, helmets, nozzles, hoses, cylinders and other equipment. The NFPA standards dictate that protective clothing needs to be replaced every 10-years. Every Fire Fighter has 2-sets, thereby requiring one set to be replaced every 5-years. All other equipment will require replacement due to unreliability and additional legislative requirements.

Proposed	Funding Sources	
Res#4-Asset	t R&R	\$280
Project	Title / Ward / Location	Amount
222460-001	Fire Fighting Equipment / City Wide / City Wide	\$280

Fire & Emergency Services Fire Miscellaneous Initiatives - \$300

Miscellaneous initiatives including station furniture, fixtures, equipment, medical equipment, fitness equipment and minor capital.

Proposed	Funding Sources	
Res#4-Asset R&R \$3		
Project	Title / Ward / Location	Amount
222110-001	Fire Miscellaneous Initiatives / City Wide / City Wide	\$300



Fire & Emergency Services

2022 Capital Budget - Project Detail Summaries (\$000s)



Fire & Emergency Services Vehicle Replacement - \$2,950

Replacement of various Fire Department vehicles as per replacement lifecycle program (5 year replacement for District Chief vehicles, 8 year replacement for staff vehicles, and 12 year replacement for pumpers/aerials).

NOTE: Costs for the individual components of this capital project may vary from these estimates and therefore there may be some reallocation of funding between these components.

Proposed Funding Sources Res#4-Asset R&R \$2,950		
Project	Title / Ward / Location	Amount
222310-001	Aerial-204 / City Wide / City Wide	\$1,700
222310-002	Tanker-209 / City Wide	\$600
222310-003	Rehab-201 / City Wide / City Wide	\$150
222310-004	Command Post-208 / City Wide / City Wide	\$500

Legislative Services 2022 Capital Budget - Project Detail Summaries (\$000s)



Enforcement & By-law Services Minor Capital - Enforcement - \$40

Proposed	d Funding Sources	
Res#4-Asse	et R&R	\$40
Project	Title / Ward / Location	Amount
221193-099	Enforcement Minor Capital	\$40

Mayor & Members Of Council

2022 Capital Budget - Project Detail Summaries (\$000s)



Members of Council Technology Acquisition / Refresh - \$55

The elected Members of City Council are entitled and provided with Information Technology productivity solutions (i.e. computers, tablets, peripherals, mobile phones and software solutions). As part of the Technology Refresh Program, Members' IT equipment is replaced at the beginning of a new council term.

Proposed	Funding Sources	
Res#4-Asset	t R&R	\$55
Project	Title / Ward / Location	Amount
221430-001	Council IT Acquisition / City Wide	<u>\$55</u>

2022 Capital Budget - Project Detail Summaries (\$000s)



Development Services Community Improvement Plan Program - \$300

The Community Improvement Plan (CIP) is a very important component of Brampton's Central Area redevelopment program. This grant is set to promote redevelopment, revitalization and increase the quality of the built environment, the image and marketability of the core area of Downtown.

NOTE: Costs for the individual components of this capital project may vary from these estimates and therefore there may be some reallocation of funding between these components.

Proposed Funding Sources Res#88-Downtown DC Waiver		
Project	Title / Ward / Location	Amount
227827-001	CIP-Building Improvement Program Grant / Ward 01 / Ward 03 / Ward 04 / Ward 05 / Downtown Brampton	\$150
227827-002	CIP-Façade Improvement Program Grant / Ward 01 / Ward 03 / Ward 04 / Ward 05 / Downtown Brampton	\$150

Economic Development Algoma University Expansion - \$2,400

Algoma University is expanding its footprint and course offerings in downtown Brampton. The next phase of Algoma's expansion will bring the student yield from 500 to 1000 + students and will create an additional 10,000 sq.ft. of classroom, student and office administration space.

In support of the expansion the City agreed to contribute up to \$7.3 million over three years, which will lead to course offerings in Community Economic and Social Development, Computer Science and Psychology.

Proposed	Funding Sources	
Res#100-Le	gacy Fund	\$2,400
Project	Title / Ward / Location	Amount
207829-001	Algoma University Expansion / Downtown	\$2,400

Economic Development B-Hive - \$1,000

Located at 8 Nelson Street, the international soft-landing space will be the first of its kind in Brampton and reflective of the growing strategic vision for the city. The space will be an incubator where international entrepreneurs can connect, collaborate and share experiences related to starting their new business in Canada, with direct access to all of the amenities and services readily available within the Brampton Innovation District. Through the Start Up Visa program, they will be provided with programming and mentorship through the City's partner, the Toronto Business Development Centre.

Proposed	Proposed Funding Sources		
Res#4-Asse	t R&R	\$1,000	
Project	Title / Ward / Location	Amount	
217985-001	B-Hive	\$1,000	

2022 Capital Budget - Project Detail Summaries (\$000s)



Economic Development Cybersecure Catalyst - \$1,400

Located in downtown Brampton, the Rogers Cybersecure Catalyst is a not-for-profit organization, owned and operated by Ryerson University with substantial connections to the university's faculty and students. The Catalyst has a broad mandate to empower Canadians and Canadian businesses through training, research and education in cybersecurity.

The Catalyst will convene leaders from industry, government and academia to share best practices and develop strategy in an environment of open collaboration and cooperation. This partnership between industry, government and academia signals a strong commitment to collaborate to tackle the challenges and seize the opportunities in cybersecurity.

The City of Brampton will provide support for the Catalyst's programming, including the physical establishment of the Catalyst's training centre, commercial accelerator, and simulated security operations centre.

Proposed	Funding Sources	
Res#100-Le	gacy Fund	\$1,400
Project	Title / Ward / Location	Amount
191206-001	Cybersecure Catalyst / Downtown	\$1,400

Planning, Building & Economic Development Planning & Development Services Planning Vision Implementation - \$250

To complete the implementation of the Planning Vision exercise which includes focused community engagement activities and further research on how to implement the Vision.

Proposed	Funding Sources	
Growth Stud	ies & Other (Dev Chg Reserves)	\$113
Res#4-Asset	t R&R	\$137
Project	Title / Ward / Location	Amount
227001-001	Planning Vision Implementation / City Wide	\$250

Policy Planning Bram West North Area Study - \$250

The Bram West North Area Study will inform a review and update to the existing policies and land use designations in north portion of Secondary Plan 40(a). This study will be informed by new legislation and Provincial direction, such as the refined GTA West Corridor. As well as, the recommendation in the Brampton 2040 Vision to develop a Town Centre in this area. Major inputs to this Study include: a review of environmental conditions and stormwater locations, the development of a road network that syncs with the Bram West Extension (subject to a separate EA process) and, a land use concept that revisits the upscale executive housing policies which presently apply

\$125
\$125
Amount
\$250

2022 Capital Budget - Project Detail Summaries (\$000s)



Policy Planning Downtown Plan - \$200

The Integrated Downtown Plan will address the Brampton 2040 Vision's call for Downtown Brampton to be transformed through infrastructure upgrades, urban design, land use, and programming interventions that build on the centre's character as an economic driver, regional cultural hub and an emerging innovation district. For the 2018-2022 Term of Council, it is a Priority to Unlock Downtown. This includes improving livability and prosperity of the Downtown by focusing on local employment opportunities, neighbourhood services, programs, quality public spaces, and co-ordinating the range of active capital projects underway in the Downtown

Proposed	Funding Sources	
Growth Stud	ies & Other (Dev Chg Reserves)	\$100
Res#4-Asse	Res#4-Asset R&R	
Project	Title / Ward / Location	Amount
227820-001	Downtown Plan	\$200

Policy Planning Official Plan Review - \$250

The Official Plan Review required by Provincial legislation will focus on areas such as office strategy, employments lands, retail, transportation, heritage, intensification corridors and complete communities. Funding will be required for retaining consultants as required and two contract positions to support this comprehensive undertaking

Proposed	Funding Sources	
Growth Studies & Other (Dev Chg Reserves)		\$112
Res#4-Asset	R&R	\$138
Project	Title / Ward / Location	Amount
227400-001	Official Plan Review / City Wide	\$250

Policy Planning Studies - \$500

City-wide strategy and action-plan including goals and targets on transforming the City into an age-friendly community and addressing Brampton's current state of housing affordability, including a policy review, assessment of affordable housing tools, and development of draft OP policies. Also undertaking a comprehensive review of the Village of Churchville Heritage Conservation District Plan and to provide recommendations for updating its guidelines following best practices, emerging trends and conformity with recognized heritage protocols and standards.

Funding Sources	
ies & Other (Dev Chg Reserves)	\$175
t R&R	\$325
Title / Ward / Location	Amount
Designated MTSA Integrated Plans / Ward 01 / Ward 03	\$350
Heritage Studies / City Wide	\$150
į	res & Other (Dev Chg Reserves) R&R Title / Ward / Location Designated MTSA Integrated Plans / Ward 01 / Ward 03

2022 Capital Budget - Project Detail Summaries (\$000s)



Policy Planning Public Realm Implementation Plan - \$200

Drawings and procedure templates for implementing public realm improvements within Uptown, Downtown, and Queen Street precincts. Key components include "Street for People and Vision Zero Pedestrian Realm Design" - urban planting, street furniture, lighting, way-finding; "Age-friendly Urban Public Spaces Design" - design for four seasons use, accessibility and 24-hour safe environment; "Urban Greenway Cognitive Friendly Design" - trail-heads, look-outs, boardwalks, nature interface; "Public Art and Place-Making Design" - design for animating and culturally distinct environments

Proposed	Funding Sources	
Growth Stud	ies & Other (Dev Chg Reserves)	\$100
Res#4-Asset	R&R	\$100
Project	Title / Ward / Location	Amount
227941-001	Public Realm Implementation Plan	\$200

Transportation Planning Transportation Master Plan (TMP) - \$50

To undertake the scheduled 5-year review of the City's Transportation Master Plan, implementing the Brampton 2040 Vision, including but not limited to policy updates (e.g, Official Plan), and undertaking associated studies and activities that support/advance the TMP, prioritizing more sustainable and healthier transportation options for Brampton residents including walking, cycling, and transit.

Proposed	Funding Sources	
Growth Stud	lies & Other (Dev Chg Reserves)	\$25
Res#4-Asse	t R&R	\$25
Project	Title / Ward / Location	Amount
227360-001	Transportation Master Plan (TMP) / City Wide / City Wide	\$50

Transportation Planning Transportation Modelling & Data Analytics - \$25

The continued development and improvement of the City's transportation demand modelling capabilities and other data collection and monitoring activities that support Transportation Master Plan and associated transportation studies, reviews, implementation and monitoring.

Proposed	Funding Sources	
Growth Studies & Other (Dev Chg Reserves)		\$12
Res#4-Asset R&R		\$13
Project	Title / Ward / Location	Amount
227357-001	Transportation Modelling & Data Analytics	\$25

2022 Capital Budget - Project Detail Summaries (\$000s)



Building Design & Construction Facilities Repair & Replacement Facilities Repair & Replacement - \$16,492

General repair, replacement (State of Good Repair), alterations and renovations at City wide facilities. Projects are prioritized to address: health and safety, legislative requirements; end of life expectancy; functional obsolescence and enhancements to the delivery of City services. The nature of the projects include, but are not limited to, roofing, structural, mechanical, electrical, building finishes, equipment and systems.

NOTE: Costs for the individual components of this capital project may vary from these estimates, resulting in reallocation of funding to different facilities throughout the City.

Proposed	Funding Sources	
Res#4-Asset	t R&R	\$14,894
Res#91-Fed	eral Gas Tax	\$1,598
Project	Title / Ward / Location	Amount
191650-S	City Hall	\$1,500
201650-S	Centennial Recreation Centre	\$399
201650-S	POA Court House	\$211
201650-S	Rose Theatre	\$244
201650-S	South Fletcher's Sportsplex	\$4,245
221650-213	Change Room Renovations (Riverstone - 195 Don Minaker Drive) / Ward 08 / Riverstone	\$180
221650-214	Office Area Renovations (Riverstone - 195 Don Minaker Drive) / Ward 08 / Riverstone	\$77
221650-S	185 Clark Blvd - Clark Facility	\$251
221650-S	55 Queen	\$71
221650-S	Bramalea Transit Terminal	\$32
221650-S	Brampton Curling Club	\$690
221650-S	Brampton Public Library (Four Corners)	\$326
221650-S	Brampton Soccer Centre	\$189
221650-S	Cassie Campbell Community Centre	\$286
221650-S	Central Public School Recreation & Arts Centre	\$235
221650-S	Century Gardens Recreation Centre	\$177
221650-S	Chinguacousy Park	\$37
221650-S	Chris Gibson Recreation Centre	\$10
221650-S	City Hall	\$115
221650-S	City Hall Parking	\$113
221650-S	City Wide	\$447
221650-S	Civic Centre	\$1,500
221650-S	Earnscliffe Recreation Centre	\$50
221650-S	Eldorado Park & Outdoor Pool	\$23
221650-S	Ellen Mitchell Recreation Centre	\$503
221650-S	Emergency/Contingency Funds	\$1,500
221650-S	FCCC – Unit 1	\$32
221650-S	FCCC Seniors Centre	\$12
221650-S	Fire Life Safety Centre	\$56
221650-S	Fire Station 207	\$50
221650-S	Fire Station 209	\$30

2022 Capital Budget - Project Detail Summaries (\$000s)



221650-S	Gage Park - Recreation Programming	\$19
221650-S	Gore Meadows Community Centre & Library	\$143
221650-S	Greenbriar Recreation Centre	\$156
221650-S	Jim Archdekin Recreation Centre	\$88
221650-S	Ken Giles Recreation Centre	\$19
221650-S	Knightsbridge Community & Senior Citizen's Centre	\$244
221650-S	Market Square Parking Garage	\$55
221650-S	McMurchy Recreation Centre	\$227
221650-S	Peel Village Golf Course	\$27
221650-S	POA Court House	\$41
221650-S	Professor's Lake Recreation Centre	\$71
221650-S	Project Validation Team	\$665
221650-S	Resolution of Contract Disputes	\$300
221650-S	Rose Theatre	\$300
221650-S	South Fletcher's Sportsplex	\$272
221650-S	Terry Miller Recreation Centre	\$274

Building Design & Construction Interior Design Services Interior Design Services - \$1,085

All accommodation related general repairs, replacements, alterations and renovations within facilities City wide occupied by City staff. Projects are prioritized to address: health and safety, legislative requirements; end of life expectancy; functional obsolescence and enhancements to the delivery of City services. The nature of the projects include, but are not limited to, staff exits, new hires, accommodation special needs, building finishes, administrative space equipment and systems.

NOTE: Costs for the individual components of this capital project may vary from these estimates, resulting in reallocation of funding to different facilities throughout the City.

Proposed	Proposed Funding Sources		
Res#4-Asset	t R&R	\$1,085	
Project	Title / Ward / Location	Amount	
221900-001	Annual Corporate Churn and Workplace Strategy / City Wide / Various	\$750	
221900-003	Wayfinding Signage Program / City Wide / Various	\$100	
221900-100	Interior Design Services / City Wide / Various	\$235	

2022 Capital Budget - Project Detail Summaries (\$000s)



Building Design & Construction New Construction Caledon Barn Restoration - \$1,000

The "Friends of the Historic Bovaird House" purchased a historic Caledon barn known as the Robinson Barn as a potential addition to the Bovaird House site. The intent of the barn is to house and display period farm tools and equipment as well as ploughs, sleighs and carriages.

Proposed	Funding Sources	
Res#4-Asse	t R&R	\$1,000
Project	Title / Ward / Location	Amount
		\$1,000

Building Design & Construction New Construction Centennial Community Centre Addition and Renovation - \$1,800

The Centennial Community Centre is currently leased to the Royal Canadian Legion. The Legion has requested minor renovations and a building additon to provide a second hall.

Proposed	Funding Sources	
Cost Recove	ery-Other	\$500
Res#91-Fed	eral Gas Tax	\$1,300
Project	Title / Ward / Location	Amount
225520-003	Centennial Recreation Centre - Construction for Addition and Renovation / Ward 03 / Centennial Recreation Centre	\$1,800

Building Design & Construction New Construction Central Storage Facility - \$2,000

To provide a City-owned storage facility central to the Downtown. This facility is to meet storage needs for all City departments and potential City affiliates. The facility will warehouse a broad range of items such as documents, furniture, seasonal furniture, seasonal decorations, building maintenace products, equipment and stage sets.

Proposed	Funding Sources	
Res#4-Asset R&R		
Project	Title / Ward / Location	Amount
221587-002	Downtown Storage - Design / Ward 01 / Ward 03	\$2,000

2022 Capital Budget - Project Detail Summaries (\$000s)



Building Design & Construction New Construction Century Gardens - Youth Centre - \$9,540

This project includes demolition of the existing Century Gardens Lawn Bowling facility and construction of a new 12,000 sf Youth Hub. This facility will promote youth wellness by providing indoor and outdoor programming.

Proposed	Funding Sources	
Cost Recove	ry-Regional	\$5,690
Recreation (Dev Chg Reserves)		\$2,642
Res#91-Fede	eral Gas Tax	\$1,208
Project	Title / Ward / Location	Amount
205651-003	Century Gardens - Youth Centre - Construction	\$9,540

Building Design & Construction New Construction FCCC 1 & 2 Court Yard Infill - \$3,500

The courtyard infill will provide approximately 8,000 sf of administration and training space on a one storey addition. The addition with have a lower level that will house a state of the art facility to train Building Inspectors and By-Law enforcement officers.

Proposed Funding Sources			
Res#4-Asset R&R			
Project	Title / Ward / Location	Amount	
205120-003	FCCC 1 & 2 Court Yard Infill - Construction	\$3,500	

Building Design & Construction New Construction Fire Station 215 - \$800

Land selection and acquisition due diligence, design and construction of Fire Station 215.

Proposed	Funding Sources	
Res#4-Asset R&R		
Project	Title / Ward / Location	Amount
222520-002	Fire Station 215 - Design / TBD	\$800

2022 Capital Budget - Project Detail Summaries (\$000s)



Building Design & Construction New Construction Fire Station 216 - \$800

Land selection and acquisition due diligence, design and construction of Fire Station 216.

Proposed	Funding Sources	
Res#4-Asset	R&R	\$800
Project	Title / Ward / Location	Amount
222516-002	Fire Station 216 - Design / TBD	\$800

Building Design & Construction New Construction Greenbriar Recreation Centre - \$1,000

Greenbriar Recreation Centre is part of the Renewal of Bramalea Recreation facilities. It is part of a larger plan to address aging facilities that include Howden, Balmoral and Chris Gibson. Once the new Chris Gibson ice rink is complete, the Greenbriar rink is to be decommissioned. This project includes the decommissioning of the rink refrigeration system and conversion into a dry-floor arena with related amenities. The arena will also undergo building cladding upgrades and interior renovations to support the new programming.

Proposed	Funding Sources	
Res#4-Asset R&R		
Project	Title / Ward / Location	Amount
225790-002	Greenbriar Recreation Centre - Design / Ward 08 / Greenbriar Recreation Centre	\$1,000

Building Design & Construction New Construction Howden Recreation Centre - \$21,000

The Howden Recreation Centre redevelopment involves demolition of the existing recreation centre. It also includes a land exchange with the Dufferin-Peel Catholic District School Board and as part of this exchange the City will construct a new sports field. This new facility development will include design and construction of an entirely new recreation centre of approximately 40,000 - 50,000 sf. Programming is to include a new gymnasium, fitness and studio space, multi-purpose rooms and facility support spaces. Programming is also to incorporate spaces for external community user groups to operate out of this facility.

Proposed	Funding Sources	
Recreation (I	Dev Chg Reserves)	\$10,468
Res#91-Fede	eral Gas Tax	\$10,532
Project	Title / Ward / Location	Amount
185600-003	Howden Recreation Centre - Construction / Ward 07 / Howden Recreation Centre	\$21,000

2022 Capital Budget - Project Detail Summaries (\$000s)



Building Design & Construction New Construction Memorial Arena - Junior A/B Expansion - \$1,020

The project will provide additional administration space and change rooms for the Junior A and B teams that utilize Memorial Arena.

Proposed	Funding Sources	
Recreation (I	Dev Chg Reserves)	\$1,020
Project	Title / Ward / Location	Amount
205631-003	Memorial Arena - Junior A/B Expansion - Construction	\$1,020

Building Design & Construction New Construction Mississauga / Embleton Community Centre - \$8,000

The Mississauga Embleton Recreation Centre is a new development to serve the growing needs of south-west Brampton. This new development will include indoor and outdoor programming. There will also be a future secondary school located on the adjacent property, the developments are to be closely coordinated to maximize programming and services for the community.

Proposed	Funding Sources	
Recreation (I	Dev Chg Reserves)	\$8,000
Project	Title / Ward / Location	Amount
225700-002	Embleton Recreation Centre - Design / Ward 06 / Embleton Recreation Centre	\$8,000

Building Design & Construction New Construction New Facilities Development - \$1,040

With a multitude of new facilities required to be built to respond to growth, these funds are required to commence detailed due diligence, scope refinement, establish timelines, create capital budget details for Council consideration, as well as to ensure that proper signage, accessibility, fixtures, equipment and other occupancy-related matters are in place.

NOTE: Costs for the individual components of this capital project may vary from these estimates, resulting in reallocation of funding between these components.

Proposed	Funding Sources	
Res#4-Asset	t R&R	\$1,040
Project	Title / Ward / Location	Amount
221518-001	New Facilities Development / City Wide / Various	\$300
221518-501	Project Development Team / City Wide / Various	\$740

2022 Capital Budget - Project Detail Summaries (\$000s)



Building Design & Construction New Construction Sports Hall of Fame - \$2,380

This project is to fund a permanent Sports Hall of Fame to display Brampton's sporting history and ongoing achievements. The facility will house fixed and interactive displays. The 4,000 sf Sports Hall of Fame is to be integrated into the new Victoria Park Arena facility. This funding is for shell construction only and does not include interior fit-up.

Proposed	Funding Sources	
Res#91-Fed	eral Gas Tax	\$2,380
Project	Title / Ward / Location	Amount
	Title / Trailer / Education	Alliount

Capital Works Bramalea Transit Terminal Repairs - \$5,000

To rectify the pavement and drainage problems of Bramalea Transit Terminal. This project includes removal and replacement of concrete pavement in the bus traffic area, repairs or removal and replacement of concrete surface in the concrete pedestrian platforms, removal and replacement of storm sewer system.

Proposed	Funding Sources	
Res#4-Asset	t R&R	\$5,000
Project	Title / Ward / Location	Amount
222830-001	Bramalea Transit Terminal Repairs / Ward 07 / Central Park Drive	\$5,000

Capital Works Bridge Repairs - \$8,920

Miscellaneous bridge repairs selected from the Bridge Inventory Management Program. The bridge repairs program is required to maintain bridges to minimum standards. Ongoing bridge maintenance and rehabilitation will result in extended asset life.

Proposed	Funding Sources	
Res#4-Asset	t R&R	\$170
Res#91-Fed	eral Gas Tax	\$8,750
Project	Title / Ward / Location	Amount
224230-001	Bridge Repairs / City Wide / Various Locations	\$7,500
224230-002	Chinguacousy Pedestrian At Queen Street / Ward 07 / City Wide	\$170
224230-003	Torbram Road over Mimico Creek / Ward 03 / City Wide	\$1,250

2022 Capital Budget - Project Detail Summaries (\$000s)



Capital Works Concrete Road Construction - \$1,300

There are concrete roads that are deteriorating in various wards and require rehabilitation in order to maintain the condition level.

Proposed	Funding Sources	
Res#91-Fed	eral Gas Tax	\$1,300
Project	Title / Ward / Location	Amount
223835-001	Concrete Road Construction / City Wide	\$1,300

Capital Works Environmental Assessments - \$1,550

Environmental Assessments are required to satisfy the Environmental Assessments Act for capital projects such as road widening and new road construction.

NOTE: Costs for the individual components of this capital project may vary from these estimates and therefore there may be some reallocation of funding between these components.

Proposed	Funding Sources	
Bramwest Pl	Bramwest Pkwy (Dev Chg Reserves)	
Res#4-Asset	R&R	\$37
Roads & Eng	gineering (Dev Chg Reserves)	\$713
Project	Title / Ward / Location	Amount
224500-003	Heritage Road / Ward 06 / Rivermont Road to Bovaird Drive	\$750
224500-004	Bramwest Parkway / Ward 06 / Financial Drive to North of Embleton Road	\$800

Capital Works Goreway Drive Widening - \$36,000

To alleviate traffic congestion due to development growth. The project will include: Widening between Cottrelle Boulevard and Countryside Drive from 2 lanes rural to 4 lanes urban, multi-use path on both sides, intersection improvements including new traffic signal and cross-ride signal, new streetlights, streetscape improvements and landscape improvements. The project also includes new watermain construction and the cost to be recovered from Region of Peel.

Proposed	Funding Sources	
Cost Recove	ry-Other	\$11,000
Res#4-Asset	R&R	\$1,250
Roads & Eng	gineering (Dev Chg Reserves)	\$23,750
Project	Title / Ward / Location	Amount
223580-001	Goreway Drive Widening / Ward 08 / Ward 10 / Humberwest to Castlemore	\$36,000

2022 Capital Budget - Project Detail Summaries (\$000s)



Capital Works Horizontal & Vertical Control Network - \$200

To populate the City's Horizontal & Vertical Control network with new survey monuments

Proposed	I Funding Sources	
Res#18-Dev	Cont for Future Construction	\$200
Project	Title / Ward / Location	Amount
224200-001	Maintain Control Network / City Wide / City Wide	\$200

Capital Works Land Acquisitions - \$6,000

To provide funding for the purchase of lands required to permit road projects to proceed. This will ensure that land purchases can be completed without postponing road widening projects. The City will attempt to purchase all required land 1 year in advance of construction for utility relocation to be completed.

NOTE: The uncommitted balances in previous approved general Land Acquisitions projects (#4020) will be transferred to this new Land Acquisition project.

Proposed	Funding Sources	
Roads & Eng	gineering (Dev Chg Reserves)	\$6,000
Project	Title / Ward / Location	Amount
224020-001	Land Acquisitions / City Wide / Various Locations	\$6,000

Capital Works Minor Capital - Engineering - \$120

Minor Capital projects are for relatively small expenditures that do not fit into any unique capital project, but do meet the tangible capital asset eligibility criteria and must be capitalized and depreciated. They may be planned or unexpected expenditures and as a result are grouped into one project to provide flexibility in funding each department's unique operational needs.

Funding Sources	
Cont for Future Construction	\$65
t R&R	\$55
Title / Ward / Location	Amount
Miscellaneous / City Wide / City Wide	\$120
	Cont for Future Construction t R&R Title / Ward / Location

2022 Capital Budget - Project Detail Summaries (\$000s)



Capital Works Pre-Engineering - \$750

In order to facilitate the timely delivery of capital projects, funds are expended on Pre-Engineering tasks such as surveying in advance of any civil engineering works, which is used to assist with the design.

Proposed	Funding Sources	
Res#4-Asset	: R&R	\$38
Roads & Eng	gineering (Dev Chg Reserves)	\$712
Project	Title / Ward / Location	Amount
223620-001	Pre-Engineering / City Wide / Various Locations	\$750

Capital Works Project Design - \$4,500

Design of selected future projects in order to accelerate overall project implementation and alleviate traffic congestion due to development growth.

NOTE: Costs for the individual components of this capital project may vary from these estimates and therefore there may be some reallocation of funding between these components.

Proposed	Funding Sources	
Res#4-Asset	:R&R	\$710
Roads & Eng	gineering (Dev Chg Reserves)	\$3,790
Project	Title / Ward / Location	Amount
223610-001	Concrete Roads Design / City Wide / Various Locations	\$550
223610-002	Detailed Design / City Wide / Various Locations	\$1,500
223610-003	Road and Pedestrian Bridges detailed design / City Wide / City Wide	\$750
223610-004	Heritage Road / Ward 04 / Steeles to Rivermont	\$700
223610-005	Project Design / Ward 10 / Clarkway to Highway 50	\$1,000

Capital Works Road Infrastructure Miscellaneous - \$450

In order to facilitate timely closure of completed projects, this funding will address ancillary costs related to Road Infrastructure related projects, such as warranty issues or legal requirements.

Proposed	Funding Sources	
Res#4-Asset	: R&R	\$45
Roads & Eng	gineering (Dev Chg Reserves)	\$405
Project	Title / Ward / Location	Amount
223830-001	Roads / City Wide / City Wide	\$150
223830-002	Miscellaneous Bridges / City Wide / City Wide	\$150
223830-003	Sidewalks / City Wide / City Wide	\$50
223830-004	Utilities / City Wide / City Wide	\$100

2022 Capital Budget - Project Detail Summaries (\$000s)



Capital Works Road Network Survey - \$1,000

To determine the condition of existing roadways and bridges to help prioritize rehabilitation and maintenance.

Proposed	Funding Sources	
Res#4-Asset	t R&R	\$1,000
Project	Title / Ward / Location	Amount
224160-001	Road Network Survey / City Wide / City Wide	\$500
224160-002	OSIM Inspection of Bridges and Retaining walls / City Wide / City Wide	\$500

Capital Works Road Resurfacing Program - \$20,000

Road Resurfacing program selected from the Road Inventory Management System called Deighton Total Infrastructure Management System (DTIMS). The Road Resurfacing program is required to maintain the existing road infrastructure to minimum standards. This program is also used to facilitate the implementation of bicycle facilities in accordance with the criteria established from the bicycle facility implementation program.

Proposed	Funding Sources	
Res#91-Fed	eral Gas Tax	\$20,000
Project	Title / Ward / Location	Amount

Capital Works Sidewalks - \$600

The project consists of the construction of new sidewalks as part the missing link sidewalk program.

NOTE: Costs for the individual components of this capital project may vary from these estimates and therefore there may be some reallocation of funding between these components.

Proposed	Funding Sources	
Roads & Eng	gineering (Dev Chg Reserves)	\$600
Project	Title / Ward / Location	Amount
224410-001	Miscellaneous Sidewalks / City Wide / Various Locations	\$600

2022 Capital Budget - Project Detail Summaries (\$000s)



Capital Works Utility Relocation - \$4,500

Relocation of utilities required as part of future road improvement projects.

NOTE: Costs for the individual components of this capital project may vary from these estimates and therefore there may be some reallocation of funding between these components.

Proposed	Funding Sources	
Res#4-Asse	t R&R	\$400
Roads & Eng	gineering (Dev Chg Reserves)	\$4,100
Project	Title / Ward / Location	Amount
222625 002	McVean Drive Widening / Ward 10 / Castlemore to Countryside	\$1,000
223625-002	McVean Drive Widening / Ward 10 / Castlemore to Countryside	Ψ1,000

Capital Works Williams Parkway - \$59,600

To alleviate traffic congestion due to development growth. The project will include: Improvements to Williams Parkway between Kennedy Road and North Park Drive. The project also includes new watermain construction and the cost to be recovered from Region of Peel.

Proposed	Funding Sources	
Cost Recove	ery-Regional	\$30,000
Res#91-Fed	eral Gas Tax	\$4,400
Roads & Eng	gineering (Dev Chg Reserves)	\$25,200
Project	Title / Ward / Location	Amount
223840-001	Williams Parkway / Ward 01 / Ward 07 / Kennedy to North Park	\$58,000
223840-002	Williams Parkway / Ward 07 / North Park to Dixie	\$1,600

Environment & Development Engineering Environmental Master Plan Implementation - \$500

To undertake the action items identified in the council endorsed Environmental Master Plan in order to meet the City's goals for air, land, water, people, energy and waste across the organization.

Proposed Funding Sources		
Res#4-Asset	t R&R	\$500
Project	Title / Ward / Location	Amount
227485-001	Implementation of EMP actions, programs and studies / City Wide / Various	\$500

2022 Capital Budget - Project Detail Summaries (\$000s)



Environment & Development Engineering Rivermont Road - \$3,000

To alleviate traffic congestion due to development growth.

Proposed	Funding Sources	
Roads & Eng	gineering (Dev Chg Reserves)	\$3,000
Project	Title / Ward / Location	Amount
223690-001	Rivermont Road - South Limit to North Limit of the Plan of Subdivision (approx. 600m) / Ward 06 / North /Steeles	\$1,500
223690-002	Structure - Rivermont Road - South Limit to North Limit of the Plan of Subdivision (approx. 600m) / Ward 06 / North /Steeles	\$1,500

Environment & Development Engineering Riverwalk - \$9,250

To underake planning and design for Downtown Brampton flood protection works (as per approved Environmental Assessment) and Riverwalk Urban Design Master Plan initiatives. This will also include other supplementary studies and initiatives necessary to inform and advance Riverwalk.

Proposed	Funding Sources	
Res#46 - Sto	ormwater Charge	\$9,250
Project	Title / Ward / Location	Amount
227735-001	Program Management and Flood Protection Environmental Assessment / Ward 01 / Ward 03 / Area between Vodden St to Clarence St and Main St to Centre St	\$9,250

Environment & Development Engineering Storm Water Management - Restoration - \$3,400

To undertake periodic activities to restore the functioning of the stormwater management system (excluding storm sewers). This includes dredging of stormwater management ponds to restore their ability to adequately clean runoff water collected by the storm sewer system, cleaning of oil/grit separators, erosion repairs, and maintenance of watercourses.

Proposed	Funding Sources	
Res#46 - Sto	ormwater Charge	\$3,400
Project	Title / Ward / Location	Amount
224940-001	Stormwater Facilities Restoration / Cleaning / City Wide / Various	\$3,000
224940-002	Watercourse and stream corridor maintenance and restoration / City Wide / Various	\$400

2022 Capital Budget - Project Detail Summaries (\$000s)



Environment & Development Engineering Storm Water Management Study - \$400

To undertake studies to develop strategies, investigate issues, define criteria and make recommendations on stormwater management issues. These include specific flood feasibility and water quality investigations, impact assessments and mitigation strategies including climate change, development of drainage design criteria, and preparation of guidelines and best practices.

Proposed	Funding Sources	
Res#46 - Sto	ormwater Charge	\$400
Project	Title / Ward / Location	Amount
224950-001	Storm Water Management Study / City Wide / Various	\$400

Environment & Development Engineering Storm Water Pond Retrofits - \$1,500

To undertake stormwater pond retrofits in areas where stormwater quality controls do not exist, to improve management and quality of stormwater runoff to meet current standards. Retrofits are also used to provide environmental benefits as compensation for habitat impacts arising from City capital works projects, in order to satisfy Provincial and Federal endangered species legislation.

Proposed	Funding Sources	
Res#46 - Sto	ormwater Charge	\$1,500
Project	Title / Ward / Location	Amount
224945-001	Stormwater Pond Retrofit Program / City Wide / Various	\$1,500

Environment & Development Engineering Stormwater and Environmental Monitoring - \$650

This project will provide monitoring and data collection of flow, water quality, geomorphology, temperature and other environmental aspects to assess whether stormwater management is achieving environmental targets, to assess the stability and effectiveness of erosion remediation and watercourse stabilization works, to assess the benefits of environmental works undertaken as compensation for impacts from capital projects, and to inform preparation of asset management and level-of-service models.

Proposed	Funding Sources	
Res#46 - Stormwater Charge		\$400
Roads & Eng	gineering (Dev Chg Reserves)	\$250
Project	Title / Ward / Location	Amount
224920-001	Stormwater Monitoring / City Wide / Various	\$400
224920-002	Construction Projects - Environmental Permit Monitoring / City Wide / Various	\$250

2022 Capital Budget - Project Detail Summaries (\$000s)



Environment & Development Engineering Stormwater Asset Management - \$1,500

To undertake programs and activities necessary to collect, store, process, and analyze information on the condition, performance and life cycle of the City's stormwater management infrastructure. This includes development and maintenance of asset management plan; CCTV inspections; erosion assessments; geolocation, survey and inventory of assets; condition assessment and ranking; creation and maintenance of asset registries; development of capital improvement plans; development of capacity and Level-of-service models.

Proposed	Funding Sources	
Res#46 - Sto	ormwater Charge	\$1,500
Project	Title / Ward / Location	Amount
224941-001	City-wide CCTV Inspection Program / City Wide / Various	\$1,500

Facilities Operations & Maintenance Asset Management & Capital Planning Energy Programs - \$500

Energy Management (EM) has three objectives: minimize energy and emissions and maximize cost recovery. To maximize cost recovery, energy management implements energy retrofit projects, manages feasibility studies, oversees deep energy retrofits (collaboration with BDC) and provides education and awareness programs, For implementation of energy retrofits, typical projects may include lighting, mechanical and electrical equipment, building automation/control and building envelope which lead to utility cost reductions (gas, electricity and water). EM also implements the installation of EV charging stations which encourages the adoption of EVs that reduce emissions when compared to fossil fuel powered vehicles. Regarding studies, typical subject matter may include: carbon neutral facilities, clean technology, data analytics for electric vehicle (EV) charging stations, and energy audits. A significant study and project element is third party funding applications that EM submits to federal/provincial governments and utilities. Education and training projects include workshops, energy efficiency webinars/sessions, and updates of the Energy Management Guide to increase awareness that may lead to cost and GHG reductions.

Costs for specific projects (including studies) may vary based on market maturity and conditions, thus there may be reallocation of funds from one project to another.

Proposed	Funding Sources	
Res#4-Asse	t R&R	\$500
Project	Title / Ward / Location	Amount
221520-001	Energy Program (GHG Reduction, Energy Savings, Water Conservation) / City Wide / Various Locations	\$500

2022 Capital Budget - Project Detail Summaries (\$000s)



Facilities Operations & Maintenance Asset Management & Capital Planning Facility Inspections & Audits - \$1,980

These projects deliver building inspections, emergency & legislative repairs, assessments, remediations, & facility audits, in order to ensure that all City facilities are maintained in good condition

NOTE: Costs for the individual components of this capital project may vary from these estimates, resulting in reallocation of funding to different facilities throughout the City.

Proposed	Funding Sources	
Res#4-Asset	R&R	\$1,980
Project	Title / Ward / Location	Amount
221760-001	Electric Infrared Scan (2 Phases) / City Wide / Various Locations	\$25
221760-002	Facilities Maintenance Emergency & Legislative Repairs / City Wide / Various Locations	\$900
221760-003	Capital Recovery / City Wide / Various Locations	\$255
221760-004	Various Asbestos/DSS Assessment & Abatement Programs / City Wide / Various Locations	\$300
221760-005	Radon Testing & Mitigation Program / City Wide / Various Locations	\$100
221760-006	Building Condition Audits / City Wide / Various Locations	\$250
221760-007	Survey Consulting / City Wide / Various Locations	\$50
221760-008	Cost Consulting / City Wide / Various Locations	\$50
221760-009	Electrical Engineering Consulting / City Wide / Various Locations	\$50

Facilities Operations & Maintenance Security Services Corporate Security Systems - \$100

In order to ensure security systems in all municipal facilities become integrated and standardized, system upgrades are required. All projects in this category are geared to ensuring the best and most cost effective way of introducing security technology at the City for the well-being of our employees and visitors.

Proposed	Funding Sources	
Res#4-Asse	t R&R	\$100
Project	Title / Ward / Location	Amount
221850-001	Corporate Security / City Wide / Various Locations	\$100

2022 Capital Budget - Project Detail Summaries (\$000s)



Facilities Operations & Maintenance Security Services Minor Capital – Corporate Security - \$388

Minor Capital projects are for expenditures that do not fit into any unique capital project, but do meet the tangible capital asset eligibility criteria and must be capitalized and depreciated. They may be planned or unexpected expenditures and as a result are grouped into one project to provide flexibility in funding each department's unique operational needs.

Proposed	Funding Sources	
Res#4-Asset	R&R	\$388
Project	Title / Ward / Location	Amount
221899-001	Minor Capital - Services Systems / City Wide / Various Locations	\$138
221899-002	Phase 4 Re-keying the Civic Centre / Ward 03 / Downtown Campus	\$150
221899-003	Security Audit Mandated Equipment Upgrades (Recreation Centres) / City Wide / City Wide	\$100

Road Maintenance, Operations & Fleet Fleet Services New Equipment/Vehicles - \$500

Vehicles and equipment are added to the fleet based on growth of our business relating to additional roads and boulevards and larger areas to maintain, including parkland.

Proposed	Funding Sources	
Res#4-Asset	t R&R	\$500
Project	Title / Ward / Location	Amount
222910-001	New Vehicles and Equipment - Growth and Service / City Wide / Various	\$500

Road Maintenance, Operations & Fleet Fleet Services Replacement Equipment/Vehicles - \$4,200

The vehicle and equipment replacement program forms part of the 10 year Fleet asset management strategy to ensure a safe, reliable and efficient operation. All units undergo a full review of utilization, hours, odometer, application, technology and full mechanical condition assessment before they are considered and prioritized for replacement in the plan.

Proposed	f Funding Sources	
Res#4-Asse	ot R&R	\$4,200
Project	Title / Ward / Location	Amount
222950-001	Replacement of Vehicles and Equipment / City Wide / Various	\$4,200

2022 Capital Budget - Project Detail Summaries (\$000s)



Road Maintenance, Operations & Fleet Fleet Services
Special Tools - \$45

Maintenance tools.

Proposed	Funding Sources	
Res#4-Asse	t R&R	\$45
Project	Title / Ward / Location	Amount
222930-001	Special Tools / City Wide / Various	

Road Maintenance, Operations & Fleet Road Operations Active Transportation - \$1,000

Construction of a connected cycling and pedestrian network across the City (as per the Active Transportation Master Plan) to enable safer, more convenient travel by non-motorized modes.

Proposed	Funding Sources	
Res#91-Fed	eral Gas Tax	\$1,000
Project	Title / Ward / Location	Amount
223131-001	Active Transportation Enhancements / City Wide / Various	\$1,000

Road Maintenance, Operations & Fleet Road Operations AVL/GPS Solution - \$50

The supply and installation of an Enterprise Automated Vehicle Location (AVL) and Global Positioning System (GPS) solution. This solution will enhance winter event operations by eliminating manual paper processes as well as providing a solution to mitigate risk to the City and to adhere with Patrolling requirements of Regulation 239/02. The track and trace function of the solution will be used on other specified fleet vehicles for enhancing City operations (efficient dispatching) and help ensure staff safety.

Proposed	d Funding Sources	
Res#4-Asse	et R&R	\$50
Project	Title / Ward / Location	Amount
223040-001	AVL/GPS Solution / City Wide / Various	\$50

2022 Capital Budget - Project Detail Summaries (\$000s)



Road Maintenance, Operations & Fleet Road Operations Minor Capital – Operations - \$10

Minor Capital projects are for relatively small expenditures that do not fit into any unique capital project, but do meet the tangible capital asset eligibility criteria and must be capitalized and depreciated. They may be planned or unexpected expenditures and as a result are grouped into one project to provide flexibility in funding each department's unique operational needs.

Proposed	Funding Sources	
Res#4-Asse	t R&R	\$10
Project	Title / Ward / Location	Amount
•		

Road Maintenance, Operations & Fleet Road Operations Parking Lots - \$1,100

Removal and replacement of deteriorated asphalt and sidewalk at various facility parking lots throughout the City.

Proposed	Funding Sources	
Res#4-Asset	t R&R	\$1,100
Project	Title / Ward / Location	Amount
222831-001	Parking Lots / City Wide / Various	\$1,100

Road Maintenance, Operations & Fleet Road Operations Railway Crossing Reconstruction - \$100

Track reconstruction and/or major repair works at railway crossings

Proposed	Funding Sources	
Res#4-Asset	t R&R	\$100
Project	Title / Ward / Location	Amount
223140-001	Railway Crossing Reconstruction / City Wide / Various	\$100

2022 Capital Budget - Project Detail Summaries (\$000s)



Road Maintenance, Operations & Fleet Road Operations

Road Operation - Preventative Maintenance - \$6,311

Contracted services provided by external organizations for the regular maintenance e.g. monthly servicing, regular inspections/servicing and hardware maintenance.

Proposed	Funding Sources	
Res#4-Asset	t R&R	\$6,311
Project	Title / Ward / Location	Amount
213998-001	RMOF - Preventative Maintenance	\$5,487
213998-002	FOM - Preventative Maintenance	\$824

Road Maintenance, Operations & Fleet Traffic Services Controlled Pedestrian Crosswalks - \$100

Implementation of Controlled Pedestrian Crosswalks will improve pedestrian road crossing safety to satisfy recommendations outlined by the Active Transportation Master Plan and Vision Zero.

Proposed	Funding Sources	
Res#4-Asse	t R&R	\$100
Project	Title / Ward / Location	Amount
222761-001	Controlled Pedestrian Crosswalks / City Wide / Various	\$100

Road Maintenance, Operations & Fleet Traffic Services Minor Capital - Traffic - \$10

Minor Capital projects are for relatively small expenditures that do not fit into any unique capital project, but do meet the tangible capital asset eligibility criteria and must be capitalized and depreciated. They may be planned or unexpected expenditures and as a result are grouped into one project to provide flexibility in funding each department's unique operational needs.

Proposed	Funding Sources	
Res#4-Asset	t R&R	\$10
Project	Title / Ward / Location	Amount
222799-001	Minor Capital - Traffic / City Wide / Various	\$10

2022 Capital Budget - Project Detail Summaries (\$000s)



Road Maintenance, Operations & Fleet Traffic Services Parking Garage System - \$450

Procurement and installation of a Gateless Parking System to replace our aging parking system. Feature enhancements such as pay by plate and pay by app, will enhance our customers experience and improve traffic flow in and out of our parking facilities.

Proposed	Funding Sources	
Res#4-Asset	t R&R	\$450
Project	Title / Ward / Location	Amount
224486-001	System Upgrade - Parking Garages and On-Street Parking / Ward 03 / Ward 01 / West Tower Parking Garage, Market Square Parking Garage, Nelson Square Parking Garage, John Street Parking Garage, On-Street Parking locations.	\$450

Road Maintenance, Operations & Fleet Traffic Services Streetlighting - \$1,870

Improves and upgrades the aging street light system to current standards. These standards improve safety, reduces energy, and maintenance costs by replacing High Pressure Sodium fixtures with Light Emitting Diode (LED) fixtures.

Proposed	Funding Sources	
Res#4-Asset	R&R	\$1,870
Project	Title / Ward / Location	Amount
224530-001	Decorative Lighting Rebuild - Phase 3 Design & CA / Ward 10 / Various	\$60
224530-002	Street Lighting Rebuild - E-Section Phase 2 - Construction / Ward 07 / E-Section	\$360
224530-003	Street Lighting Rebuild - SW G-Section Phase 2 - Construction / Ward 08 / G-Section SW Quadrant	\$450
224530-004	Professor's Lake Park/Pathway Lighting Rebuild - Construction / Ward 08 / Professor's Lake	\$450
224530-005	Street Lighting Rebuild - Elgin Drive - Construction / Ward 03 / Elgin Drive from McMurchy Ave to McLaughlin Rd	\$360
224530-006	Street Lighting Rebuild - J-Section Phase 1 - Design & CA / Ward 08 / J Section	\$60
224530-007	Street Lighting Rebuild - E-Section Phase 3 - Design & CA / Ward 07 / E Section	\$30
224530-008	Street Lighting Rebuild - NW G-Section - Design & CA / Ward 08 / G Section	\$100

2022 Capital Budget - Project Detail Summaries (\$000s)



Road Maintenance, Operations & Fleet Traffic Services Streetlighting LED Retrofit - \$3,500

Procurement and installation of Light Emitting Diode (LED) street lights to replace the existing High Pressure Sodium fixtures on roadways. This program will reduce the energy consumption associated with the existing street light system and is anticipated to reduce maintenance costs.

Proposed	Funding Sources	
Res#4-Asse	R&R	\$3,500
Project	Title / Ward / Location	Amount

Road Maintenance, Operations & Fleet Traffic Services Traffic Calming Measures - \$300

Implementation of physical traffic calming measures on residential streets in accordance with the Neighbourhood Traffic Management Guide and Vision Zero.

Proposed	Funding Sources	
Res#4-Asset	t R&R	\$300
Project	Title / Ward / Location	Amount
223010-001	Traffic Calming Measures / City Wide / Various	\$300

Road Maintenance, Operations & Fleet Traffic Services Traffic Management Centre Enhancements - \$150

The procurement and integration of various Intelligent Transportation Systems (ITS) to enhance the Traffic Management Centre. These improvements will increase staff's ability to monitor and investigate adaptive technology to respond to changing traffic patterns caused by events on the roadway such as detours, collisions, and construction.

Proposed Funding Sources		
Res#4-Asset R&R		\$150
Project	Title / Ward / Location	Amount
222702-001	Traffic Management Centre Improvements / City Wide / Various	\$150

2022 Capital Budget - Project Detail Summaries (\$000s)



Road Maintenance, Operations & Fleet Traffic Services Traffic Signal Modernization Program - \$750

Traffic Signal Modernizations improve and upgrade the aging traffic signal equipment to current standards. These standards improve safety, accessibility and the overall appearance at the intersection. Safety enhancements such as sightlines, pedestrian accessibility, and traffic signal phasing are also considered in the modification of the traffic signals.

Proposed Funding Sources		
Cost Recovery-Regional		\$200
Res#4-Asset R&R		\$550
Project	Title / Ward / Location	Amount
222770-001	Traffic Signal Upgrades / City Wide / Various	\$750

Road Maintenance, Operations & Fleet Traffic Services Traffic Signalization - \$750

Installation of traffic signals. These traffic signals add to the existing infrastructure network creating efficient and safe traffic control for vehicles, bikes, and pedestrians. Warranted through traffic needs, Vision Zero, and flow of traffic.

Proposed Funding Sources		
Roads & Engineering (Dev Chg Reserves)		\$750
Project	Title / Ward / Location	Amount
222710-001	Traffic Signalization / City Wide / Various	\$750

Road Maintenance, Operations & Fleet Traffic Services Traffic System Detectors - \$100

Procurement and installation of vehicle detectors at various locations to connect with the Traffic Management Centre. This will allow staff to monitor real-time traffic volumes, react to changes in traffic flow, and feed information into our Open Data site.

Proposed Funding Sources		
Res#4-Asset R&R		\$100
Project	Title / Ward / Location	Amount
222745-001	Traffic System Detectors / City Wide / Various	\$100



Transit Operations Bus Purchases - \$39,274

Low-floor buses for growth and replacement needs. A gradual increase in total fleet size is required to meet the expanding needs of a rapidly growing municipality.

Proposed	Funding Sources	
Federal Subsidy Provincial Subsidy		\$15,709 \$13,090
Project	Title / Ward / Location	Amount
224690-001	Low-Floor Bus Purchases (40' Conventional) / City Wide	\$12,330
224690-003	Low-Floor Bus Purchases (60' Articulated) / City Wide	\$26,944

Transit Operations Bus Refurbishments - \$13,889

Refurbish buses for the purpose of meeting service needs, safety, and to extend their lifecycle from the 12 year design life to 18 years. This will permit transit to maintain current and future service levels.

Proposed	Funding Sources	
Federal Subsidy		\$5,556
Provincial Subsidy		\$4,629
Res#119-Tra	ansit Levy	\$3,704
Project	Title / Ward / Location	Amount
224680-001	Bus Refurbishment (Body/Major) / City Wide	\$7,250
224680-002	Hybrid Bus Battery ESS Refresh Kit / City Wide	\$2,343
224680-003	Bus Refurbishment (Engine) / City Wide	\$2,384
224680-004	Bus Refurbishment (Hybrid System) / City Wide	\$454
224680-005	Bus Refurbishments (Artic Joint)	\$1,458

Transit Operations Bus Shelters/Pads/Stops - \$420

Shelters, pads and stop installations at various locations in the City. To increase the passenger comfort, safety and integrity of boulevards. To improve the attractiveness and convenience of using transit.

Proposed	Funding Sources	
Res#119-Tra	ansit Levy	\$420
Project	Title / Ward / Location	Amount
224770-001	Bus Shelters/Pads/Stops / City Wide / Various Locations	\$420



Transit Operations Fleet support vehicles - \$557

Non-revenue vehicles (operator shuttles, maintenance trucks, trailers, etc) to support Brampton Transit operations.

Proposed Funding Sources		
Res#119-Tra	ansit Levy	\$557
Project	Title / Ward / Location	Amount
224641-001	Fleet support vehicles / City Wide	\$557

Transit Operations Hurontario Light Rail Transit - \$1,350

To provide funding for the Hurontario LRT Brampton project office including staff and professional services.

Proposed	Funding Sources	
Cost Recove	ery-Other	\$1,170
Res#4-Asset	r R&R	\$180
Project	Title / Ward / Location	Amount
164110-001	Hurontario Light Rail Transit / Ward 03 / Ward 04 / Project Office	\$1,350

Transit Operations Minor Capital – Transit - \$300

Minor Capital projects are for relatively small expenditures that do not fit into any unique capital project, but do meet the tangible capital asset eligibility criteria and must be capitalized and depreciated. They may be planned or unexpected expenditures and as a result are grouped into one project to provide flexibility in funding each department's unique operational needs. Costs for the individual components of this capital project may vary from these estimates and therefore there may be some reallocation of funding between these components

Proposed Funding Sources		
Res#119-Tra	ansit Levy	\$300
Project	Title / Ward / Location	Amount
224799-001	Minor Capital / City Wide / All Transit Facilities	\$300

Transit Operations Transit - Preventative Maintenance - \$763

Contracted services provided by external organizations for the regular maintenance e.g. monthly servicing, regular inspections/servicing and hardware maintenance.

Proposed	Funding Sources	
Res#119-Tra	ansit Levy	\$763
Project	Title / Ward / Location	Amount
,		7

Transit

2022 Capital Budget - Project Detail Summaries (\$000s)



Transit Operations Zum Service Expansion - Chinguacousy Rd. Corridor - \$17,000

Zum is an initiative of the City of Brampton and Brampton Transit to introduce enhanced, uniquely branded Bus Rapid Transit (BRT) on the City's key north-south and east-west arterial corridors. It is intended to significantly improve the reliability, speed, frequency and quality of Transit service and provide better connectivity within and beyond Brampton's boundaries.

Proposed	Proposed Funding Sources		
Res#119-Tra	ansit Levy	\$17,000	
Project	Title / Ward / Location	Amount	
224802-001	Züm/BRT Chinguacousy / City Wide	\$17,000	

Transit Operations Zum Shelter Refurbishments - \$112

Proposed Funding Sources		
Res#4-Asset R&R		\$112
Project	Title / Ward / Location	Amount
224772-001	Zum Shelter Refurbishments	\$112

Brampton Public Library

2023 Capital Budget - Project Detail Summaries (\$000s)



Library

Automation Software & Hardware Upgrades - \$100

The Budget supports upgrades to software applications and equipment currently used to support the Library's network system. This includes the Integrated Library Service (ILS) Network & Self-Check-Out Kiosks, and automated material handling equipment to meet a growing public demand.

Proposed Funding Sources		
Res#4-Asset	r R&R	\$100
Project	Title / Ward / Location	Amount
236910-001	Software Upgrades / City Wide / All Locations	\$100

Library Collection Development - \$4,548

The funding supports the continued expansion and replacement of the existing collection (books, newspapers, magazines, audiobooks, videos etc) across city-wide branches of the Library to keep the collections current and relevant and to supply newly published materials in various formats to meet the demands of a rapidly growing community. The budget for 2023 includes funds to support collection development for the new City Library.

Proposed Funding Sources		
Res#4-Asset	R&R	\$4,548
Project	Title / Ward / Location	Amount
236900-001	Collection Development / City Wide	\$1,548
236900-002	City Library Collection Development / City Wide	\$3,000

Library Furniture Refresh - \$100

Furniture and soft seating across all library branches are well beyond its useful life expectancy for public-use furniture in a busy library environment. The need is to replace the current soft seating with a covered, easily wipeable non-fabric surface, sturdy yet comfortable, easy to get in and out of and able to last 10 years for the enjoyment of our many users. Purchases will be made over a four year period.

Proposed Funding Sources		
Res#4-Asse	t R&R	\$100
Project	Title / Ward / Location	Amount
236976-001	Furniture Refresh / City Wide	\$100

2023 Capital Budget - Project Detail Summaries (\$000s)



CAA Centre CAA Centre - \$510

The City of Brampton funds capital improvements to the CAA Centre based on the criteria of safeguarding the buildings long-term value (preservation of assets), and assisting with operational efficiency (reduction of operating cost).NOTE: Costs for the individual components of this capital project may vary from these estimates and therefore there may be some reallocation of funding between these components.

Proposed Funding Sources		
Res#4-Asset	t R&R	\$510
Project	Title / Ward / Location	Amount
235780-003	CAA Centre - 30% of parking lot resurfacing / Ward 03 / CAA Centre	\$510

Parks Maintenance & Forestry Parks-Outdoor Assets Emerald Ash Borer - \$3,703

Emerald Ash Borer Program - This program was introduced to resolve the conflict regarding dying Ash trees across the city by the Emerald Ash Borer. The Emerald Ash Borer (EAB) is a highly destructive invasive (non-native) insect which feeds exclusively on ash trees. While the EAB poses no risk to human health, this beetle is an invasive alien species and poses a significant threat to our urban forest. The Emerald Ash Borer Program addresses the removal of Ash Tree's/stumping and replacement trees throughout the City.

NOTE: Costs for the individual components of this capital project may vary from these estimates and therefore there may be some reallocation of funding between these components.

Proposed Funding Sources		
Res#4-Asset	t R&R	\$3,703
Project	Title / Ward / Location	Amount
236600-001	Emerald Ash Borer Program / City Wide / City Wide	\$2,000
236600-002	Emerald Ash Borer Program / City Wide / City Wide	\$1,703

Parks Maintenance & Forestry Parks-Outdoor Assets Engineering and Parkland Studies - \$350

These studies will support recommendations in the Parks and Recreation Master Plan and Vision 2040. They will include due diligence investigations to inform parkland, open space and recreational trail development projects. Public engagement, concept development, detailed design and cost estimating are examples of the activities that will be conducted for projects such as the Siemens property, Credit Valley Trail and joint use opportunities with school boards and conservation authorities.

Proposed	Funding Sources	
Growth Stud	ies & Other (Dev Chg Reserves)	\$350
Project	Title / Ward / Location	Amount
234150-001	Various Studies / City Wide / Various	\$350

2023 Capital Budget - Project Detail Summaries (\$000s)



Parks Maintenance & Forestry Parks-Outdoor Assets Minor Capital - \$75

Minor Capital projects are for relatively small expenditures that do not fit into any unique capital project, but do meet the tangible capital asset eligibility criteria and must be capitalized and depreciated. They may be planned or unexpected expenditures and as a result are grouped into one project to provide flexibility in funding each department's unique operational needs.

NOTE: Costs for the individual components of this capital project may vary from these estimates and therefore there may be some reallocation of funding between these components.

Proposed Funding Sources		
Res#4-Asset	t R&R	\$75
Project	Title / Ward / Location	Amount
235499-001	Equipment / City Wide / Various	

Parks Maintenance & Forestry Parks-Outdoor Assets Neighbourhood Parks - \$75

The construction of new Development Charges-funded neighbourhood parks up to 5 acres in size typically includes playgrounds, lit walkways, trees, and benches. Additional features such as splash pads, multi-purpose courts, and/or skateboarding facilities will be included where park size permits, and shade structures will be included up to our Development Charges funding limit of one structure for every two parks.

\$75
Amount
\$75

2023 Capital Budget - Project Detail Summaries (\$000s)



Parks Maintenance & Forestry
Parks-Outdoor Assets
New Capital Development - \$13,700

Major capital replacement projects to maintain our assets in good state repair. These park asset replacements are prioritized through condition assessments, service repairs, lifecycle, usage and neighbourhood/community needs.

Proposed Funding Sources		
Recreation (I	Dev Chg Reserves)	\$11,600
Res#4-Asset	R&R	\$2,100
Project	Title / Ward / Location	Amount
215865-011	Field Hockey - Construction / Ward 06 / West End	\$9,000
235865-001	Construction - 9 fields - PRMP Recommendation #50 / City Wide / Rectangular Fields	\$2,000
235865-002	Construction - Facility Relocation - PRMP Recommendation #54 / City Wide / Various locations	\$2,000
235865-003	Safety Bollards and Barricades - City Wides / City Wide / Various locations	\$100
235865-004	Shade Structure Program / City Wide / Various locations	\$500
235865-005	Tennis / Multi Purpose Court / City Wide / Various locations	\$100

2023 Capital Budget - Project Detail Summaries (\$000s)



Parks Maintenance & Forestry
Parks-Outdoor Assets
Parks - Preventative Maintenance - \$1,187

Contracted services provided by external organizations for the regular maintenance e.g. monthly servicing, regular inspections/servicing and hardware maintenance.

Proposed Funding Sources		
Res#4-Asset	R&R	\$1,187
Project	Title / Ward / Location	Amount
235998-100	PM - Parks - Capital Design & Construction / City Wide / City-Wide	\$9
235998-110	PM - Parks - Horticulture, Forestry & Cemetery / City Wide / City-Wide	\$5
235998-120	PM - Parks - Parks Maintenance / City Wide / City-Wide	\$35
235998-130	PM - Parks - Parks Director / City Wide / City-Wide	<u>\$1</u>
235998-200	PM - Performing Arts / City Wide / City-Wide	\$138
235998-300	PM - Recreation - Recreation East - Brampton Soccer Centre / Ward 09 / Brampton Soccer Centre Family	\$45
235998-310	PM - Recreation - Recreation East - Chinguacousy Park / Ward 07 / Chinguacousy Park Family	\$83
235998-320	PM - Recreation - Recreation East - Earnscliffe / Ward 07 / Earnscliffe Family	\$86
235998-330	PM - Recreation - Recreation East - Gore Meadows / Ward 10 / Gore Meadows Family	\$134
235998-340	PM - Recreation - Recreation East - Howden / Ward 07 / Howden Family	\$50
235998-350	PM - Recreation - Recreation East - Wellness Centre / Ward 09 / Wellness Centre Family	\$68
235998-400	PM - Recreation - Recreation West - Cassie Campbell / Ward 06 / Cassie Campbell Family	\$100
235998-410	PM - Recreation - Recreation West - Century Gardens / Ward 01 / Century Gardens Family	\$81
235998-420	PM - Recreation - Recreation West - Chris Gibson / Ward 01 / Chris Gibson Family	\$113
235998-430	PM - Recreation - Recreation West - FCCC / Ward 04 / FCCC Family	\$51
235998-440	PM - Recreation - Recreation West - Heart Lake / Ward 02 / Heart Lake Family	\$36
235998-450	PM - Recreation - Recreation West - Memorial Arena / Ward 03 / Memorial Arena Family	\$46
235998-460	PM - Recreation - Recreation West - South Fletchers Sportsplex / Ward 04 / South Fletchers Sportsplex Family	\$106

2023 Capital Budget - Project Detail Summaries (\$000s)



Parks Maintenance & Forestry Parks-Outdoor Assets Planning & Infrastructure – Outdoor Asset Replacement - \$745

General replacements, repair, and renovations of outdoor assets such as parking lots, sports fields, play structures, trails, lighting, and park furniture that requires replacement due to wear and tear, functional obsolescence, and customer needs.

NOTE: Costs for the individual components of this capital project may vary from these estimates and therefore there may be some reallocation of funding between these components.

Proposed	Proposed Funding Sources		
Res#4-Asset	R&R	\$745	
Project	Title / Ward / Location	Amount	
234954-001	Parks Outdoor Contingency / City Wide / Various locations	\$100	
234954-002	Parks Furniture, Fixtures and Equipment / City Wide / Various locations	\$100	
234954-003	Picnic Tables / City Wide / Various locations	\$50	
234954-004	Cemetery Upgrades / City Wide / Various locations	\$250	
234954-005	Life Saving Stations / City Wide / Various locations	\$20	
234954-006	Street Ranger Litter Units / City Wide / Various locations	\$25	
234954-007	Splash Pad Surface Replacement / Repairs - City Wide / City Wide / Various locations	\$100	
234954-008	Parking Lots / City Wide / Various locations	\$100	

Parks Maintenance & Forestry Parks-Outdoor Assets Playground Repair & Replacement - \$1,780

Annual Repair & Replacement Program of retired Playgrounds

Proposed	Proposed Funding Sources		
Res#4-Asset	t R&R	\$1,780	
Project	Title / Ward / Location	Amount	
235420-001	Playground Replacement - Contingency / City Wide / Various locations	\$200	
235420-002	Playground Replacement - TBD / City Wide / TBD	\$200	
235420-003	Playground Replacement - TBD / City Wide / TBD	\$200	
235420-004	Playground Replacement - TBD / City Wide / TBD	\$200	
235420-005	Playground Replacement - TBD / City Wide / TBD	\$200	
235420-006	Playground Replacement - TBD / City Wide / TBD	\$200	
235420-007	Playground Replacement - TBD / City Wide / TBD	\$200	
235420-008	Playground Surfacing / City Wide / Various locations	\$180	
235420-009	Playground Replacement - TBD / City Wide / TBD	\$200	

2023 Capital Budget - Project Detail Summaries (\$000s)



Parks Maintenance & Forestry Parks-Outdoor Assets Recreation Trail Repair & Replacement - \$750

Annual Repair & Replacement Program of Parks Pathways and Walkways

NOTE: Costs for the individual components of this capital project may vary from these estimates and therefore there may be some reallocation of funding between these components.

Proposed Funding Sources		
Res#4-Asset	t R&R	\$750
Project	Title / Ward / Location	Amount
235941-001	Pathway/Walkway Replacement - Contingency / City Wide / Various locations	\$125
235941-002	Pathway/Walkway Replacement - TBD / City Wide / TBD	\$125
235941-003	Pathway/Walkway Replacement - TBD / City Wide / TBD	\$125
235941-004	Pathway/Walkway Replacement - TBD / City Wide / TBD	\$125
235941-005	Pathway/Walkway Replacement - TBD / City Wide / TBD	\$125
235941-006	Pathway/Walkway Replacement - TBD / City Wide / TBD	\$125

Parks Maintenance & Forestry Parks-Outdoor Assets Sportsfield Repair & Replacement - \$850

Annual Repair & Replacement Program of Sportsfields

Proposed	Funding Sources	
Res#4-Asset	R&R	\$850
Project	Title / Ward / Location	Amount
235893-001	Sportsfield - Repair and Replacement / City Wide / Various locations	\$500
235893-002	Sports Field Lighting - Contingency / City Wide / Various locations	\$100
235893-003	Soccer Field - Goal Posts and Nets / City Wide / Various locations	\$50
235893-004	Players Benches and Pads / City Wide / Various locations	\$50
235893-005	Fencing - Sports Field, Backstops and General barriers / City Wide / Various locations	\$50
235893-006	Irrigation / City Wide / Various locations	\$100

2023 Capital Budget - Project Detail Summaries (\$000s)



Parks Maintenance & Forestry Parks-Outdoor Assets Valleyland Development - \$775

Valleyland development includes all Development Charge-funded work associated with the design and installation of pathways within valleys, channels, woodlots, and other passive areas, including remedial planting, signage, and furniture. When warranted and permissible, these pathways may also include lighting and pedestrian bridges. The long-term Valleyland Renaturalization Program also appears under this heading.

NOTE: Costs for the individual components of this capital project may vary from these estimates and therefore there may be some reallocation of funding between these components.

Proposed Funding Sources		
Recreation (I	Dev Chg Reserves)	\$775
Project	Title / Ward / Location	Amount
236000-001	Staff Recoveries / City Wide / Various	\$25
236000-002	Valleyland Development - Valleyland Renaturalization Phase 20 / City Wide / Various	\$750

Parks Maintenance & Forestry Parks-Outdoor Assets Wayfinding & Signage Program (Outdoors) - \$100

This program has already seen the development of standards for signage that will aid the citizen in finding outdoor (and indoor) recreational facilities and parks, as well as features in the Downtown. The pilot implementation of the signage program has allowed us to refine our standards, with the result being consistent, meaningful, and easy to read directional signage in parks and along pathways city-wide.

NOTE: Costs for the individual components of this capital project may vary from these estimates and therefore there may be some reallocation of funding between these components.

Proposed	I Funding Sources	
Recreation (Dev Chg Reserves)	\$100
Project	Title / Ward / Location	Amount
235430-001	Wayfinding & Signage / City Wide / City Wide	\$100

Performing Arts Initiatives - \$300

Performing Arts Initiatives that include furniture, fixtures, equipment and other minor capital items. NOTE: Costs for the individual components of this capital project may vary from these estimates and therefore there may be some reallocation of funding between these components.

Proposed Funding Sources			
Res#4-Asset	R&R	\$300	
Project	Title / Ward / Location	Amount	
236810-001	Technical Equipment & Infrastructure Preservation and Upgrade (Lifecycle Management) / Ward 01 / Rose Theatre	\$250	
236810-002	Outdoor FF&E churn	\$50	

2023 Capital Budget - Project Detail Summaries (\$000s)



Recreation

Recreation - Miscellaneous Initiatives - \$1,520

Miscellaneous Initiatives that include furniture, fixtures, equipment and other minor capital items.NOTE: Costs for the individual components of this capital project may vary from these estimates and therefore there may be some reallocation of funding between these components.

DOTTION OF THE	se components.	
Proposed	Funding Sources	
Growth Studi	ies & Other (Dev Chg Reserves)	\$50
Recreation (I	Dev Chg Reserves)	\$670
Res#4-Asset	R&R	\$800
Project	Title / Ward / Location	Amount
235560-001	Fitness Equipment Replacement Program / City Wide / City Wide	\$150
235560-002	Facility Furniture & Fixtures Replacement Program / City Wide / City Wide	\$200
235560-003	Housekeeping Equipment Replacement Program / City Wide / City Wide	\$150
235560-004	Gymnastics Equipment Replacement / Ward 03 / Ken Giles Recreation Centre	\$50
235560-006	Recreation Strategies & Studies / City Wide / City Wide	\$100
235560-008	Concession Equipment Replacement Program / City Wide / City Wide	\$50
235560-011	Sports Equipment Replacement Program / City Wide / City Wide	\$50
235560-012	Aquatic Equipment Replacement Program / City Wide / City Wide	\$50
235560-018	Furniture, Fixtures & Equipment (New) / Ward 01 / Chris Gibson	\$175
235560-019	Furniture, Fixtures & Equipment (New) / Ward 07 / Balmoral	\$195
235560-020	Furniture, Fixtures & Equipment (New) / Ward 07 / Victoria Park	\$300
235560-099	Miscellaneous Initiatives / City Wide / City Wide	\$50

Corporate Support Services

2023 Capital Budget - Project Detail Summaries (\$000s)



Corporate Support Services Corporate Support Services - Preventative Maintenance - \$853

Contracted services provided by external organizations for the regular maintenance e.g. monthly servicing, regular inspections/servicing and hardware maintenance.

Proposed Funding Sources			
Res#4-Asset	t R&R	\$853	
Project	Title / Ward / Location	Amount	
211998-001	Preventative Maintenance	\$853	

Digital Innovation & IT Business Systems & Corporate Technology Program Corporate Technology Program - \$1,386

This Program manages and maintains the corporate business systems and technologies that support internal business units operations, programs and services, including:

- a. ERP (Financials and HR) systems;
- b. Asset Management systems;
- c. Recreation and Point of Sale Systems;
- d. Council administrative and election systems;
- e. Courts, legal and audit systems;
- f. Email and unified messaging and collaboration tools;
- g. Mobile workforce and user productivity tools;
- h. Business Intelligence, Integration, workflow and Reporting systems;
- i. Any other internal facing applications and systems;
- j. Permits in Business Systems

Individual projects are identified as activities under this program. The funding and time estimates may be subject to change as determined by corporate priorities, business drivers and market conditions.

Proposed Funding Sources		
Res#4-Asse	t R&R	\$1,386
Project	Title / Ward / Location	Amount
231480-012	Corporate Time, Attendance and Scheduling Project (TAS) / City Wide / Various	\$1,386

Corporate Support Services

2023 Capital Budget - Project Detail Summaries (\$000s)



Digital Innovation & IT Core Infrastructure Program Core Technologies Program - \$5,650

This program manages and maintains the core technology infrastructure that support the city-wide operations, programs and services to citizens and staff, including:

- a. Servers, Storage and backup systems;
- b. Data Centre(s) and computing rooms and systems;
- c. Cloud hosting and management resources;
- d. Local and public networks, telecommunication, Wireless, Radio and cable connectivity;
- e. Access management, Information and cyber security systems;
- f. User computing, smartphones, printers, point of sale and related devices and peripherals;
- g. Any other IT Infrastructure systems and tools;
- h. System monitoring and alerting;
- i. AV Services (Council Chambers & Committee Live Streaming, Smart Boardroom Booking System, Digital Displays, Way Finding, etc.).

Individual projects are identified as activities under this program. The funding and time estimates may be subject to change as determined by corporate priorities, business drivers and market conditions.

Proposed	Proposed Funding Sources		
Res#4-Asset	t R&R	\$5,650	
Project	Title / Ward / Location	Amount	
231427-002	IT Data Centre & Cloud Technology / City Wide / Various	\$1,200	
231427-003	IT Core Data and Voice Communications Technology / City Wide / Various	\$1,200	
231427-004	IT Staff Recoveries & Professional Services / City Wide / Various	\$600	
231427-005	IT Desktop Technology Refresh / City Wide / Various	\$1,150	
231427-006	IT Data Centre Management / City Wide / Various	\$250	
231427-007	Back-Office Equipment / City Wide / Various	\$200	
231427-009	IT Security / City Wide / Various	\$600	
231427-099	Additional Technology Requirements (MC) / City Wide / Various	\$450	

Finance

Corporate Asset Management - \$500

Continue to implement the City's Corporate Asset Management Plan roadmap to meet both legislated requirements and to provide information and tools for effective business decision making. Funding is required for consulting services to: (a) Develop procedures/policies on data management, risk management and levels of service; (b) Further refine the annual State of Local Infrastructure Report card to enable decision makers to prioritize investments; (c) Develop asset management plans for services such as roads, bridges, transit, stormwater, facilities to comply with the legislation and to bring accuracy to the infrastructure gaps; (d) Complete additional capital asset inventory and condition analysis

Proposed Funding Sources		
Res#4-Asset	R&R	\$500
Project	Title / Ward / Location	Amount
231075-001	Corporate Asset Management / City Wide / Various	\$250
231075-002	CAM Consulting / City Wide / Various	\$250

Corporate Support Services

2023 Capital Budget - Project Detail Summaries (\$000s)



Finance Minor Capital - Corporate Wide - \$219

Minor Capital projects are for relatively small expenditures that do not fit into any unique capital project, but do meet the tangible capital asset eligibility criteria and must be capitalized and depreciated. They may be planned or unexpected expenditures and as a result are grouped into one project to provide flexibility in funding each department's unique operational needs.

Proposed	Funding Sources	
Res#4-Asset	R&R	\$204
Res#93-Build	ding Rate Stabilization	\$15
Project	Title / Ward / Location	Amount
231098-001	Minor Capital - Finance / City Wide / City Hall	\$5
231098-002	Minor Capital - Purchasing / City Wide / City Hall	\$5
231098-003	Minor Capital - Legal / City Wide / City Hall	\$5
231098-004	Minor Capital - Court Administration / City Wide / City Hall	\$5
231098-005	Minor Capital - Corporate Services / City Wide / City Hall	\$5
231098-006	Minor Capital - Enforcement / City Wide / City Hall	\$5
231098-011	Minor Capital - Animal Services / City Wide / City Hall	\$5
231098-012	Minor Capital - Building Design & Construction / City Wide / City Hall	\$5
231098-013	Minor Capital - Community Services / City Wide / City Hall	\$5
231098-014	Minor Capital - Facilities Operations & Maintenance / City Wide / City Hall	\$5
231098-015	Minor Capital - Realty Services / City Wide / City Hall	\$3
231098-016	Minor Capital - Recreation / City Wide / City Hall	\$7
231098-017	Minor Capital - Service Brampton / City Wide / City Hall	\$3
231098-018	Minor Capital - Building / City Wide / City Hall	\$15
231098-019	Minor Capital - Performing Arts / City Wide / City Hall	\$5
231098-020	Minor Capital - Economic Development / City Wide / City Hall	\$10
231098-021	Minor Capital - Corporate Projects, Policy & Liaison / City Wide / City Hall	\$2
231098-022	Minor Capital - Risk & Insurance / City Wide / City Hall	\$10
231098-030	Minor Capital - CAO / City Wide / City Hall	\$2
231098-031	Minor Capital - City Clerk / City Wide / City Hall	\$4
231098-033	Minor Capital - Human Resources / City Wide / City Hall	\$14
231098-034	Minor Capital - Internal Audit / City Wide / City Hall	\$2
231098-035	Minor Capital - Organizational Performance & Strategy / City Wide / City Hall	\$2
231098-037	Minor Capital - Strategic Communications / City Wide / City Hall	\$23
231098-041	Minor Capital - Planning / City Wide / City Hall	\$30
231098-042	Minor Capital - Capital Works / City Wide / City Hall	\$10
231098-043	Minor Capital - Environment and Development Engineering / City Wide / City Hall	\$10
231098-044	Minor Capital - Parks / City Wide / City Hall	\$7
231098-045	Minor Capital - Road Maintenance, Operations & Fleet / City Wide / City Hall	\$10

Fire & Emergency Services

2023 Capital Budget - Project Detail Summaries (\$000s)



Fire & Emergency Services Dispatch Upgrade & Equipment - \$200

The Joint Fire Communications Centre (JFCC) is managed by Brampton Fire and Emergency Services on behalf of Mississauga Fire and Caledon Fire. This program is for the replacement and upgrade of communication related equipment.

Proposed Funding Sources		
Res#4-Asset	R&R	\$200
Project	Title / Ward / Location	Amount
232430-001	Dispatch Upgrade & Equipment / City Wide / City Wide	\$200

Fire & Emergency Services Fire Fighting Equipment - \$390

The replacement of bunker gear, helmets, nozzles, hoses, cylinders and other equipment. The NFPA standards dictate that protective clothing needs to be replaced every 10-years. Every Fire Fighter has 2-sets, thereby requiring one set to be replaced every 5-years. All other equipment will require replacement due to unreliability and additional legislative requirements.

Proposed Funding Sources			
Res#4-Asset	t R&R	\$390	
Project	Title / Ward / Location	Amount	
232460-001	Fire Fighting Equipment / City Wide / City Wide	\$390	

Fire & Emergency Services Fire Miscellaneous Initiatives - \$300

Miscellaneous initiatives including station furniture, fixtures, equipment, medical equipment, fitness equipment and minor capital.

Proposed Funding Sources		
Res#4-Asset	t R&R	\$300
Project	Title / Ward / Location	Amount
232110-001	Fire Miscellaneous Initiatives / City Wide / City Wide	\$300

Fire & Emergency Services

2023 Capital Budget - Project Detail Summaries (\$000s)



Fire & Emergency Services Vehicle Replacement - \$2,585

Replacement of various Fire Department vehicles as per replacement lifecycle program (5 year replacement for District Chief vehicles, 8 year replacement for staff vehicles, and 12 year replacement for pumpers/aerials).

Proposed	Proposed Funding Sources		
Res#4-Asset	t R&R	\$2,585	
Project	Title / Ward / Location	Amount	
232310-001	C-207, C-208, C-209 / City Wide / City Wide	\$300	
232310-002	Hazmat-204 / City Wide	\$800	
232310-003	Pumper-209 / City Wide / City Wide	\$900	
232310-004	C-201, C-202, C-203 / City Wide	\$225	
232310-005	C-229, C-239, C-240, C-241, C-242 / City Wide	\$225	
232310-006	C-235 / City Wide / City Wide	\$50	
232310-007	C-290 / City Wide / City Wide	\$45	
232310-008	C-298 / City Wide / City Wide	\$40	

Legislative Services 2023 Capital Budget - Project Detail Summaries (\$000s)



Enforcement & By-law Services Minor Capital - Enforcement - \$40

Funding Sources	
R&R	\$40
Title / Ward / Location	Amount
Enforcement Minor Capital	\$40
	R&R Title / Ward / Location

Planning, Building & Economic Development

2023 Capital Budget - Project Detail Summaries (\$000s)



Economic Development B-Hive - \$300

Located at 8 Nelson Street, the international soft-landing space will be the first of its kind in Brampton and reflective of the growing strategic vision for the city. The space will be an incubator where international entrepreneurs can connect, collaborate and share experiences related to starting their new business in Canada, with direct access to all of the amenities and services readily available within the Brampton Innovation District. Through the Start Up Visa program, they will be provided with programming and mentorship through the City's partner, the Toronto Business Development Centre.

Proposed Funding Sources			
Res#4-Asse	R&R	\$300	
Project	Title / Ward / Location	Amount	
217985-001	B-Hive	\$300	

Planning, Building & Economic Development Planning & Development Services Planning Vision Implementation - \$250

To complete the implementation of the Planning Vision exercise which includes focused community engagement activities and further research on how to implement the Vision.

Proposed	Funding Sources	
Growth Studies & Other (Dev Chg Reserves)		\$125
Res#4-Asset	t R&R	\$125
Project	Title / Ward / Location	Amount
237001-001	Planning Vision Implementation / City Wide	\$250

Policy Planning Heritage Heights Studies - \$100

Project relates to the development of the secondary plan for Huttonville North and Mouth Pleasant West, collectively referred to as the "Heritage Heights Community." This includes resources for the process, technical studies, consultation, concept plans and planning.

Funding Sources	
t R&R	\$100
Title / Ward / Location	Amount
Heritage Heights Studies	\$100
	I Funding Sources t R&R Title / Ward / Location Heritage Heights Studies

Planning, Building & Economic Development

2023 Capital Budget - Project Detail Summaries (\$000s)



Policy Planning Official Plan Review - \$200

The Official Plan Review required by Provincial legislation will focus on areas such as office strategy, employments lands, retail, transportation, heritage, intensification corridors and complete communities. Funding will be required for retaining consultants as required and two contract positions to support this comprehensive undertaking

Proposed	Funding Sources	
Growth Stud	lies & Other (Dev Chg Reserves)	\$90
Res#4-Asset	t R&R	\$110
Project	Title / Ward / Location	Amount
237400-001	Official Plan Review / City Wide	\$200

Policy Planning Studies - \$500

City-wide strategy and action-plan including goals and targets on transforming the City into an age-friendly community and addressing Brampton's current state of housing affordability, including a policy review, assessment of affordable housing tools, and development of draft OP policies. Also undertaking a comprehensive review of the Village of Churchville Heritage Conservation District Plan and to provide recommendations for updating its guidelines following best practices, emerging trends and conformity with recognized heritage protocols and standards.

Proposed	Funding Sources	
Growth Stud	es & Other (Dev Chg Reserves)	\$175
Res#4-Asset	R&R	\$325
Project	Title / Ward / Location	Amount
237003-001	Designated MTSA Integrated Plans / City Wide	\$350
207000 001		Ψοσο

Policy Planning Public Realm Implementation Plan - \$200

Drawings and procedure templates for implementing public realm improvements within Uptown, Downtown, and Queen Street precincts. Key components include "Street for People and Vision Zero Pedestrian Realm Design" - urban planting, street furniture, lighting, way-finding; "Age-friendly Urban Public Spaces Design" - design for four seasons use, accessibility and 24-hour safe environment; "Urban Greenway Cognitive Friendly Design" - trail-heads, look-outs, boardwalks, nature interface; "Public Art and Place-Making Design" - design for animating and culturally distinct environments

Proposed	Funding Sources	
Growth Stud	ies & Other (Dev Chg Reserves)	\$100
Res#4-Asset	t R&R	\$100
Project	Title / Ward / Location	Amount
237941-001	Public Realm Implementation Plan	\$200

Planning, Building & Economic Development

2023 Capital Budget - Project Detail Summaries (\$000s)



Transportation Planning Transportation Master Plan (TMP) - \$50

To undertake the scheduled 5-year review of the City's Transportation Master Plan, implementing the Brampton 2040 Vision, including but not limited to policy updates (e.g, Official Plan), and undertaking associated studies and activities that support/advance the TMP, prioritizing more sustainable and healthier transportation options for Brampton residents including walking, cycling, and transit.

Proposed	Funding Sources	
Growth Stud	lies & Other (Dev Chg Reserves)	\$25
Res#4-Asse	t R&R	\$25
Project	Title / Ward / Location	Amount
237360-001	Transportation Master Plan	\$50

Transportation Planning Transportation Modelling & Data Analytics - \$25

The continued development and improvement of the City's transportation demand modelling capabilities and other data collection and monitoring activities that support Transportation Master Plan and associated transportation studies, reviews, implementation and monitoring.

Proposed	I Funding Sources	
Growth Stud	lies & Other (Dev Chg Reserves)	\$12
Res#4-Asse	t R&R	\$13
Project	Title / Ward / Location	Amount
237357-001	Transportation Modelling & Data Analytics	\$25

2023 Capital Budget - Project Detail Summaries (\$000s)



Building Design & Construction Facilities Repair & Replacement Facilities Repair & Replacement - \$22,572

General repair, replacement (State of Good Repair), alterations and renovations at City wide facilities. Projects are prioritized to address: health and safety, legislative requirements; end of life expectancy; functional obsolescence and enhancements to the delivery of City services. The nature of the projects include, but are not limited to, roofing, structural, mechanical, electrical, building finishes, equipment and systems.

NOTE: Costs for the individual components of this capital project may vary from these estimates, resulting in reallocation of funding to different facilities throughout the City.

Proposed	Funding Sources	
Res#4-Asset	t R&R	\$21,125
Res#91-Fed	eral Gas Tax	\$1,447
Project	Title / Ward / Location	Amount
221650-S	185 Clark Blvd - Clark Facility	\$399
221650-S	Bramalea Transit Terminal	\$252
221650-S	Brampton Public Library (Four Corners)	\$2,096
221650-S	Central Public School Recreation & Arts Centre	\$836
221650-S	Century Gardens Recreation Centre	\$663
221650-S	Civic Centre	\$3,638
221650-S	Ellen Mitchell Recreation Centre	\$340
221650-S	FCCC – Unit 1	\$237
221650-S	Gore Meadows Community Centre & Library	\$337
221650-S	Jim Archdekin Recreation Centre	\$262
221650-S	McMurchy Recreation Centre	\$142
231650-035	Change Room Renovations (Riverstone - 195 Don Minaker Drive) / Ward 08 / Riverstone	\$1,447
231650-036	Office Area Renovations (Riverstone - 195 Don Minaker Drive) / Ward 08 / Riverstone	\$464
231650-S	185 Clark Blvd - Clark Facility	\$1,083
231650-S	55 Queen	\$75
231650-S	Animal Shelter - East	\$110
231650-S	Brampton Curling Club	\$210
231650-S	Cassie Campbell Community Centre	\$119
231650-S	Chinguacousy Park	\$1,105
231650-S	City Hall	\$1,094
231650-S	City Hall Parking	\$851
231650-S	City Wide	\$400
231650-S	Earnscliffe Recreation Centre	\$350
231650-S	Ellen Mitchell Recreation Centre	\$135
231650-S	Emergency/Contingency Funds	\$1,500
231650-S	FCCC Seniors Centre	\$48
231650-S	Fire Station 209	\$258
231650-S	Gage Park - Recreation Programming	\$66
231650-S	Gore Meadows Community Centre & Library	\$162
231650-S	Greenbriar Recreation Centre	\$510
231650-S	Ken Giles Recreation Centre	\$102

2023 Capital Budget - Project Detail Summaries (\$000s)



231650-S	Market Square Parking Garage	\$65
231650-S	McMurchy Recreation Centre	\$628
231650-S	POA Court House	\$290
231650-S	Project Validation Team	\$665
231650-S	Resolution of Contract Disputes	\$300
231650-S	South Fletcher's Sportsplex	\$537
231650-S	Terry Miller Recreation Centre	\$766
231650-S	Trinity Commons Transit Terminal	\$30

Building Design & Construction Interior Design Services Interior Design Services - \$1,085

All accommodation related general repairs, replacements, alterations and renovations within facilities City wide occupied by City staff. Projects are prioritized to address: health and safety, legislative requirements; end of life expectancy; functional obsolescence and enhancements to the delivery of City services. The nature of the projects include, but are not limited to, staff exits, new hires, accommodation special needs, building finishes, administrative space equipment and systems.

NOTE: Costs for the individual components of this capital project may vary from these estimates, resulting in reallocation of funding to different facilities throughout the City.

•	Funding Sources	
Res#4-Asset	t R&R	\$1,085
Project	Title / Ward / Location	Amount
231900-001	Annual Corporate Churn and Workplace Strategy / City Wide / Various	\$750
231900-003	Wayfinding Signage Program / City Wide / Various	\$100
231900-100	Interior Design Services / City Wide / Various	\$235

Building Design & Construction New Construction Animal Shelter - \$20,000

The existing animal shelter is currently undersized and staff are working out of other facilities. This project is to redevelop the existing animal shelter and build a larger facility.

-	Funding Sources	#20.000
Res#4-Asset Project	Title / Ward / Location	\$20,000 Amount
215180-003	Animal Shelter - Construction / TBD	\$20,000

2023 Capital Budget - Project Detail Summaries (\$000s)



Building Design & Construction New Construction Central Storage Facility - \$13,000

To provide a City-owned storage facility central to the Downtown. This facility is to meet storage needs for all City departments and potential City affiliates. The facility will warehouse a broad range of items such as documents, furniture, seasonal furniture, seasonal decorations, building maintenace products, equipment and stage sets.

Proposed	Funding Sources	
Res#4-Asset	R&R	\$13,000
		
Project	Title / Ward / Location	Amount

Building Design & Construction New Construction Fire Station 215 - \$5,500

Land selection and acquisition due diligence, design and construction of Fire Station 215.

Proposed	Funding Sources	
Res#4-Asset	R&R	\$5,500
Project	Title / Ward / Location	Amount
222520-003	Fire Station 215 - Construction / TBD	\$5,500

Building Design & Construction New Construction Fire Station 216 - \$5,500

Land selection and acquisition due diligence, design and construction of Fire Station 216.

\$5,500
Amount
\$5,500

2023 Capital Budget - Project Detail Summaries (\$000s)



Building Design & Construction New Construction Greenbriar Recreation Centre - \$6,000

Greenbriar Recreation Centre is part of the Renewal of Bramalea Recreation facilities. It is part of a larger plan to address aging facilities that include Howden, Balmoral and Chris Gibson. Once the new Chris Gibson ice rink is complete, the Greenbriar rink is to be decommissioned. This project includes the decommissioning of the rink refrigeration system and conversion into a dry-floor arena with related amenities. The arena will also undergo building cladding upgrades and interior renovations to support the new programming.

Proposed	Funding Sources	
Res#91-Fede	eral Gas Tax	\$6,000
Project	Title / Ward / Location	Amount
225790-003	Greenbriar Recreation Centre - Construction / Ward 08 / Greenbriar Recreation Centre	\$6,000

Building Design & Construction New Construction Mississauga / Embleton Community Centre - \$62,000

The Mississauga Embleton Recreation Centre is a new development to serve the growing needs of south-west Brampton. This new development will include indoor and outdoor programming. There will also be a future secondary school located on the adjacent property, the developments are to be closely coordinated to maximize programming and services for the community.

Proposed	Funding Sources	
Recreation (I	Dev Chg Reserves)	\$62,000
Project	Title / Ward / Location	Amount
225700-003	Embleton Recreation Centre - Construction / Ward 06 / Embleton Recreation Centre	\$62,000

Building Design & Construction New Construction New Facilities Development - \$1,040

With a multitude of new facilities required to be built to respond to growth, these funds are required to commence detailed due diligence, scope refinement, establish timelines, create capital budget details for Council consideration, as well as to ensure that proper signage, accessibility, fixtures, equipment and other occupancy-related matters are in place.

NOTE: Costs for the individual components of this capital project may vary from these estimates, resulting in reallocation of funding between these components.

Proposed	Proposed Funding Sources		
Res#4-Asset	t R&R	\$1,040	
Project	Title / Ward / Location	Amount	
231518-001	New Facilities Development / City Wide / Various	\$300	
231518-501	Project Development Team / City Wide / Various	\$740	

2023 Capital Budget - Project Detail Summaries (\$000s)



Capital Works Bridge Repairs - \$5,000

Miscellaneous bridge repairs selected from the Bridge Inventory Management Program. The bridge repairs program is required to maintain bridges to minimum standards. Ongoing bridge maintenance and rehabilitation will result in extended asset life.

Proposed	Funding Sources	
Res#4-Asse	t R&R	\$5,000
Project	Title / Ward / Location	Amount
23/230-001	Bridge Repairs / City Wide / Various Locations	\$5,000

Capital Works Environmental Assessments - \$1,500

Environmental Assessments are required to satisfy the Environmental Assessments Act for capital projects such as road widening and new road construction.

NOTE: Costs for the individual components of this capital project may vary from these estimates and therefore there may be some reallocation of funding between these components.

Proposed	Funding Sources	
Res#4-Asset	R&R	\$113
Roads & Eng	ineering (Dev Chg Reserves)	\$1,387
Project	Title / Ward / Location	Amount
	Title / Ward / Loudion	Alliount
	Torbram Road / Ward 07 / Countryside to Mayfield	\$750

Capital Works Intermodal Drive Widening - \$15,000

To alleviate traffic congestion due to development growth. The project will include: Widening of Intermodal Drive from 2 to 4 lanes, Intersection improvements at Airport Road and Devon Road, Signalization and geometric improvement of Midair Court Intersection, Exclusive right turn lanes for CN trucks including reconfiguration of CN terminal access east of Midair Court, Full depth reconstruction of pavement including storm sewers, Utility relocations (i.e. hydro line, etc.), Sidewalks on the north and south side.

Funding Sources	
tR&R	\$750
gineering (Dev Chg Reserves)	\$14,250
Title / Ward / Location	Amount
Intermodal Drive Widening	\$15,000
	R&R gineering (Dev Chg Reserves) Title / Ward / Location

2023 Capital Budget - Project Detail Summaries (\$000s)



Capital Works Land Acquisitions - \$7,000

To provide funding for the purchase of lands required to permit road projects to proceed. This will ensure that land purchases can be completed without postponing road widening projects. The City will attempt to purchase all required land 1 year in advance of construction for utility relocation to be completed.

NOTE: The uncommitted balances in previous approved general Land Acquisitions projects (#4020) will be transferred to this new Land Acquisition project.

Proposed	Proposed Funding Sources		
Roads & Eng	gineering (Dev Chg Reserves)	\$7,000	
Project	Title / Ward / Location	Amount	
234020-001	Land Acquisitions / City Wide / Various Locations	\$7,000	

Capital Works Minor Capital - Engineering - \$120

Minor Capital projects are for relatively small expenditures that do not fit into any unique capital project, but do meet the tangible capital asset eligibility criteria and must be capitalized and depreciated. They may be planned or unexpected expenditures and as a result are grouped into one project to provide flexibility in funding each department's unique operational needs.

Proposed	Funding Sources	
Res#18-Dev Cont for Future Construction		\$65
Res#4-Asset	Res#4-Asset R&R	
Project	Title / Ward / Location	Amount
232999-001	Miscellaneous / City Wide / City Wide	\$120

Capital Works Pre-Engineering - \$750

In order to facilitate the timely delivery of capital projects, funds are expended on Pre-Engineering tasks such as surveying in advance of any civil engineering works, which is used to assist with the design.

Proposed	Funding Sources	
Res#4-Asset	Res#4-Asset R&R	
Roads & Eng	Roads & Engineering (Dev Chg Reserves)	
Project	Title / Ward / Location	Amount
233620-001	Pre-Engineering / City Wide / Various Locations	\$750

2023 Capital Budget - Project Detail Summaries (\$000s)



Capital Works Project Design - \$4,750

Design of selected future projects in order to accelerate overall project implementation and alleviate traffic congestion due to development growth.

NOTE: Costs for the individual components of this capital project may vary from these estimates and therefore there may be some reallocation of funding between these components.

Proposed Funding Sources		
Roads & Eng	gineering (Dev Chg Reserves)	\$4,750
Project	Title / Ward / Location	Amount
233610-002	Detailed Design / City Wide / Various Locations	\$4,000
233610-003	Road and Pedestrian Bridges detailed design / City Wide / City Wide	\$750

Capital Works Road Infrastructure Miscellaneous - \$450

In order to facilitate timely closure of completed projects, this funding will address ancillary costs related to Road Infrastructure related projects, such as warranty issues or legal requirements.

Proposed	Funding Sources	
Res#4-Asset	t R&R	\$45
Roads & Eng	gineering (Dev Chg Reserves)	\$405
Project	Title / Ward / Location	Amount
233830-001	Roads / City Wide / City Wide	\$150
233830-002	Miscellaneous Bridges / City Wide / City Wide	\$150
233830-003	Sidewalks / City Wide / City Wide	\$50
233830-004	Utilities / City Wide / City Wide	\$100

Capital Works Road Resurfacing Program - \$20,000

Road Resurfacing program selected from the Road Inventory Management System called Deighton Total Infrastructure Management System (DTIMS). The Road Resurfacing program is required to maintain the existing road infrastructure to minimum standards. This program is also used to facilitate the implementation of bicycle facilities in accordance with the criteria established from the bicycle facility implementation program.

Proposed	Funding Sources	
Res#91-Fede	eral Gas Tax	\$20,000
Project	Title / Ward / Location	Amount
233820-001	Road Resurfacing Program / City Wide / Various Locations	\$20,000

2023 Capital Budget - Project Detail Summaries (\$000s)



Capital Works Sidewalks - \$600

The project consists of the construction of new sidewalks as part the missing link sidewalk program.

NOTE: Costs for the individual components of this capital project may vary from these estimates and therefore there may be some reallocation of funding between these components.

Proposed	Funding Sources	
Roads & Eng	neering (Dev Chg Reserves)	\$600
Project	Title / Ward / Location	Amount

Capital Works Torbram Road Widening - \$40,000

To alleviate traffic congestion due to development growth in the Springdale area. Work includes construction of a noise wall and capacity improvements, through road widening and installation of multi use paths.

Proposed	Funding Sources	
Res#91-Fede	eral Gas Tax	\$4,000
Roads & Eng	gineering (Dev Chg Reserves)	\$36,000
Project	Title / Ward / Location	Amount
233760-001	Torbram Road Widening / Ward 07 / Ward 08 / Queen Street to Steeles Avenue	\$40,000

Capital Works Utility Relocation - \$5,500

Relocation of utilities required as part of future road improvement projects.

Proposed	Funding Sources	
Res#4-Asset	R&R	\$275
Roads & Eng	gineering (Dev Chg Reserves)	\$5,225
Project	Title / Ward / Location	Amount
233625-003	Various locations / City Wide / City Wide	\$5,500

2023 Capital Budget - Project Detail Summaries (\$000s)



Environment & Development Engineering Environmental Master Plan Implementation - \$500

To undertake the action items identified in the council endorsed Environmental Master Plan in order to meet the City's goals for air, land, water, people, energy and waste across the organization.

Proposed	Funding Sources	
Res#4-Asset	t R&R	\$500
Project	Title / Ward / Location	Amount
237485-001	Implementation of EMP actions, programs and studies / City Wide / Various	\$500

Environment & Development Engineering Inspire Boulevard - \$6,380

To alleviate traffic congestion due to development growth.

Proposed	Funding Sources	
Roads & Eng	gineering (Dev Chg Reserves)	\$6,380
Project	Title / Ward / Location	Amount
233320-001	Inspire Blvd. 48-1 - Sleighbell to Bramalea Road 450m / Ward 09 / 48-1 West of Bramalea Road	\$880
233320-002	Structure - Inspire Blvd. 48-1 - Sleighbell to Bramalea Road 450m / Ward 09 / 48-1 West of Bramalea Road	\$5,500

Environment & Development Engineering Rivermont Road - \$500

To alleviate traffic congestion due to development growth.

Funding Sources	
gineering (Dev Chg Reserves)	\$500
Title / Ward / Location	Amount
Rivermont Road - South Limit of the Plan to South Limit of Embleton Road 250m / Ward 06 / South of Embleton Road	\$500
	Title / Ward / Location Rivermont Road - South Limit of the Plan to South Limit of Embleton Road 250m / Ward 06 / South of

2023 Capital Budget - Project Detail Summaries (\$000s)



Environment & Development Engineering Riverwalk - \$16,000

To underake planning and design for Downtown Brampton flood protection works (as per approved Environmental Assessment) and Riverwalk Urban Design Master Plan initiatives. This will also include other supplementary studies and initiatives necessary to inform and advance Riverwalk.

Proposed	Funding Sources	
Cost Recove	ery-Federal	\$6,400
Res#46 - Sto	ormwater Charge	\$9,600
Project	Title / Ward / Location	Amount
237735-001	Program Management and Flood Protection Environmental Assessment / City Wide / Area between Vodden St to Clarence St and Main St to Centre St	\$16,000

Environment & Development Engineering Storm Water Management - Restoration - \$4,400

To undertake periodic activities to restore the functioning of the stormwater management system (excluding storm sewers). This includes dredging of stormwater management ponds to restore their ability to adequately clean runoff water collected by the storm sewer system, cleaning of oil/grit separators, erosion repairs, and maintenance of watercourses.

Proposed	Funding Sources	
Res#46 - Sto	ormwater Charge	\$4,400
Project	Title / Ward / Location	Amount
234940-001	Stormwater Facilities Restoration / Cleaning / City Wide / Various	\$4,000
234940-002	Watercourse and stream corridor maintenance and restoration / City Wide / Various	\$400

Environment & Development Engineering Storm Water Management Study - \$400

To undertake studies to develop strategies, investigate issues, define criteria and make recommendations on stormwater management issues. These include specific flood feasibility and water quality investigations, impact assessments and mitigation strategies including climate change, development of drainage design criteria, and preparation of guidelines and best practices.

Proposed	Funding Sources	
Res#46 - Sto	ormwater Charge	\$400
Project	Title / Ward / Location	Amount
234950-001	Storm Water Management Study / City Wide / Various	\$400

2023 Capital Budget - Project Detail Summaries (\$000s)



Environment & Development Engineering Storm Water Pond Retrofits - \$1,700

To undertake stormwater pond retrofits in areas where stormwater quality controls do not exist, to improve management and quality of stormwater runoff to meet current standards. Retrofits are also used to provide environmental benefits as compensation for habitat impacts arising from City capital works projects, in order to satisfy Provincial and Federal endangered species legislation.

Proposed	Funding Sources	
Res#46 - Sto	ormwater Charge	\$1,500
Res#4-Asset	t R&R	\$10
Roads & Eng	gineering (Dev Chg Reserves)	\$190
Project	Title / Ward / Location	Amount
234945-001	Stormwater Pond Retrofit Program / City Wide / Various	\$1,500
234945-002	Stormwater Pond Retrofits - Construction / City Wide / Various	\$200

Environment & Development Engineering Stormwater and Environmental Monitoring - \$650

This project will provide monitoring and data collection of flow, water quality, geomorphology, temperature and other environmental aspects to assess whether stormwater management is achieving environmental targets, to assess the stability and effectiveness of erosion remediation and watercourse stabilization works, to assess the benefits of environmental works undertaken as compensation for impacts from capital projects, and to inform preparation of asset management and level-of-service models.

Proposed	Funding Sources	
Res#46 - Sto	ormwater Charge	\$400
Roads & Eng	gineering (Dev Chg Reserves)	\$250
Project	Title / Ward / Location	Amount
	Title / Ward / Location Stormwater Monitoring / City Wide / Various	Amount \$400

Environment & Development Engineering Stormwater Asset Management - \$1,500

To undertake programs and activities necessary to collect, store, process, and analyze information on the condition, performance and life cycle of the City's stormwater management infrastructure. This includes development and maintenance of asset management plan; CCTV inspections; erosion assessments; geolocation, survey and inventory of assets; condition assessment and ranking; creation and maintenance of asset registries; development of capital improvement plans; development of capacity and Level-of-service models.

Proposed	Funding Sources	
Res#46 - Sto	ormwater Charge	\$1,500
Project	Title / Ward / Location	Amount
234941-001	City-wide CCTV Inspection Program / City Wide / Various	\$1,500

2023 Capital Budget - Project Detail Summaries (\$000s)



Facilities Operations & Maintenance Asset Management & Capital Planning Energy Programs - \$500

Energy Management (EM) has three objectives: minimize energy and emissions and maximize cost recovery. To maximize cost recovery, energy management implements energy retrofit projects, manages feasibility studies, oversees deep energy retrofits (collaboration with BDC) and provides education and awareness programs, For implementation of energy retrofits, typical projects may include lighting, mechanical and electrical equipment, building automation/control and building envelope which lead to utility cost reductions (gas, electricity and water). EM also implements the installation of EV charging stations which encourages the adoption of EVs that reduce emissions when compared to fossil fuel powered vehicles. Regarding studies, typical subject matter may include: carbon neutral facilities, clean technology, data analytics for electric vehicle (EV) charging stations, and energy audits. A significant study and project element is third party funding applications that EM submits to federal/provincial governments and utilities. Education and training projects include workshops, energy efficiency webinars/sessions, and updates of the Energy Management Guide to increase awareness that may lead to cost and GHG reductions.

Costs for specific projects (including studies) may vary based on market maturity and conditions, thus there may be reallocation of funds from one project to another.

Proposed	Funding Sources	
Res#4-Asse	: R&R	\$500
Project	Title / Ward / Location	Amount
231520-001	Energy Program (GHG Reduction, Energy Savings, Water Conservation) / City Wide / Various	\$500

Facilities Operations & Maintenance Asset Management & Capital Planning Facility Inspections & Audits - \$1,980

These projects deliver building inspections, emergency & legislative repairs, assessments, remediations, & facility audits, in order to ensure that all City facilities are maintained in good condition

NOTE: Costs for the individual components of this capital project may vary from these estimates, resulting in reallocation of funding to different facilities throughout the City.

Proposed	Proposed Funding Sources		
Res#4-Asse	t R&R	\$1,980	
Project	Title / Ward / Location	Amount	
231760-001	Electric Infrared Scan (2 Phases) / City Wide / Various Locations	\$25	
231760-002	Facilities Maintenance Emergency & Legislative Repairs / City Wide / Various Locations	\$900	
231760-003	Capital Recovery / City Wide / Various Locations	\$255	
231760-004	Various Asbestos/DSS Assessment & Abatement Programs / City Wide / Various Locations	\$300	
231760-005	Radon Testing & Mitigation Program / City Wide / Various Locations	\$100	
231760-006	Building Condition Audits / City Wide / Various Locations	\$250	
231760-007	Survey Consulting / City Wide / Various Locations	\$50	
231760-008	Cost Consulting / City Wide / Various Locations	\$50	
231760-009	Electrical Engineering Consulting / City Wide / Various Locations	\$50	

2023 Capital Budget - Project Detail Summaries (\$000s)



Facilities Operations & Maintenance Security Services Corporate Security Systems - \$100

In order to ensure security systems in all municipal facilities become integrated and standardized, system upgrades are required. All projects in this category are geared to ensuring the best and most cost effective way of introducing security technology at the City for the well-being of our employees and visitors.

Proposed	Funding Sources	
Res#4-Asset	t R&R	\$100
Project	Title / Ward / Location	Amount
231850-001	Corporate Security / City Wide / Various Locations	\$100

Facilities Operations & Maintenance Security Services Minor Capital – Corporate Security - \$401

Minor Capital projects are for expenditures that do not fit into any unique capital project, but do meet the tangible capital asset eligibility criteria and must be capitalized and depreciated. They may be planned or unexpected expenditures and as a result are grouped into one project to provide flexibility in funding each department's unique operational needs.

Proposed Funding Sources		
Res#4-Asset	t R&R	\$401
Project	Title / Ward / Location	Amount
231899-001	Minor Capital - Services Systems / City Wide / Various Locations	\$151
231899-002	Phase 5 Re-keying the Civic Centre and FCCC / Ward 03 / Downtown Campus	\$150
231899-003	Security Audit Mandated Equipment Upgrades (Recreation Centres) / City Wide	\$100

Road Maintenance, Operations & Fleet Fleet Services New Equipment/Vehicles - \$500

Vehicles and equipment are added to the fleet based on growth of our business relating to additional roads and boulevards and larger areas to maintain, including parkland.

Proposed	Funding Sources	
Res#4-Asset	t R&R	\$500
Project	Title / Ward / Location	Amount
232910-001	New Vehicles and Equipment - Growth and Service / City Wide / Various	\$500

2023 Capital Budget - Project Detail Summaries (\$000s)



Road Maintenance, Operations & Fleet Fleet Services Replacement Equipment/Vehicles - \$4,000

The vehicle and equipment replacement program forms part of the 10 year Fleet asset management strategy to ensure a safe, reliable and efficient operation. All units undergo a full review of utilization, hours, odometer, application, technology and full mechanical condition assessment before they are considered and prioritized for replacement in the plan.

Proposed	Funding Sources	
Res#4-Asse	t R&R	\$4,000
Project	Title / Ward / Location	Amount

Road Maintenance, Operations & Fleet Fleet Services Special Tools - \$45

Maintenance tools.

Proposed	Funding Sources	
Res#4-Asset	t R&R	\$45
Project	Title / Ward / Location	Amount
232930-001	Special Tools / City Wide / Various	\$45

Road Maintenance, Operations & Fleet Road Operations Active Transportation - \$1,000

Construction of a connected cycling and pedestrian network across the City (as per the Active Transportation Master Plan) to enable safer, more convenient travel by non-motorized modes.

Proposed	Funding Sources	
Res#91-Fede	eral Gas Tax	\$1,000
Project	Title / Ward / Location	Amount
233131-001	Active Transportation Enhancements / City Wide / Various	\$1,000

2023 Capital Budget - Project Detail Summaries (\$000s)



Road Maintenance, Operations & Fleet Road Operations AVL/GPS Solution - \$100

The supply and installation of an Enterprise Automated Vehicle Location (AVL) and Global Positioning System (GPS) solution. This solution will enhance winter event operations by eliminating manual paper processes as well as providing a solution to mitigate risk to the City and to adhere with Patrolling requirements of Regulation 239/02. The track and trace function of the solution will be used on other specified fleet vehicles for enhancing City operations (efficient dispatching) and help ensure staff safety.

Proposed	Funding Sources	
Res#4-Asset	t R&R	\$100
Project	Title / Ward / Location	Amount
233040-001	AVL/GPS Solution / City Wide / Various	\$100

Road Maintenance, Operations & Fleet Road Operations Minor Capital – Operations - \$10

Minor Capital projects are for relatively small expenditures that do not fit into any unique capital project, but do meet the tangible capital asset eligibility criteria and must be capitalized and depreciated. They may be planned or unexpected expenditures and as a result are grouped into one project to provide flexibility in funding each department's unique operational needs.

Proposed	Funding Sources	
Res#4-Asset	t R&R	\$10
Project	Title / Ward / Location	Amount
233099-001	Minor Capital - Operations / City Wide / Various	\$10

Road Maintenance, Operations & Fleet Road Operations Parking Lots - \$325

Removal and replacement of deteriorated asphalt and sidewalk at various facility parking lots throughout the City.

Proposed	Funding Sources	
Res#4-Asse	t R&R	\$325
Project	Title / Ward / Location	Amount
232831-001	Parking Lots / City Wide / Various	\$325

2023 Capital Budget - Project Detail Summaries (\$000s)



Road Maintenance, Operations & Fleet Road Operations

Road Operation - Preventative Maintenance - \$6,519

Contracted services provided by external organizations for the regular maintenance e.g. monthly servicing, regular inspections/servicing and hardware maintenance.

Proposed	Funding Sources	
Res#4-Asset	R&R	\$6,519
Project	Title / Ward / Location	Amount
213998-001	RMOF - Preventative Maintenance	\$5,695
213998-002	FOM - Preventative Maintenance	\$824

Road Maintenance, Operations & Fleet Traffic Services Controlled Pedestrian Crosswalks - \$100

Implementation of Controlled Pedestrian Crosswalks will improve pedestrian road crossing safety to satisfy recommendations outlined by the Active Transportation Master Plan and Vision Zero.

Proposed	Funding Sources	
Res#4-Asset	rR&R	\$100
Project	Title / Ward / Location	Amount
232761-001	Controlled Pedestrian Crosswalks / City Wide / Various	\$100

Road Maintenance, Operations & Fleet Traffic Services Minor Capital - Traffic - \$10

Minor Capital projects are for relatively small expenditures that do not fit into any unique capital project, but do meet the tangible capital asset eligibility criteria and must be capitalized and depreciated. They may be planned or unexpected expenditures and as a result are grouped into one project to provide flexibility in funding each department's unique operational needs.

Proposed	Proposed Funding Sources			
Res#4-Asset	t R&R	\$10		
Project	Title / Ward / Location	Amount		
232799-001	Minor Capital - Traffic / City Wide / Various	\$10		

2023 Capital Budget - Project Detail Summaries (\$000s)



Road Maintenance, Operations & Fleet Traffic Services Streetlighting - \$1,930

Improves and upgrades the aging street light system to current standards. These standards improve safety, reduces energy, and maintenance costs by replacing High Pressure Sodium fixtures with Light Emitting Diode (LED) fixtures.

Proposed	Funding Sources	
Res#4-Asset	R&R	\$1,930
Project	Title / Ward / Location	Amount
234530-001	Street Lighting Rebuild - NW G-Section Phase 1 - Construction / Ward 08 / G Section	\$450
234530-002	Street Lighting Rebuild - J-Section Phase 1 - Construction / Ward 08 / J Section	\$450
234530-003	Street Lighting Rebuild - E-Section Phase 3 - Construction / Ward 07 / E Section	\$200
234530-004	Street Lighting Rebuild - Central Park Drive - Design & CA / Ward 07 / Bramalea Road to Queen Street east	\$60
234530-005	Decorative Lighting Rebuild - Phase 3A - Construction / Ward 10 / Various	\$560
234530-006	Street Lighting Rebuild - J-Section Phase 2 - Design & CA / Ward 08 / J Section	\$60
234530-007	Safety Cable Installation / City Wide / Various	\$50
234530-008	Hydro Infrastructure Modification - Design & Construction / City Wide / Various	\$100

Road Maintenance, Operations & Fleet Traffic Services Streetlighting LED Retrofit - \$3,500

Procurement and installation of Light Emitting Diode (LED) street lights to replace the existing High Pressure Sodium fixtures on roadways. This program will reduce the energy consumption associated with the existing street light system and is anticipated to reduce maintenance costs.

Proposed	Funding Sources	
Res#91-Fed	eral Gas Tax	\$3,500
Project	Title / Ward / Location	Amount
234531-001	Streetlight LED Retrofit / City Wide / Various	\$3,500

Road Maintenance, Operations & Fleet Traffic Services Streetlighting Monitoring System - \$200

Investigate Smart City/Streetlight monitoring system technology and pilot locations.

Ü	, ,	5 ,		•		
Proposed	Funding Sources					
Res#4-Asset	R&R					\$200
Project	Title / Ward / Locatio	n				Amount
234536-001	Streetlighting Monitori	ng System / City \	Nide / Various			\$200
•						

2023 Capital Budget - Project Detail Summaries (\$000s)



Road Maintenance, Operations & Fleet Traffic Services Traffic Signal LED Replacement Program - \$500

Replacement of existing Light Emitting Diode (LED) traffic signals nearing the end of useful life.

Proposed	Funding Sources	
Cost Recovery-Regional		\$200
Res#4-Asse	t R&R	\$300
Project	Title / Ward / Location	Amount
232750-001	LED Replacement Program - Traffic Signals / City Wide / Various	\$500

Road Maintenance, Operations & Fleet Traffic Services Traffic Signal Modernization Program - \$750

Traffic Signal Modernizations improve and upgrade the aging traffic signal equipment to current standards. These standards improve safety, accessibility and the overall appearance at the intersection. Safety enhancements such as sightlines, pedestrian accessibility, and traffic signal phasing are also considered in the modification of the traffic signals.

Proposed	Funding Sources	
Res#4-Asset	t R&R	\$750
Project	Title / Ward / Location	Amount
232770-001	Traffic Signal Upgrades / City Wide / Various	\$750

Road Maintenance, Operations & Fleet Traffic Services Traffic Signalization - \$750

Installation of traffic signals. These traffic signals add to the existing infrastructure network creating efficient and safe traffic control for vehicles, bikes, and pedestrians. Warranted through traffic needs, Vision Zero, and flow of traffic.

Proposed	I Funding Sources	
Roads & En	gineering (Dev Chg Reserves)	\$750
Project	Title / Ward / Location	Amount
232710-001	Traffic Signalization / City Wide / Various	\$750

2023 Capital Budget - Project Detail Summaries (\$000s)



Road Maintenance, Operations & Fleet Traffic Services Traffic System Detectors - \$100

Procurement and installation of vehicle detectors at various locations to connect with the Traffic Management Centre. This will allow staff to monitor real-time traffic volumes, react to changes in traffic flow, and feed information into our Open Data site.

Proposed	Funding Sources	
Res#4-Asset	t R&R	\$100
Project	Title / Ward / Location	Amount
232745-001	Traffic System Detectors / City Wide / Various	\$100



Transit Operations Bus Purchases - \$88,281

Low-floor buses for growth and replacement needs. A gradual increase in total fleet size is required to meet the expanding needs of a rapidly growing municipality.

Proposed	Funding Sources	
Federal Subs	sidy	\$23,213
Provincial Su	ıbsidy	\$19,342
Res#119-Tra	ansit Levy	\$13,683
Res#4-Asset	R&R	\$20,248
Transit (Dev	Chg Reserves)	\$11,795
Project	Title / Ward / Location	Amount
234690-001	Low-Floor Bus Purchases (40' Conventional) / City Wide	\$13,808
234690-002	Low-Floor Bus Purchases (40' Conventional Replacements) / City Wide	\$30,248
234690-003	Low-Floor Bus Purchases (60' Articulated) / City Wide	\$44,225

Transit Operations Bus Refurbishments - \$15,863

Refurbish buses for the purpose of meeting service needs, safety, and to extend their lifecycle from the 12 year design life to 18 years. This will permit transit to maintain current and future service levels.

Proposed	Funding Sources	
Federal Subs	sidy	\$6,345
Provincial Su	ubsidy	\$5,287
Res#119-Tra	ansit Levy	\$4,231
Project	Title / Ward / Location	Amount
234680-001	Bus Refurbishment (Body/Major) / City Wide	\$10,304
234680-002	Hybrid Bus Battery ESS Refresh Kit / City Wide	\$1,971
234680-003	Bus Refurbishment (Engine) / City Wide	\$2,456
234680-004	Bus Refurbishment (Hybrid System) / City Wide	\$468
234680-005	Bus Refurbishments (Artic Joint)	\$664

Transit Operations Bus Shelters/Pads/Stops - \$420

Shelters, pads and stop installations at various locations in the City. To increase the passenger comfort, safety and integrity of boulevards. To improve the attractiveness and convenience of using transit.

Proposed Funding Sources			
Res#119-Tra	Res#119-Transit Levy \$420		
Project	Title / Ward / Location	Amount	
234770-001	Bus Shelters/Pads/Stops / City Wide / Various Locations	\$420	

Transit

2023 Capital Budget - Project Detail Summaries (\$000s)



Transit Operations Fare Collection Equipment - \$5,000

Implementation of a GTA Fare Collection System. The first generation of PRESTO equipment is approaching the end of its useful life. This project is part of a co-ordinated GTA-wide device refresh program.

Proposed	Funding Sources	
Res#119-Transit Levy		
Project	Title / Ward / Location	Amount
234670-001	Fare Collection System / City Wide	\$5,000

Transit Operations Hurontario Light Rail Transit - \$1,400

To provide funding for the Hurontario LRT Brampton project office including staff and professional services.

Proposed	Funding Sources	
Cost Recovery-Other		\$1,210
Res#4-Asset	t R&R	\$190
Project	Title / Ward / Location	Amount
164110-001	Hurontario Light Rail Transit / Ward 03 / Ward 04 / Project Office	\$1,400

Transit Operations Minor Capital – Transit - \$350

Minor Capital projects are for relatively small expenditures that do not fit into any unique capital project, but do meet the tangible capital asset eligibility criteria and must be capitalized and depreciated. They may be planned or unexpected expenditures and as a result are grouped into one project to provide flexibility in funding each department's unique operational needs. Costs for the individual components of this capital project may vary from these estimates and therefore there may be some reallocation of funding between these components

Proposed	f Funding Sources	
Res#119-Tr	ansit Levy	\$350
Project	Title / Ward / Location	Amount
234799-001	Minor Capital / City Wide / All Transit Facilities	\$350

Transit

2023 Capital Budget - Project Detail Summaries (\$000s)



Transit Operations

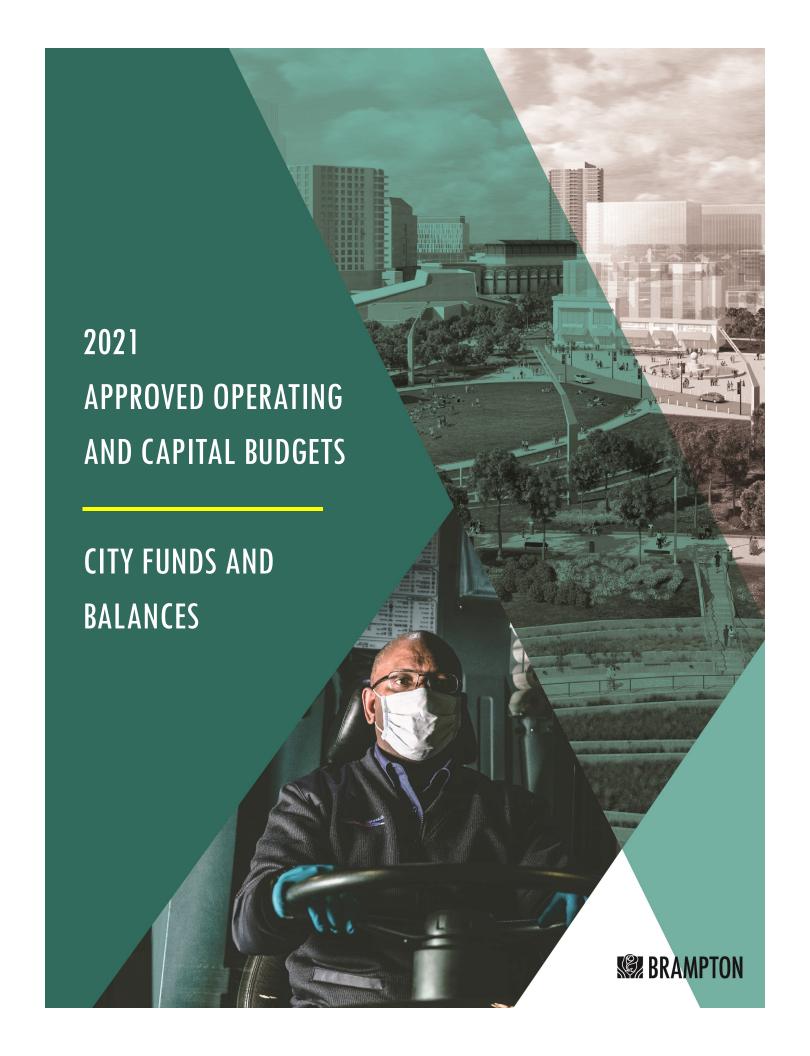
Transit - Preventative Maintenance - \$763

Contracted services provided by external organizations for the regular maintenance e.g. monthly servicing, regular inspections/servicing and hardware maintenance.

Proposed	Funding Sources	
Res#119-Tra	ansit Levy	\$763
Project	Title / Ward / Location	Amount
214998-001	Preventative Maintenance	\$763

Transit Operations Zum Shelter Refurbishments - \$112

Proposed	Funding Sources	
Res#4-Asse	t R&R	\$112
Project	Title / Ward / Location	Amount
234772-001	Zum Shelter Refurbishments	\$112



City Funds and Balances



The General Fund consists of both the Operating and Capital Budgets. The Operating and Capital Budgets amount to \$766.9 million and \$475.6 million respectively. There are amounts in the Capital Budget such as the Tax Based Capital Contribution, Debt Tax Supported and Dedicated Transit Fund that are funded via Property Taxes in the Operating budget.

Below is a summary table of the funding sources and balances (\$000s) for the General Fund.

Funding Source	 perating Budget	Capital Budget	Total General Fund
Property Taxes	502,073		502,073
User Fees & Service Charges	216,639		216,639
Investment & Other Income	8,775		8,775
Contribution from Reserves	24,722		24,722
Grants & Subsidies	14,692		14,692
Development Charge		62,894	62,894
Tax Base Capital Contribution *		91,001	91,001
Debt - Tax Supported *		46,608	46,608
Federal / Provincial Grants		170,465	170,465
Federal Gas Tax		51,905	51,905
Other Funding *		28,418	28,418
Dedicated Transit Fund *		13,270	13,270
Stormwater Charge		6,678	6,678
External Recoveries		4,332	4,332
Total	\$ 766,902	\$475,571	\$1,242,473

^{*} Capital Funding from these sources are from Reserves and Reserve Funds that are funded from Contributions made from the Operating Budget

City Funds and Balances



iod Ending September 30, 2020 (\$000s) YEAR-END BALANCES			Q3	
	2017	2018	2019	2020
Financial Strategy Reserve Funds				
Res # 211 - Interest Rate Stabilization	9,216	8,075	5,788	5,950
Res # 200 - Debt Repayment	9,210	3,237	9,007	10,860
Res # 100 - Legacy Fund	100,000	100,000	99,000	97,674
Res # 110 - Community Investment Fund	15,099	25,105	49,158	49,524
Subtotal	\$124,315	\$136,418	\$162,954	\$164,008
	, ,	, ,	, ,	
Development Charges				
Res # 130 - DC:Growth Studies & Other	3,613	3,252	3,791	3,227
Res # 132 - DC:Library	(10,705)	(10,222)	(5,633)	(4,813)
Res # 133 - DC:Fire Protection	(11,746)	(12,958)	(15,343)	(13,513)
Res # 134 - DC:Recreation	117,241	110,067	90,789	85,434
Res # 135 - DC:Transit	(37,592)	(37,876)	(44,394)	(39,099)
Res # 136 - DC:Public Works Buildings & Fleet	(34,866)	(34,657)	(31,961)	(31,007)
Res # 137 - DC:Roads	49,384	20,714	7,052	9,547
Res # 138 - DC:Parking Lots	7,218	6,898	6,608	6,232
Res # 142 - DC:Bramwest North South Trans	20,213	21,494	24,322	25,773
Subtotal	\$102,759	\$66,712	\$35,230	\$41,782
Other-Development Related				
Res # 2 - Cash in lieu of Parkland	102,048	102,881	106,733	113,329
Res # 18 - Dev. Cont. for Future Construction	30,158	30,947	32,534	33,302
Res # 26 - Cash-In-Lieu of Downtown Parking	40	41	42	43
Res # 37 - Official Plan Review Reserve Fund	178	303	208	51
Res # 38 - Subdivision Maintenance	14,420	15,053	15,808	16,244
Subtotal	\$146,844	\$149,225	\$155,325	\$162,970
Tax Base Capital Reserve Funds				
Res # 4 - Asset Replacement	22,869	36,488	27,729	(11,659)
Res # 36 - Joint Use Facility Agreements	478	542	592	603
Res # 46 - Stormwater Charge	710	042	002	(6,560)
Res # 58 - Theatre Capital Improvements	717	771	615	292
Res # 78 - 10% Non-DC	9,592	7,699	4,662	2,610
Res # 119 - Transit Levy	,,,,,,	.,555	76	265
Subtotal	\$33,657	\$45,500	\$33,674	(\$14,450)

City Funds and Balances



Period Ending September 30, 2020 (\$000s)	YEAR	YEAR-END BALANCES		
	2017	2018	2019	Q3 2020
Special Purpose Reserve Funds				
Res # 3 - Workers' Compensation Fund	7,701	7,528	7,413	7,923
Res # 8 - 3rd Party Liab. Self Insurance	15,725	18,242	0	0
Res # 10 - Civic Centre/Corporate Facilities	900	1,379	1,907	1,942
Res # 12 - Land Proceeds	(23,500)	(9,619)	(27,314)	(27,541)
Res # 15 - Conversion of Employee Sick Leave	7,596	7,747	7,937	8,086
Res # 16 - Community Grant Surplus Reserve	1,002	1,109	633	643
Res # 19 - Employee Ben. Prem. Rate Stabilization	5,480	4,865	5,725	5,468
Res # 22 - Sport /Entertainment Centre	8,232	8,237	8,243	8,248
Res # 23 - Brampton Columbarium	22	26	29	32
Res # 25 - Municipal Elections	2,264	1,020	1,641	2,450
Res # 30 -Energy Efficiencies	2,204	1,020	1,041	772
Res # 42 - C.A.R.E. Program	3	3	0	0
Res # 53 - Brampton Senior Fund	50	51	51	50
Res # 54 - LACAC	46	46	48	48
Res # 59 - Fire / Life Safety Centre	186	190	194	198
Res # 88 - Community Improvement Plan Fund	309	327	291	311
Res # 89 - Dedicated Gas Tax Reserve	5,556	5,551	2,929	4,469
Res # 91 - Federal Gas Tax Reserve	3,719	6,436	13,383	32,539
	38,019	33,491	40,514	41,094
Res # 93 - Building Rate Stabilization Res # 95 - Accele Ride Reserve	262	302	40,514	•
	269	377	9	12 44
Res # 96 - Transportation Initiatives Reserve	132		-	
Res # 97 - Multi -Year Non-Capital Projects		134	138	140
Res # 121 - Municipal Transit Capital	16	23	8	24,468
Res # 122 - Municipal Road & Bridge Infrastructure	26	38	44	44
Res # 123 - Miscellaneous Fed / Prov Transit Capital Grant	16	142	486	521
Res # 124 - Municipal Transit Demand Management	1	1	1	1
Res # 125 - Heritage Initiatives	47	52	56	58
Res # 126 - Pledge to Peel Memorial Hospital	11,494	20,350	20,851	21,241
Res # 127 - Major Maintenance Reserve Fund	2,284	2,973	3,690	4,116
Res # 128 - Brampton Starter Company	310	162	315	377
Res # 129 - Brampton University Reserve Fund	24	25	25	26
Subtotal	\$88,191	\$111,206	\$89,254	\$137,781
Total Reserve Funds	\$495,765	\$509,060	\$476,437	\$492,092
Other Reserves				
General Rate Stabilization Reserve	67,791	71,345	71,774	69,451
Subtotal	\$67,791	\$71,345	\$71,774	\$69,451
Total Reserve Funds and Reserve	\$563,556	\$580,405	\$548,211	\$561,542