BRAMPTON Flower City

Planning and Development Services

Building Division 8850 McLaughlin Road, Unit 1 Brampton, ON L6Y 5T1

Building Permit Requirements

Porch / Porch Enclosure

NOTE TO APPLICANTS: Please check with the Zoning Plans Examiner of the Building Division to determine the maximum size and the number of accessory buildings permitted on the property and verification of applicability of Mature Neighbourhood requirements, in accordance with the City of Brampton, Zoning By-law, prior to submitting an application for a building permit.

Required Documents & Plans

The following information is required at submission. Incomplete applications cannot be accepted

- 1. Completed building permit application consisting of:
 - Application form "Permit to Construct or Demolish"
 - Schedule 1: Designer Information
 - Applicable Law Check List
- 2. Two sets of plans drawn to scale which must include:
 - Site Plan and Legal Property Survey Show the location and dimensions of the existing buildings and proposed porch on the site plan and show the dimensions from the proposed porch to the lot lines and existing buildings. A copy of a legal survey must accompany the site plan. (see sample drawings)
 - Plan and Section drawings

Foundation	 provide footing and 	foundation	construction	details

Plan View
 provide dimensions of porch, provide wall (if any) and roof construction details (size and spacing of framing members) and the framing for all openings (windows and doors) note: if engineered trusses are proposed – engineered truss details are required at the time of

submission

· provide joist material, size, spacing and dimension (span) where new floor is provided

• illustrate footing, foundation, porch floor construction, wall construction (if any), roof

• illustrate method of connection to house (floor and roof)

provide wall cladding and roof covering details

construction, beam and lintel sizes

3. Permit fee of \$307.49 applies to our Standard 10 Day Permit Application Service

Building Permit Issuance

Details

Where a permit is to be issued for construction within a common element of a registered condominium a Notice of
Permission to Construct form, signed by an authorized agent of the condominium corporation, shall be submitted for the
authorization of work to be undertaken within the common element of the building or property.

Permits Tel. 905-874-2401 **Book Inspections** www.brampton.ca/inspections

Zoning Services
ZoningInquiries@brampton.ca

Application for a Permit to Construct or Demolish This form is authorized under subsection 8(1.1) of the Building Code Act, 1992.

For use by Principal Authority						
Application number:		Permit r	Permit number (if different):			
Date received: Roll no			mber:			
Application submitted to: THE CORPORATION OF THE CITY OF BRAMPTON (Name of municipality, upper-tier municipality, board of health or conservation authority)						
A. Project information						
Building number, street name					Unit number	Lot/con.
Municipality	Postal code		Plan number/o	ther des	cription	
Project value est. \$			Area of work (r	n²)		
B. Purpose of application						
☐ New construction ☐ Addition to existing be		☐ Altera	ation/repair		Demolition	Conditional Permit
Proposed use of building Current use of building						
Description of proposed work						
C. Applicant Applicant is:	Owner or		Authorized			
Last name	First name		Corporation or	partners	ship	
Street address					Unit number	Lot/con.
Municipality	Postal code		Province		E-mail	
Telephone number	Fax		Cell number			
D. Owner (if different from applicant)						
Last name	First name		Corporation or	partners	hip	
Street address	I				Unit number	Lot/con.
Municipality	Postal code		Province		E-mail	1
Telephone number	Fax				Cell number	

E. Builder (optional)							
Last name	First name	Corporation or partnersh	hip (if a	pplicable)			
Street address			Unit n	umber	L	ot/con.	
Municipality	Postal code	Postal code Province E-mai					
Telephone number	Fax		Cell n	umber			
F. Tarion Warranty Corporation (Ontario	New Home Warrant	y Program)					
 i. Is proposed construction for a new hom Plan Act? If no, go to section G. 	ne as defined in the Onta	rio New Home Warranties	5		Yes		No
ii. Is registration required under the Ontar	io New Home Warranties	Plan Act?			Yes		No
iii. If yes to (ii) provide registration number	r(s):		l.				
G. Required Schedules							
i) Attach Schedule 1 for each individual who rev	views and takes responsi	oility for design activities.					
ii) Attach Schedule 2 where application is to con	struct on-site, install or re	pair a sewage system.					
H. Completeness and compliance with applicable law							
i) This application meets all the requirements of clauses 1.3.1.3 (5) (a) to (d) of Division C of the Building Code (the application is made in the correct form and by the owner or authorized agent, all applicable fields have been completed on the application and required schedules, and all required schedules are submitted).					No		
Payment has been made of all fees that are regulation made under clause 7(1)(c) of the E is made.					Yes		No
ii) This application is accompanied by the plans resolution or regulation made under clause 7			-law,		Yes		No
iii) This application is accompanied by the information and documents prescribed by the applicable by-law, resolution or regulation made under clause 7(1)(b) of the <i>Building Code Act, 1992</i> which enable the chief building official to determine whether the proposed building, construction or demolition will contravene any applicable law.					No		
iv) The proposed building, construction or demol	ition will not contravene a	any applicable law.			Yes		No
I. Declaration of applicant						<u> </u>	
1				C	lecla	e that:	
(print name)							
 The information contained in this application, attached schedules, attached plans and specifications, and other attached documentation is true to the best of my knowledge. If the owner is a corporation or partnership, I have the authority to bind the corporation or partnership. 							
Date	Signature of applicant						

Personal information contained in this form and schedules is collected under the authority of subsection 8(1.1) of the *Building Code Act, 1992*, and will be used in the administration and enforcement of the *Building Code Act, 1992*. Questions about the collection of personal information may be addressed to: a) the Chief Building Official of the municipality or upper-tier municipality to which this application is being made, or, b) the inspector having the powers and duties of a chief building official in relation to sewage systems or plumbing for an upper-tier municipality, board of health or conservation authority to whom this application is made, or, c) Director, Building and Development Branch, Ministry of Municipal Affairs and Housing 777 Bay St., 2nd Floor. Toronto, M5G 2E5 (416) 585-6666.

Schedule 1: Designer Information

Use one form for each individual who reviews and takes responsibility for design activities with respect to the project.

A. Project Information					
Building number, street name			Unit no.	Lot/con.	
Municipality	Postal code	Plan number/ other descrip	tion	- 1	
B. Individual who reviews and takes	responsibili	tv for design activities			
Name		Firm			
Street address			Unit no.	Lot/con.	
Municipality	Postal code	Province	E-mail		
Telephone number	Fax number		Cell number		
C. Design activities undertaken by individual identified in Section B. [Building Code Table 3.5.2.1. of Division C]					
☐ House		– House	Building Str		
Small Buildings		g Services	Plumbing –		
☐ Large Buildings		on, Lighting and Power	•	All Buildings	
☐ Complex Buildings ☐ Fire Protection ☐ On-site Sewage Systems					
Description of designer's work					
D. Dealeystian of Dealeyses					
D. Declaration of Designer					
1		de	eclare that (choose	one as appropriate):	
(print name	e)				
☐ I review and take responsibility C, of the Building Code. I am of Individual BCIN:	qualified, and th	e firm is registered, in the app			
Firm BCIN:					
under subsection 3.2.5.of Divi					
Basis for exemption from	registration:				
☐ The design work is exempt from	-		ents of the Building		
I certify that:					
 The information contained in this s 		-			
2. I have submitted this application with the knowledge and consent of the firm.					
Date		Signature of Designer			

NOTE:

- 1. For the purposes of this form, "individual" means the "person" referred to in Clause 3.2.4.7(1) (c).of Division C, Article 3.2.5.1. of Division C, and all other persons who are exempt from qualification under Subsections 3.2.4. and 3.2.5. of Division C.
- Schedule 1 is not required to be completed by a holder of a license, temporary license, or a certificate of practice, issued by the Ontario Association of
 Architects. Schedule 1 is also not required to be completed by a holder of a license to practise, a limited license to practise, or a certificate of
 authorization, issued by the Association of Professional Engineers of Ontario.

CITY OF BRAMPTON - BUILDING DIVISION

SECTION Gi. DOCUMENTS ESTABLISHING COMPLIANCE WITH APPLICABLE LAW (OBC Div. A - 1.4.1.3.)

Permit Application No.	Project Location		
	#	street	unit/suite

Explanation:

Applicable Law - Applicable law is other regulations for which approval must be obtained before a building permit can issue. A complete list of Acts and Regulations that are "Applicable Law" is set out in Article 1.4.1.3 of Division A of the Ontario Building Code.

Instructions:

The most common Acts and Regulations are listed below with the documentation that must be provided before a building permit can issue. Check those that apply to your permit application and complete the declaration. The customer service plans examiner will assist you with any questions you may have about the regulations listed. The documents noted <u>must</u> be provided before a building permit can issue.

Details and Contact Information

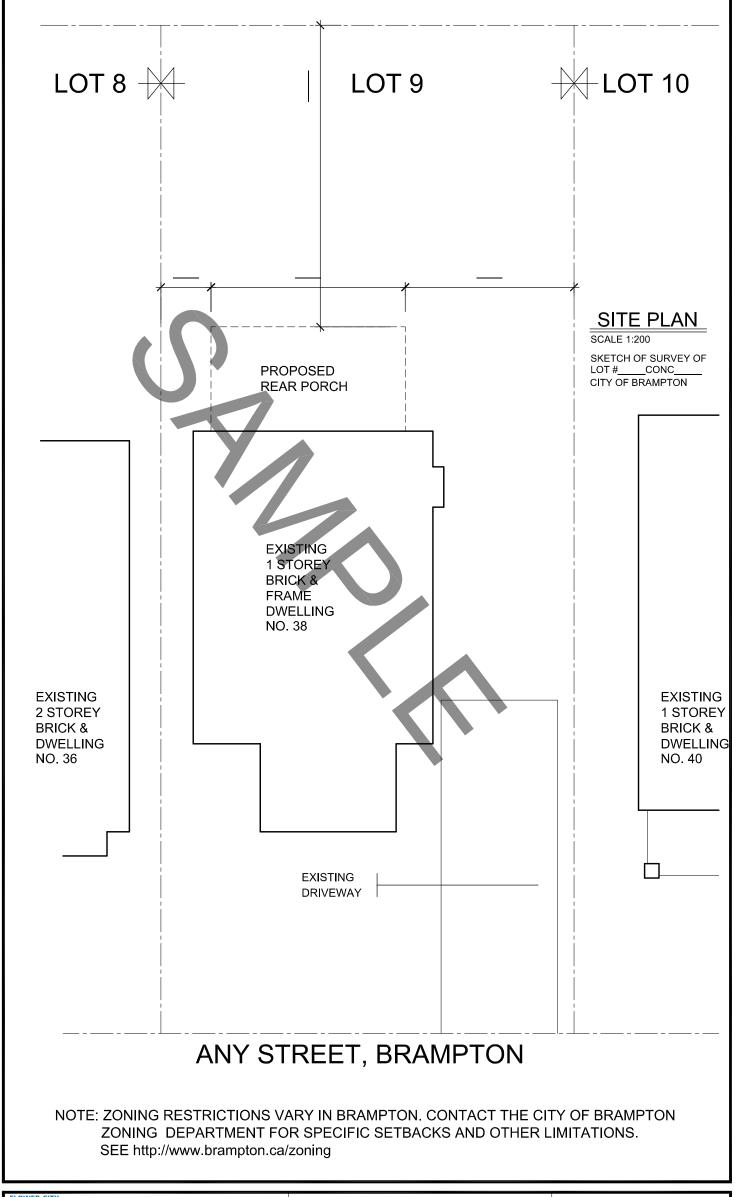
A list of agencies and contact information is available at the Building Division or on the City of Brampton website

APPLICABLE LAWS (Note: This list provides only the most common approvals)

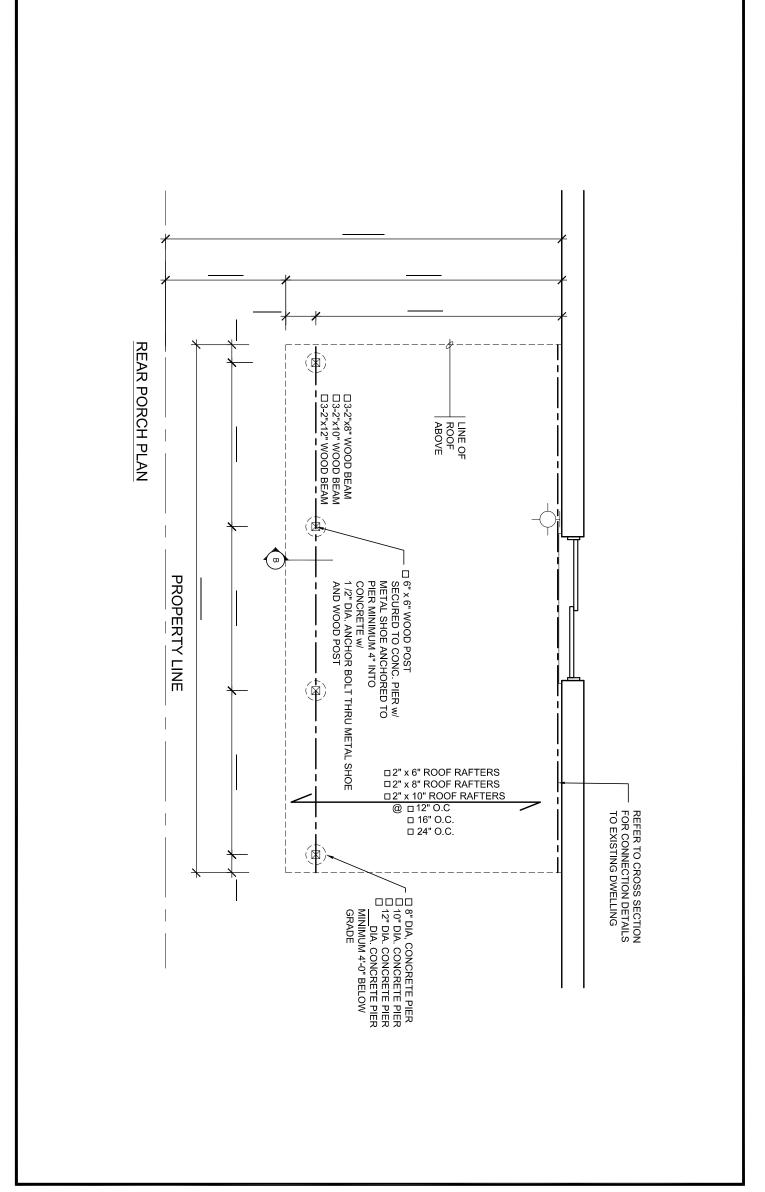
ACT	Description	REQUIRED DOCUMENTS (Provide copy)	Required Yes/No	Received
Planning Act s.41	(Site Plan Control)	Site plan approved drawings		
Planning Act s.34	(Zoning By-law)	Final & binding amendment		
Planning Act Pt. V1	(Division of Land)	Registered Plan or Deed		
Planning Act s.45	(Minor Variance)	Final Decision from City Clerk		
Planning Act s.33	(Demolition of Residential Property)	Council Approval		
Ontario Heritage Act ss.27 (3), 30(2), 33	3, ss.34.40.1 & 40.2	Heritage Permit		
Ontario Heritage Act s.34.5 and s. 34.7.	(2)	Ministry of Culture approval		
Development Charges Act s.28 and s.53, Education Act s.257.83 & 257.93	(Financial Contribution)	Confirmation of payment from City of Brampton Finance Department		
Planning Act s.42(6)	(Cash in Lieu of Parkland)	Confirmation of payment from City of Brampton Finance Department		
Conservation Authorities Act	(Flood plain or fill regulated area)	Construction and Fill Permit		
Day Nurseries Act, Reg. 262 s.5	(Daycare centre with more than 5 children)	Approval from Ministry of Children and Youth Services		
Education Act s.194	(Demolition of all or part of a school)	Approval from Ministry of Education		
Environmental Protection Act s.168.3.1 & 168.6(1) change of use of land	(Industrial or commercial to agricultural, residential or park)	File Record of Site Condition (RSC) and/or provide Certification of Property use (CPU)		
Public Transportation Act s.34 and s. 38 10	(Construction within 45m of the road or within 395m of an intersection of Hwys, 410 or 407)	Building and Land Use Permit issued by MTO		
Other:				

APPLICANT'S DECLARATION		
I,(print name) knowledge, all of the "applicable law"	_ ,	ignated on the above noted chart are, to the best of my t must comply before a permit is issued.
	Date	Signature

FOR OFFICE USE ONLY





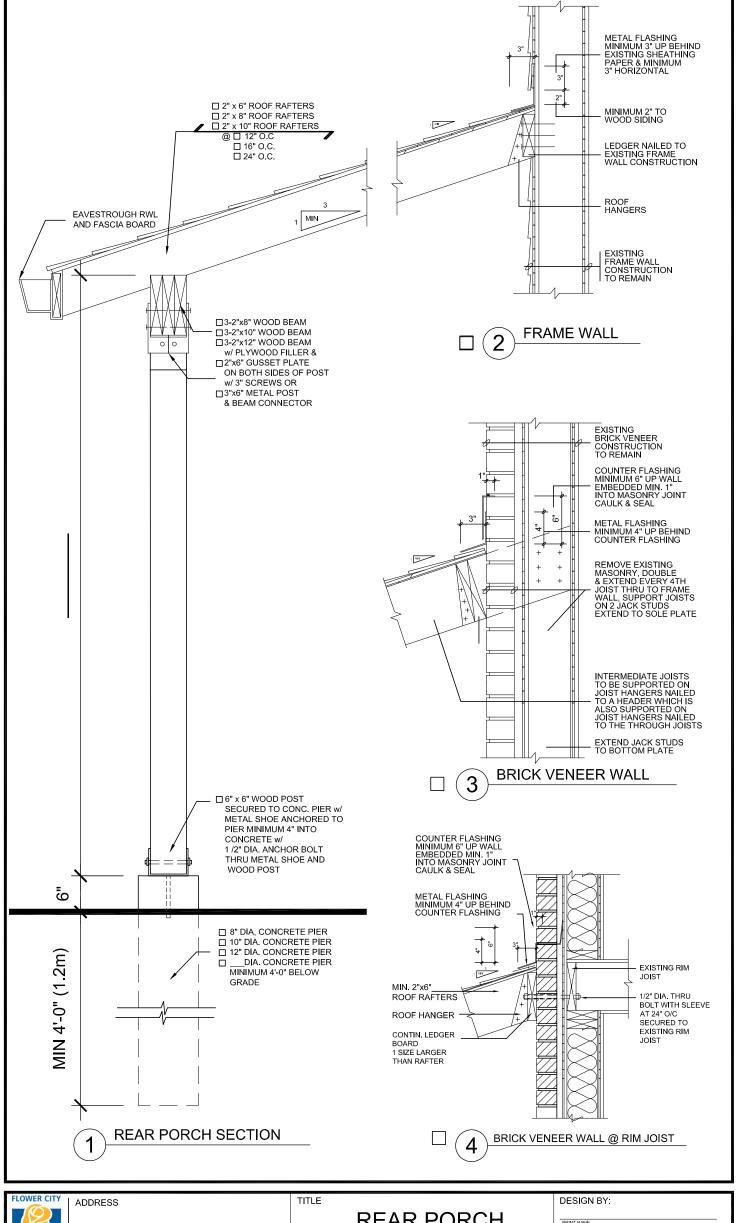




TITLE

REAR PORCH LAYOUT

DESIGN BY:	
PRINT NAME	
SIGNATURE	
SCALE:	



FLOWER CITY	ADDRESS	TITLE	DESIGN BY:
		REAR PORCH	PRINT NAME
100	BRAMPTON, ONTARIO	SECTION	SIGNATURE
BRAMPTON.CA	,		SCALE:

ROOF RAFTERS

(WHERE NO CEILING IS INSTALLED)

MAXIMUM CLEAR SPAN (FEET)						
	ROOF S	NOW LOAD 1.0)kPa	ROOF SNOW LOAD 1.5kPa		
RAFTER SIZE	RAFTER S	RAFTER SPACING (INCHES) O.C.			R SPACING (II	NCHES) O.C.
3.22	12"	16"	24"	12"	16"	24"
2" x 4"	10'-2"	9'-3"	2'-1"	8'-11"	8'-1"	7'-1"
2" x 6"	16'-1"	14'-7"	12'-9"	14'-0"	12'-9"	11'-2"
2" x 8"	21'-2"	19'-2"	16'-9"	18'-5"	16'-9"	14'-5"
2" x 10"	27'-0"	24'-6"	20'-11"	23'-6"	21'-4"	17'-8"

ROOF JOISTS

(WHERE CEILING IS INSTALLED)

MAXIMUM CLEAR SPAN (M)						
	ROOF S	NOW LOAD 1.0)kPa	ROOF SNOW LOAD 1.5kPa		
JOIST SIZE	JOIST S	JOIST SPACING (mm) O.C.			SPACING (INC	HES) O.C.
OIZE	12"	16"	24"	12"	16"	24"
2" x 4"	8'-1"	7'-4"	6'-5"	7'-1"	6'-5"	5'-7"
2" x 6"	12'-9"	11'-7"	10'-1"	11'-2"	10'-1"	8'-10"
2" x 8"	16'-9"	15'-3"	13'-3"	14'-8"	13'-3"	11'-7"
2" x 10"	21'-4"	19'-5"	17'-0"	18'-8"	17'-0"	14'-10"

ROOFING

ROOF FRAMING (INCHES) O.C.	ROOF SHEATHING	
RAFTERS @ 12"	5/16" (7.5mm) PLYWOOD W/ H-CLIPS OR	
RAFTERS @ 16"	11/16" (17mm) LUMBER	
RAFTERS @ 24"	3/8" (9.5mm) PLYWOOD W/ 'H'-CLIPS OR 3/4" (19mm) LUMBER	

BEAMS

MAXIMUM CLEAR SPAN (M)		MINIMUM BEAM SIZE		
ROOF SNOW				
1.0kPa	1.5kPa			
7'-8"	6'-8"	3 - 2"x8"		
9'-5"	8'-1"	3 - 2"x10"		
10'-11"	9'-5"	3 - 2"x12"		

PIERS

PIER SIZE IN INCHES (mm)	SUPPORTED ROOF AREA (SQUARE FEET)					
	ROOF SNOW LOAD 1.0kPa			ROOF SNOW LOAD 1.5kPa		
	ALLOWABLE BEARING CAPACITY OF SOIL		ALLOWABLE BEARING CAPACITY OF SOIL			
	75kPa	120kPa	190kPa	75kPa	120kPa	190kPa
8" (200) DIA.	21	35	60	15	25	39
10" (250) DIA.	33	55	87	23	39	62
12" (300) DIA.	47	79	126	34	56	90
14" (350) DIA.	64	107	171	46	76	122
16" (400) DIA.	82	140	223	59	100	159

POSTS

POST	MAX. n) HEIGHT	SUPPORTED ROOF AREA (SQUARE FEET) ROOF SNOW LOAD (kPa)					
SIZE (mm)							
(SEE NOTE 5)	(M)	1.0	1.5	2.0	2.5	3.0	
4113 (411	3'-3"	185	139	112	93	80	
4"X4"	4'-11"	101	76	61	51	44	
	6'-7"	53	40	32	27	23	
	6'-7"	233	176	141	118	101	
6"x6"	8'-2"	159	120	96	80	69	
	9'-10"	108	82	65	55	47	
	11'-6"	75	57	45	38	32	

GENERAL NOTES

- 1. ALL LUMBER TO BE NO. 1&2 SPF OR BETTER
- 2. ALL PLYWOOD SHALL BE STAMPED EXTERIOR GRADE
- 3. WHERE SUPPORTED ROOF AREAS EXCEED THOSE LISTED IN THIS TABLE, THE POSTS SHALL BE BRACED AS SHOWN IN D01c.
- 4. WOOD POSTS TO BE MINIMUM 89mmx89mm
- 5. BEARING CAPACITY OF SOIL SHALL BE CONFIRMED PRIOR TO CONSTRUCTION.

FLOWER CITY	ADDRESS
	BRAMPTON, ONTARIO
BRAMPTON.CA	

REAR PORCH NOTES

DESIGN BY:	
PRINT NAME	
SIGNATURE	_
SCALE:	